

Background Briefing

ENVIRONMENTAL QUALITY

Austin Scott, Fiscal Analyst
December 2014

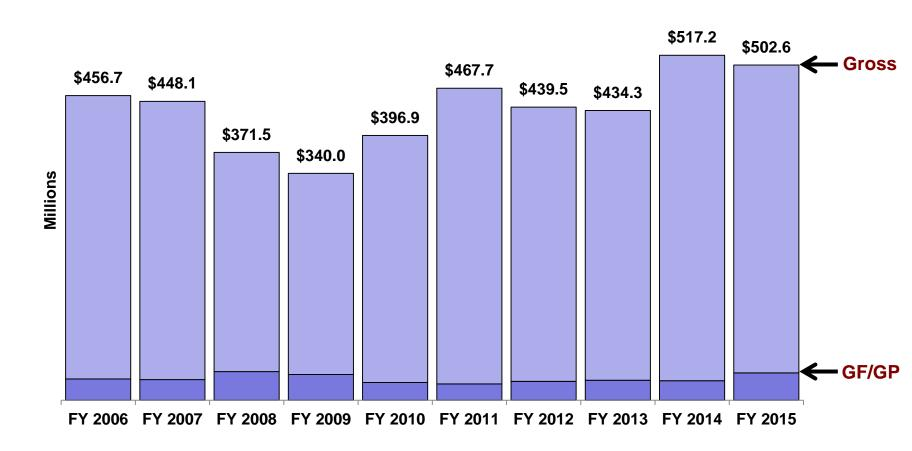
DEQ Program Areas

Major DEQ programs do the following:

- Administer cleanup and reuse of contaminated properties
- Protect water quality of surface waters and local water supplies
- Administer environmental protection programs and regulate disposal of hazardous and non-hazardous wastes and products
- Monitor and regulate air pollution emissions through air quality permits

DEQ: Gross Appropriations

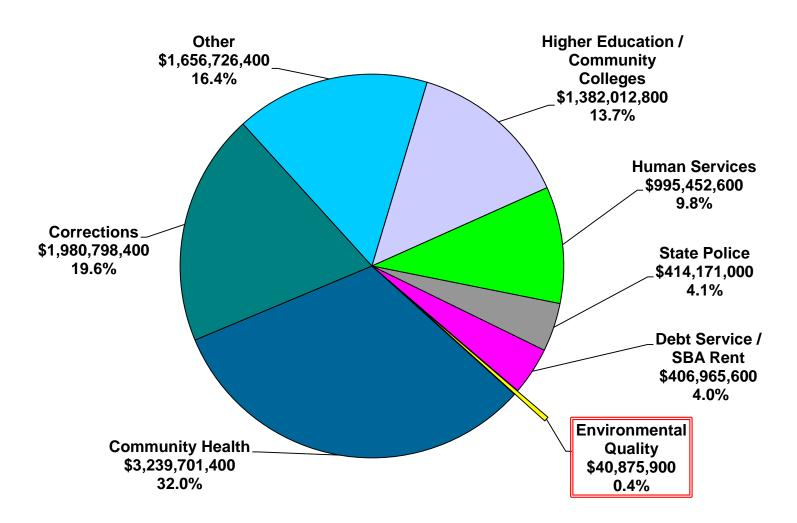
FY 2011 includes \$70.0 million in new SWQIF funding. FY 2014 and FY 2015 includes \$100.0 million in additional SWQIF funding (\$97.0 million for grants/loans and \$3.0 million for wetland mitigation banks).



DEQ Share of State GF/GP

DEQ makes up 0.4% of the total state GF/GP budget

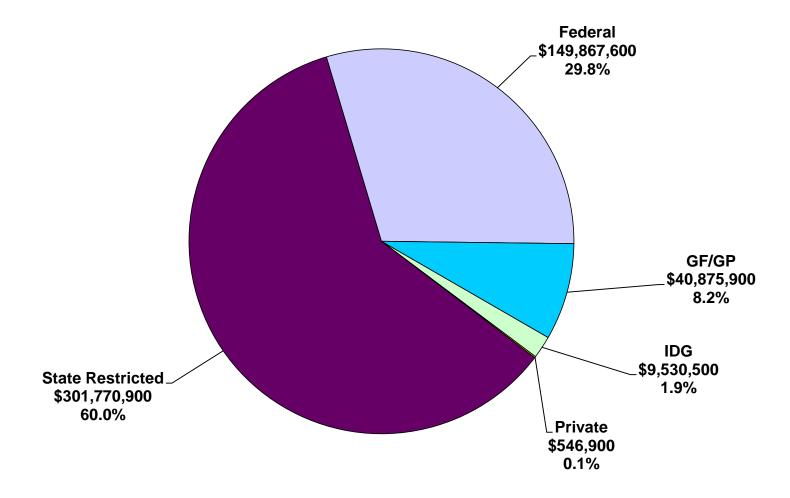
FY 2014-15 GF/GP Total = \$10,116,704,100



SOURCES OF FUNDING

DEQ Budget

State restricted funds and federal revenue represent 90% of funding in the DEQ budget.



DEQ APPROPRIATIONS

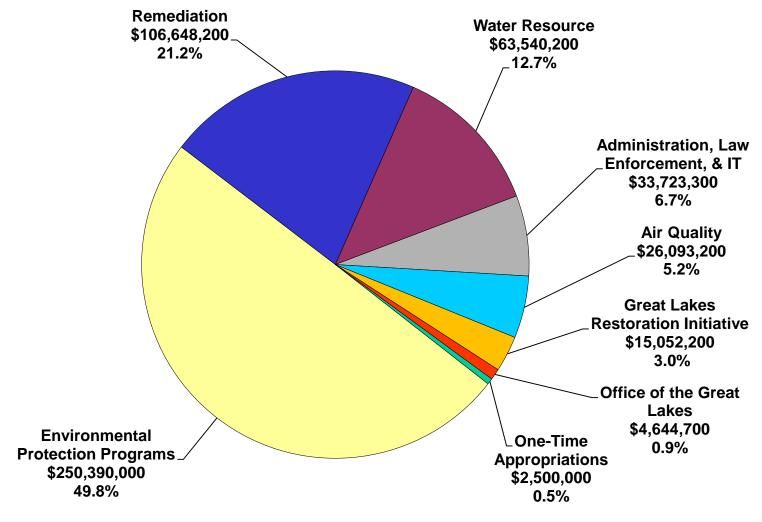
DEQ Appropriations

The DEQ budget is allocated into the following major spending areas:

- Administration/Law Enforcement/Information Technology
- Office of the Great Lakes
- Water Resource
- Air Quality
- Remediation (Environmental Cleanups)
- Environmental Protection Programs
- Great Lakes Restoration Initiative

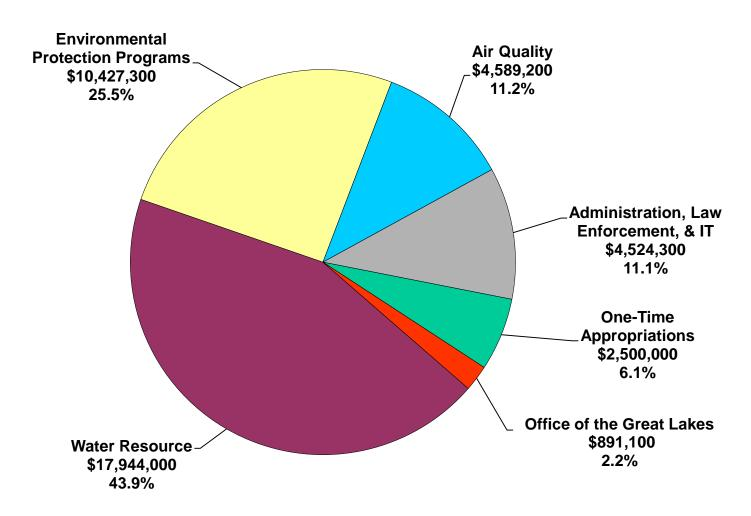
DEQ Appropriations

FY 2014-15 Gross = \$502,591,800



DEQ GF/GP Appropriations by Category

FY 2014-15 GF/GP = \$40,875,900



MAJOR BUDGET ISSUES

DEQ Major Programs

The DEQ budget supports the following major programs:

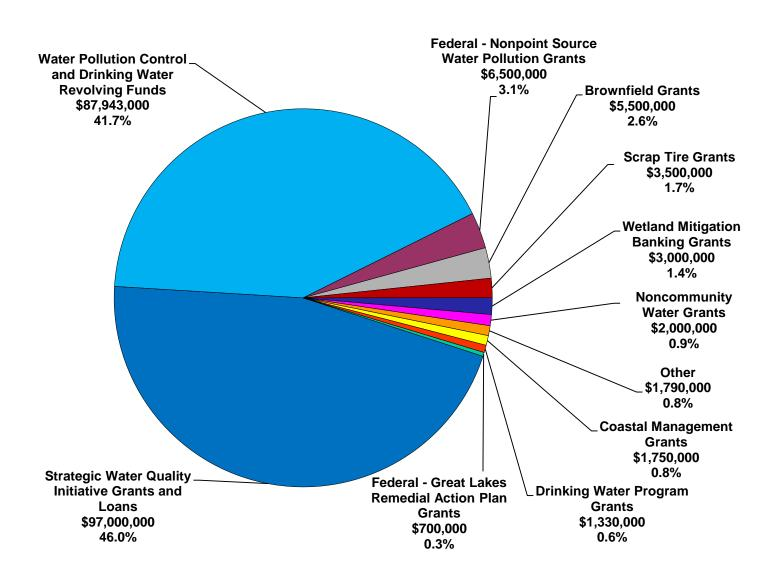
- Office of the Great Lakes lead state agency for the policies and programs to protect and guide the management of the Great Lakes.
- Surface Water protects the water quality of the state's surface waters, issues permits for the discharge of industrial and municipal waste waters, inspects wastewater treatment facilities, and monitors large scale water withdrawals.
- Air Quality protects the state's air quality through monitoring air pollution emissions, inspecting emission sources, and issuing air quality permits.
- Environmental Protection Programs regulates the disposal of hazardous and non-hazardous solid and liquid wastes, scrap tires, radioactive materials, and the land application of processed solid waste; provides grants and loans to local governments to improve sewage collection and treatment systems.
- Environmental Cleanups promotes the cleanup and reuse of contaminated properties through response activities at contamination sites and funds the cleanup of leaking underground storage tanks.

DEQ Grants and Loan Programs

- The DEQ awards grants, administers loan programs and distributes payments to local units of government and nonprofit organizations.
- 41.8% of total department funding is distributed to communities and nonprofit organizations through these programs (\$209.8 million).
- There are 13 specific grant and/or loan programs. Of the \$209.8 million grant/loan program funding:
 - 46.2% is for the Strategic Water Quality Initiative grants and loans (\$97 million).
 - 41.9% of the funding is for the Water Pollution Control and Drinking Water Revolving Fund grants and loans which fund water pollution and drinking water capital projects (\$87.9 Million).
- The remaining grants fund pollution prevention programs, Great Lakes research, radon detection programs, septage waste transportation programs, and scrap tire removal.

DEQ Grant Programs

FY 2014-15 Gross = \$211,013,000



DEQ Revenue

- For FY 2014-15, the DEQ budget totals \$502.6 million. Of that amount, only 8.1% is GF/GP funding (\$40.9 million).
- From FY 1999-2000 to FY 2014-15, GF/GP funding has decreased by 57.5%: from \$96.3 million to \$40.9 million.
- 60% of funding is from state restricted revenue, mainly license and permit fees and state bond proceeds.
- The largest restricted fund appropriation is from the Strategic Water Quality Initiatives Fund (SWQIF) – \$116.2 million. The SWQIF receives revenue generated from the sale of bond issues under the Great Lakes Water Quality Bond.
- The second largest restricted fund appropriation is from the Refined Petroleum Fund (RFP) \$53.6 million. The RPF receives a fee of 7/8th of one cent for each gallon of refined petroleum sold in the state.

New Programs FY 2014-15

- Water Quality and Usage Initiative
 - \$3,977,200
 - GF/GP
 - Water use assessment tool
 - Permit process improvements
 - Real-time beach monitoring
- Statewide Recycling Initiative
 - \$1,000,000
 - GF/GP
 - Education and outreach
 - Technical assistance to counties
 - Developing a measurement system
- Electronic Document Management
 - \$2,500,000
 - GF/GP
 - One-time basis only appropriation
 - Improve record keeping efficiency
 - Improved customer service

Fee Sunsets FY 2015-16

The DEQ fees listed below are scheduled to sunset in calendar year 2015.

Fee Title	Fee Amount	Sunset	Annual Rev.
Sewer Expedited Permit	\$1,000 to \$4,000 depending on the activity	9/30/15	\$ 31,800
Air Emissions Fees	\$250 to \$356,000 based on air emission levels	10/1/15	\$ 9,600,000
Solid Waste Surcharge	12 cents per cubic yard; captive facilities \$500 - \$3,000 annually	10/1/15	\$ 5,300,000
Electronic Device Manufacturer's Registration	\$3,000 per year until the fund reaches \$600,000 at which time no fee is charged	10/1/15	\$ 230,000
Electronic Device Recycler Registration	\$2,000 per year	10/1/15	\$ 50,000
Groundwater Discharge Permit	\$200 - \$3,650 permit fee	10/1/15	\$ 1,190,000
Surface Water Discharge Permit	\$75 - \$213,000 permit fee	10/1/15	\$ 2,816,800
Stormwater Discharge Fee	\$260 - \$7,000 based on population	10/1/15	\$ 1,625,100
Ordinary High Water Mark Establishment	\$500 service fee		
Floodplain Application Fee	\$100 - \$500 application fee plus \$1,500 hydraulic review fee	10/1/15	\$ 2,100,000
Submerged Lands Application Fees	\$50 - \$2,000 permit fee		
Great Lakes Shoreline Permits	\$50 - \$500 permit fee		
Pre-application Meeting	\$100 - \$1,000 fee		
Inland Lakes and Streams Application Fee	\$50 - \$2,000 permit fee		
Tire Disposal Surcharge	\$1.50 per certificate of title (collected by Secretary of State)	12/31/15	\$ 4,200,000
Data source: Department of Environmental Quality		FY 2016 Sunsets	\$ 27,143,700

For more information about the Environmental Quality budget, contact:

Austin Scott
AScott@house.mi.gov
(517) 373-8080