

# **Background Briefing**

# **ENVIRONMENTAL QUALITY**

Austin Scott, Fiscal Analyst
December 2015

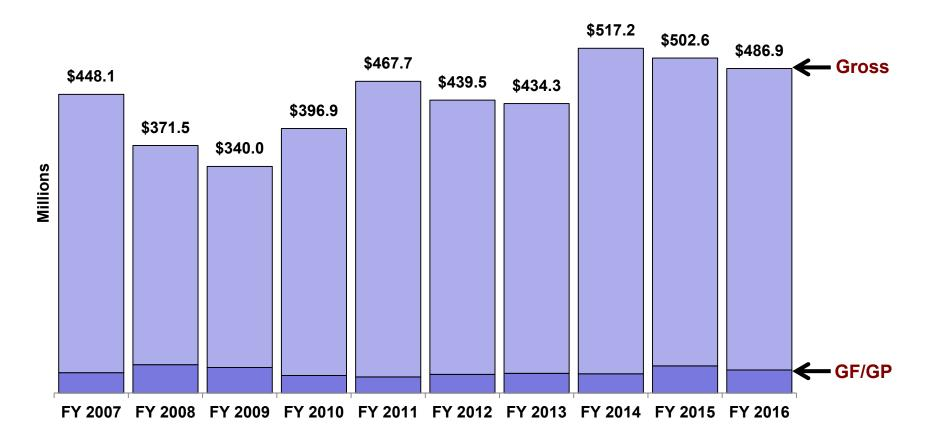
# **DEQ Program Areas**

#### Major DEQ programs do the following:

- Administer cleanup and reuse of contaminated properties
- Protect water quality of surface waters and local water supplies
- Administer environmental protection programs and regulate disposal of hazardous and non-hazardous wastes and products
- Monitor and regulate air pollution emissions through air quality permits

# **DEQ: Gross Appropriations**

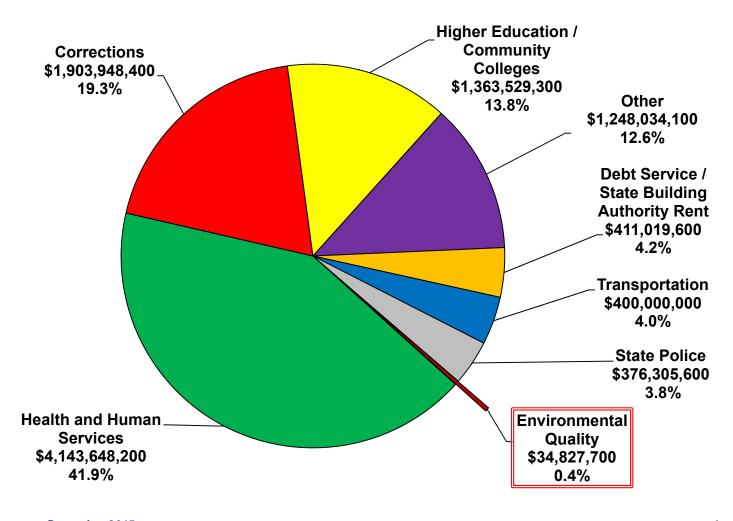
FY 2011 includes \$70.0 million in new Strategic Water Quality Initiatives funding (SWQIF). FY 2014 includes \$100.0 million in additional SWQIF funding (\$97.0 million for grants/loans and \$3.0 million for wetland mitigation banks). FY 2016 includes reductions in restricted and federal funding (\$9.6 million) as well as a reduction in GF/GP (\$6.0 million).



### **DEQ Share of State GF/GP**

DEQ makes up 0.4% of the total state GF/GP budget

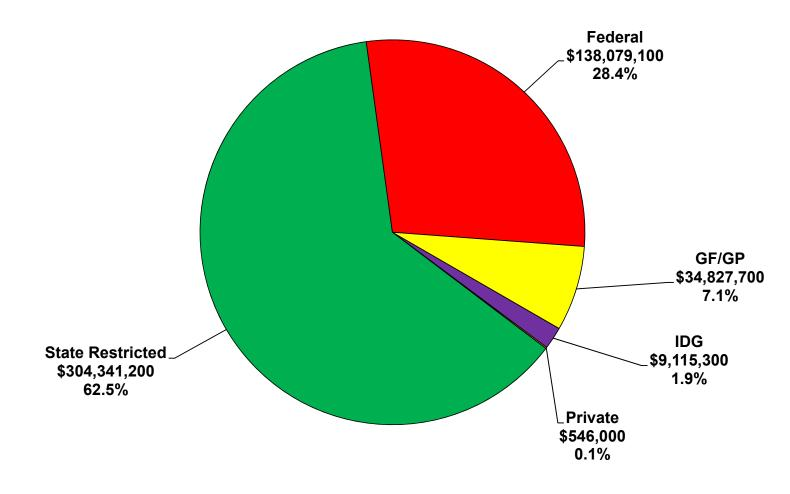
FY 2015-16 GF/GP Total = \$9,881,312,900



# **SOURCES OF FUNDING**

# **DEQ Budget**

State restricted funds and federal revenue represent 91% of funding in the DEQ budget.



# **APPROPRIATION AREAS**

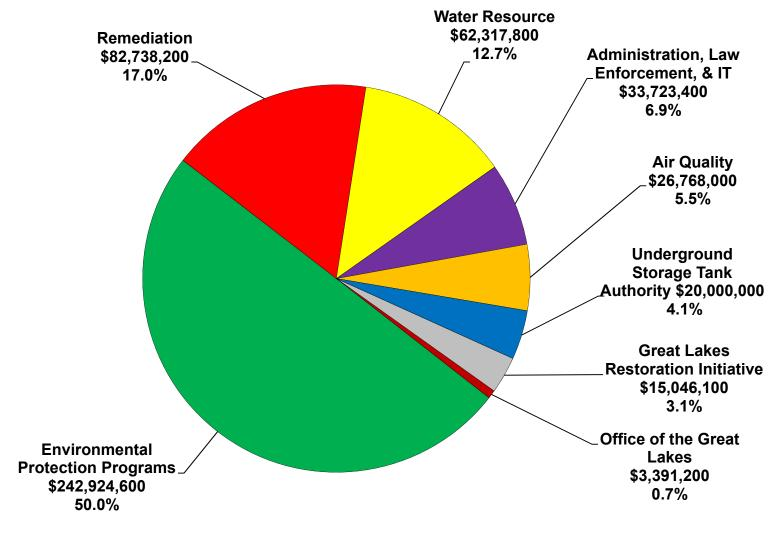
### **DEQ Appropriations**

The DEQ budget is allocated into the following major spending areas:

- Administration/Law Enforcement/Information Technology
- Office of the Great Lakes
- Water Resource
- Air Quality
- Remediation (Environmental Cleanups)
- Environmental Protection Programs
- Great Lakes Restoration Initiative

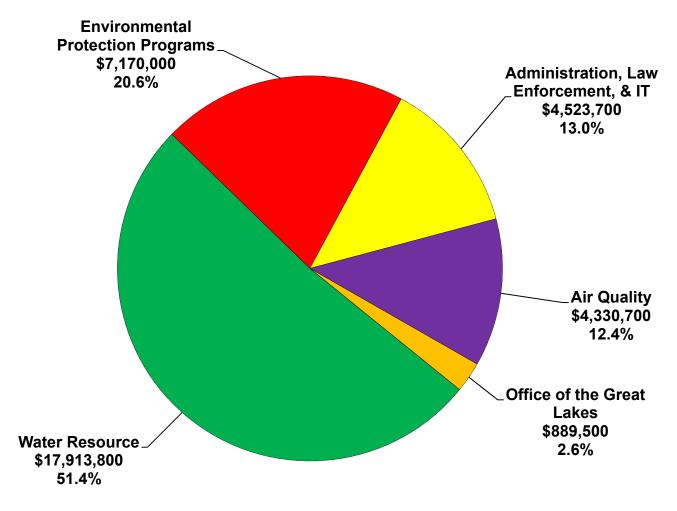
# **DEQ Appropriations**

FY 2015-16 Gross = \$486,909,300



# DEQ GF/GP Appropriations by Category

FY 2015-16 GF/GP = \$34,827,700



# **MAJOR BUDGET ISSUES**

### **DEQ Major Programs**

The DEQ budget supports the following major programs:

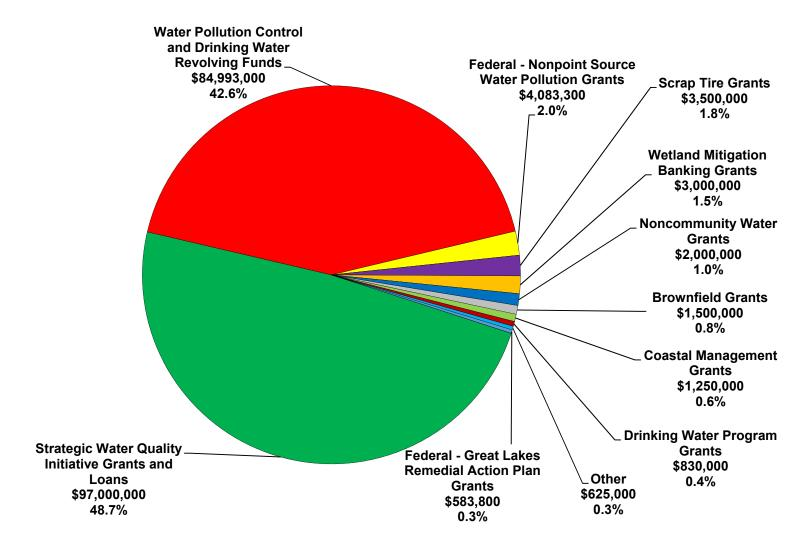
- Office of the Great Lakes lead state agency for the policies and programs to protect and guide the management of the Great Lakes.
- Surface Water protects the water quality of the state's surface waters, issues permits for the discharge of industrial and municipal waste waters, inspects wastewater treatment facilities, and monitors large scale water withdrawals.
- **Air Quality** protects the state's air quality through monitoring air pollution emissions, inspecting emission sources, and issuing air quality permits.
- Environmental Protection Programs regulates the disposal of hazardous and non-hazardous solid and liquid wastes, scrap tires, radioactive materials, and the land application of processed solid waste; provides grants and loans to local governments to improve sewage collection and treatment systems.
- Environmental Cleanups promotes the cleanup and reuse of contaminated properties through response activities at contamination sites and funds the cleanup of leaking underground storage tanks.

# **DEQ Grants and Loan Programs**

- The DEQ awards grants, administers loan programs and distributes payments to local units of government and nonprofit organizations.
- 40.9% of total department funding is distributed to communities and nonprofit organizations through these programs (\$199.4 million).
- There are 13 specific grant and/or loan programs. Of the \$199.4 million grant/loan program funding:
  - 48.7% is for the Strategic Water Quality Initiative grants and loans (\$97 million).
  - 42.6% of the funding is for the Water Pollution Control and Drinking Water Revolving Fund grants and loans which fund water pollution and drinking water capital projects (\$85.0 Million).
- The remaining grants fund pollution prevention programs, Great Lakes research, radon detection programs, septage waste transportation programs, and scrap tire removal.

# **DEQ Grant Programs**

**FY 2015-16 Gross = \$199,365,100** 



### **DEQ** Revenue

- For FY 2015-16, the DEQ budget totals \$486.9 million. Of that amount, only 7.2% is GF/GP funding (\$34.8 million).
- From FY 1999-2000 to FY 2015-16, GF/GP funding has decreased by 63.9%: from \$96.3 million to \$34.8 million.
- 62.5% of funding is from state restricted revenue, mainly license and permit fees and state bond proceeds.
- The largest restricted fund appropriation is from the Strategic Water Quality Initiatives Fund (SWQIF) – \$116.2 million. The SWQIF receives revenue generated from the sale of bond issues under the Great Lakes Water Quality Bond.
- The second largest restricted fund appropriation is from the Refined Petroleum Fund (RFP) \$40.7 million. The RPF receives a fee of 7/8<sup>th</sup> of one cent for each gallon of refined petroleum sold in the state.

#### New for FY 2015-16

#### Fee Sunset Extensions

- 14 fees scheduled to sunset in 2015 were extended by four years to October 1, 2019
- Fees generate \$26.0 million in annual revenue

#### Fee increase

- Air emissions fee increased from \$47.95/ton to \$51.15/ton
- Fee currently generates \$9.6 million in annual revenue
- Revised rate expected to generate \$1.2 million in new revenue

#### Underground Storage Tank Authority

- Authority created to administer new Underground Storage Tank Cleanup Program
- Supported by \$20.0 million from Underground Storage Tank Cleanup Fund
- Program established in March 2015 and ongoing for FY 2015-16

# For more information about the Environmental Quality budget, contact:

Austin Scott
AScott@house.mi.gov
(517) 373-8080