

Background Briefing

ENVIRONMENTAL QUALITY

Viola Bay Wild, Senior Fiscal Analyst
December 2012

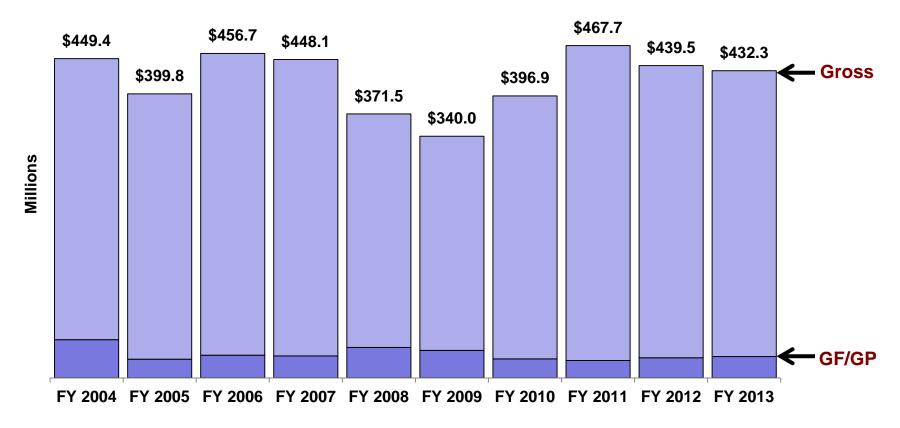
The fiscal information in this background briefing is based on data through December 31, 2012.

DEQ Program Areas

Major DEQ programs do the following:

- Administer cleanup and reuse of contaminated properties
- Protect water quality of surface waters and local water supplies
- Administer environmental protection programs and regulate disposal of hazardous and non-hazardous wastes and products
- Monitor air pollution emissions and regulate through air quality permits

DEQ: Gross Appropriations

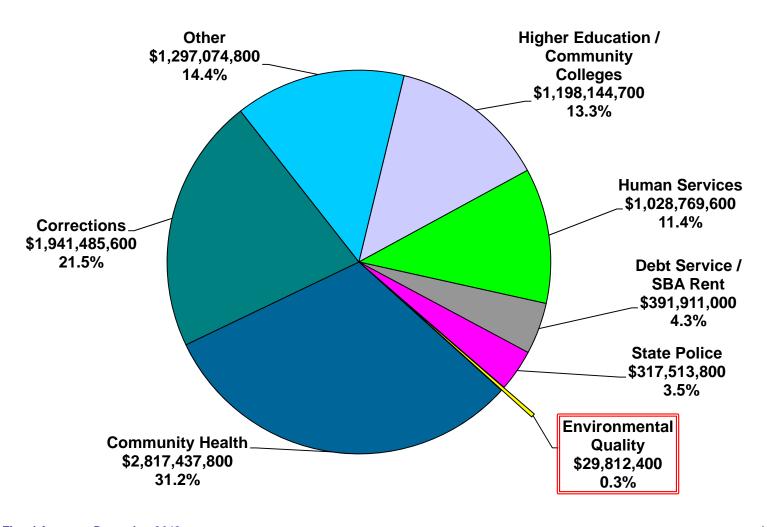


Notes: (1) FY 2009 amount does not include \$248.6 million in one-time American Reinvestment and Recovery Act (ARRA) funding. (2) FY 2010 and FY 2011 both include \$50.0 million new federal funding for the Great Lakes Restoration Initiative; FY 2012 and FY 2013 include \$25.0 million. (3) FY 2011 includes \$70.0 million new SWQIF funding. (4) FY 2012 includes \$6.0 million GF/GP one-time boilerplate appropriation. (5) FY 2013 includes \$300,000 CMI boilerplate appropriation.

DEQ Share of State GF/GP

DEQ makes up 0.3% of the total state GF/GP budget

FY 2012-13 GF/GP Total = \$9,022,149,700

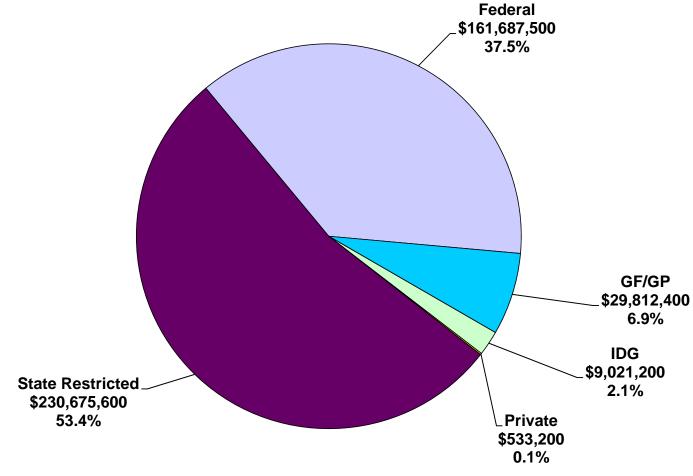


SOURCES OF FUNDING

DEQ Budget

State restricted funds and federal revenue represent 91% of funding in the DEQ budget.

FY 2012-13 Gross = \$431,729,900*



^{*}Gross Appropriation includes \$300,000 CMI restricted funding appropriation by boilerplate.

STATE SPENDING

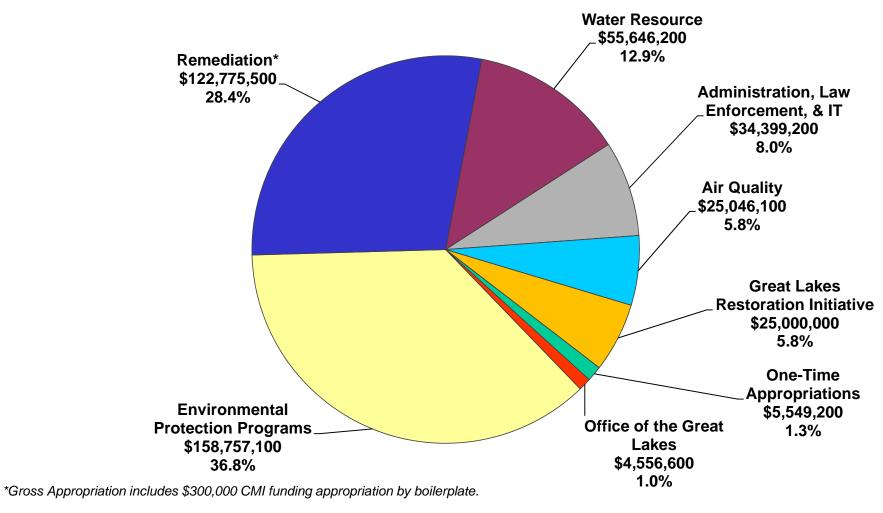
DEQ Appropriations

The DEQ budget is allocated into the following major spending areas:

- Administration/ Law Enforcement/ IT
- Office of the Great Lakes
- Water Resource
- Air Quality
- Remediation (Environmental Cleanups)
- Environmental Protection Programs
- Great Lakes Restoration Initiative

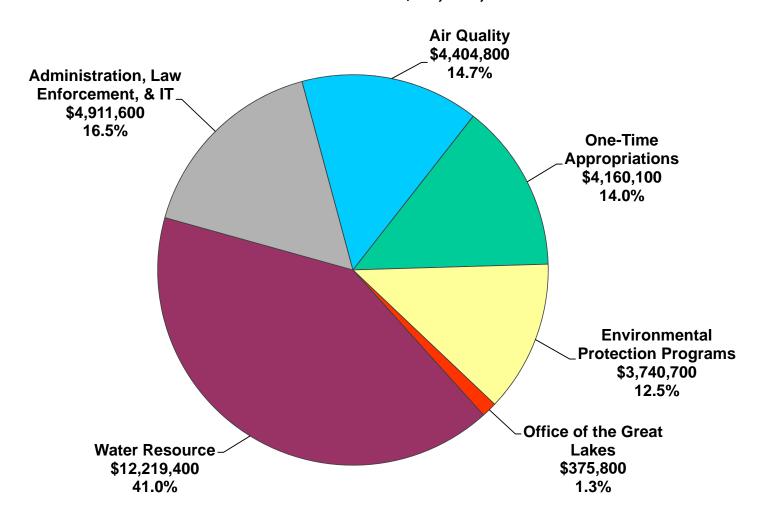
DEQ Appropriations

FY 2012-13 Gross = \$431,729,900*



DEQ GF/GP Appropriations by Category

FY 2012-13 GF/GP = \$29,812,400



MAJOR BUDGET ISSUES

DEQ Major Programs

The DEQ budget supports the following major programs:

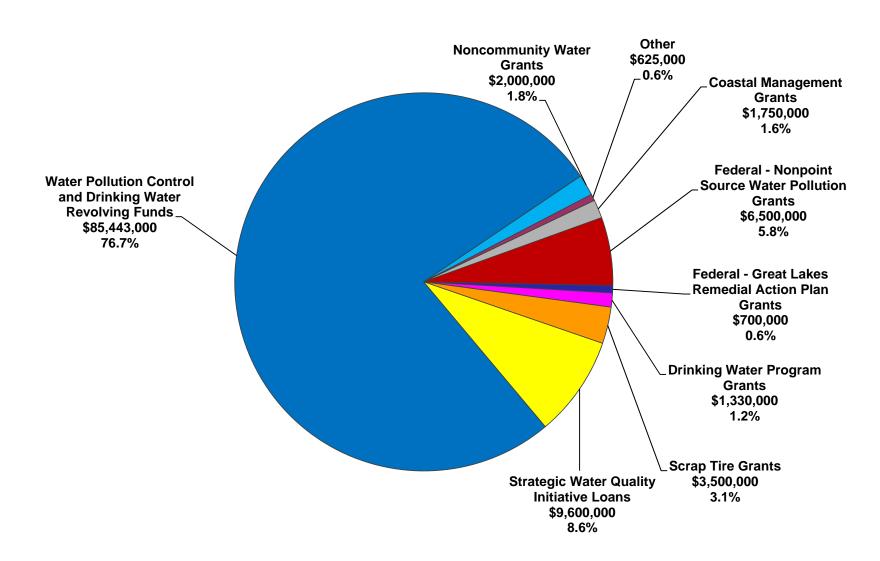
- Office of the Great Lakes lead state agency for the policies and programs to protect and guide the management of the Great Lakes.
- Surface Water protects the water quality of the state's surface waters, issues permits for the discharge of industrial and municipal waste waters, inspects wastewater treatment facilities, and monitors large scale water withdrawals.
- Air Quality protects the state's air quality through monitoring air pollution emissions, inspecting emission sources, and issuing air quality permits.
- Environmental Protection Programs regulates the disposal of hazardous and non-hazardous solid and liquid wastes, scrap tires, radioactive materials, and the land application of processed solid waste.
- Environmental Cleanups promotes the cleanup and reuse of contaminated properties through response activities at contamination sites and funds the cleanup of leaking underground storage tanks.

DEQ Grants and Loan Programs

- The DEQ awards grants, administers loan programs and distributes payments to local units of government and nonprofit organizations.
- In FY 2013, these grant and loan programs have been moved in the appropriation bill to the specific DEQ division which administers that program area.
- 25.8% of total department funding is distributed to communities and nonprofit organizations through these programs (\$111.4 million).
- There are 14 environmental grant/loan programs. 77% of the funding is for the Water Pollution Control and Drinking Water Revolving Fund which fund water pollution and drinking water capital project loans.
- Environmental grants also fund pollution prevention programs, Great Lakes research, radon detection programs, septage waste transportation programs, and scrap tire removal.

DEQ Grant Programs

FY 2012-13 Gross = \$111,448,000



DEQ Revenue

- For FY 2012-13, the DEQ budget totals \$431.7 million. Of that amount, only 6.9% is GF/GP funding (\$29.8 million).
- From FY 1999-2000 to FY 2012-13, GF/GP funding has decreased by 69.1%: from \$96.3 million to \$29.8 million.
- 53.4% of funding is from state restricted revenue (mainly license and permit fees).
- The largest restricted fund appropriation is from the Refined Petroleum Fund (RFP) – \$49.0 million. The RPF receives a fee of 7/8th of one cent for each gallon of refined petroleum sold in the state.

For more information about the Environmental Quality budget, contact:

Viola Bay Wild vwild@house.mi.gov (517) 373-8080