

Background Briefing

TRANSPORTATION

William E. Hamilton, Senior Fiscal Analyst

December 2012

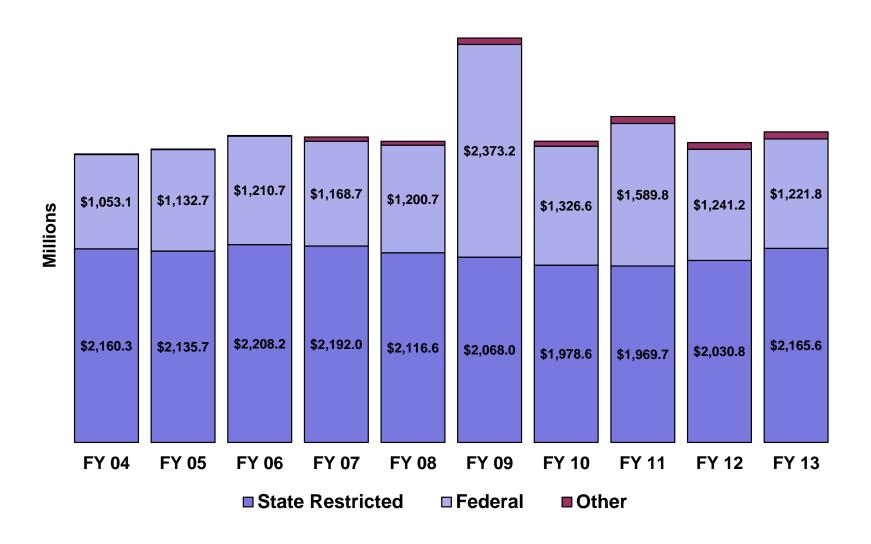
The fiscal information in this background briefing is based on data through December 31, 2012.

Budget Description

The state transportation budget supports:

- State and local highway programs
- Public transportation programs
- Aeronautics programs
- Administration of the Michigan Department of Transportation (MDOT)

Transportation Gross Appropriations

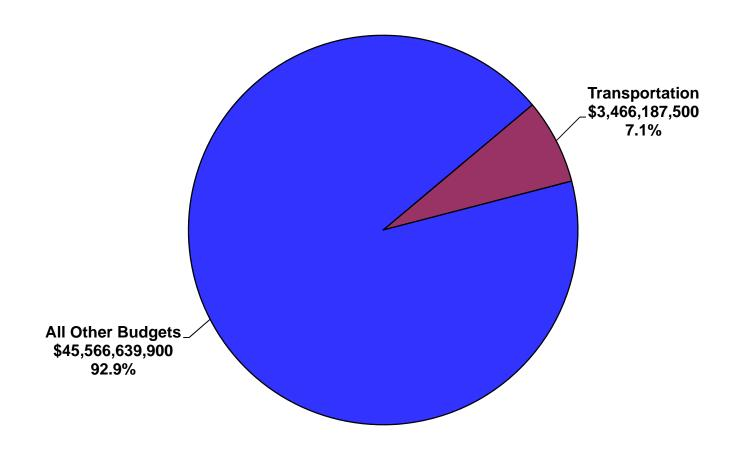


Transportation Share of State Budget

- FY 2012-13 budget appropriates \$3.5 billion for state transportation programs
- This represents approximately 7% of the \$49.0 billion total state budget
- The budget includes \$23.0 million state General Fund (GF/GP) revenue, identified in the budget as "one-time basis"

Transportation Share of State Budget

FY 2012-13 Total = \$49,032,827,400

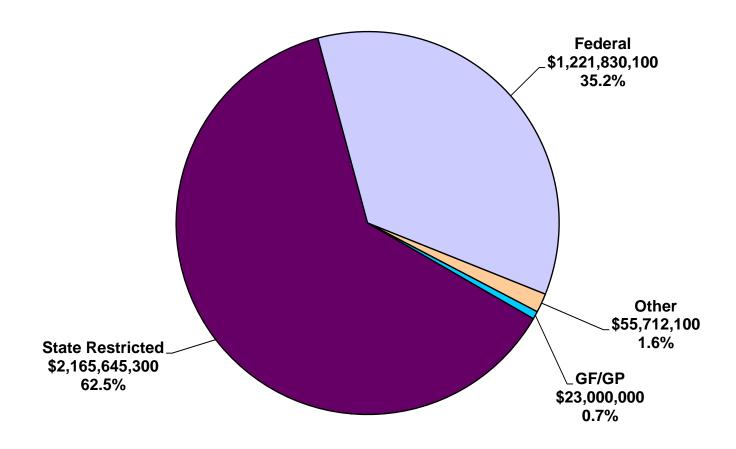


SOURCES OF FUNDING

Transportation Appropriated Revenue

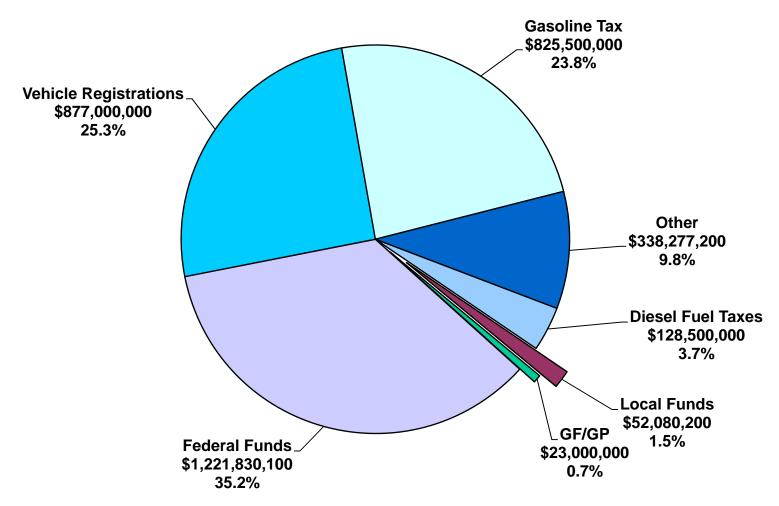
"Other" includes IDGs, local revenue, and private revenue

FY 2012-13 Total = \$ 3,466,187,500



Transportation Revenue Detail

FY 2012-13 Total = \$ 3,466,187,500



Transportation Funding Sources

- State restricted revenue
 - Motor fuel taxes and vehicle registration taxes are constitutionally restricted to transportation purposes "after payment of necessary collection expenses"
 - Article IX, Section 9, 1963 Michigan Constitution
 - State restricted revenue is primarily from:
 - Motor Fuel Taxes primarily from the 19-cent per gallon gasoline excise tax and diesel fuel taxes
 - Vehicle Registration Taxes as provided in the Michigan Vehicle Code

Transportation Funding Sources

Federal revenue

- Funds made available to states through multi-year federal authorizing legislation; the current federal aid program is titled Moving Ahead for Progress in the 21st Century Act (MAP-21)
- Federal motor fuel taxes dedicated to the federal Highway Trust Fund include the 18.4 cent per gallon federal gasoline tax

Local revenue

- Budget includes \$52.0 million from local revenue sources
- Local revenue in budget recognizes local match required for some state trunkline projects, for federally funded local transit capital projects, and for aeronautics capital projects
- Local units of government also raise additional local revenue for local transportation programs which is <u>not</u> included in state transportation budget

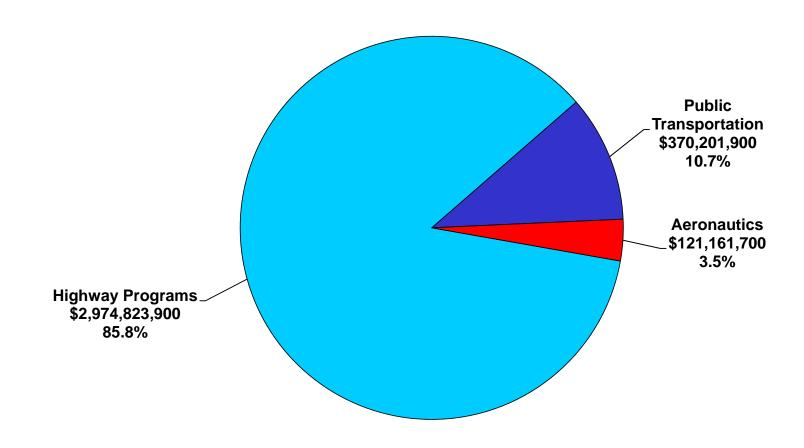
Transportation Funding Sources

- State GF/GP revenue
 - Historically, the state transportation budget has not included state GF/GP funding. FY 2012-13 budget includes \$23 million identified in the budget as "one-time basis"

MAJOR TRANSPORTATION PROGRAMS

Major Transportation Program Categories

There are three major program categories funded in the transportation budget: Highway Programs, Public Transportation Programs, and Aeronautics Programs



Major Transportation Program Categories

- 85.8% of the budget for state and local highway/street programs
- 10.7% for public transportation programs, including capital and operating support for local public transit agencies
- 3.5% for aeronautics programs, including Capital Outlay airport improvement programs

Statutory Authority for Distribution of State Revenue

- Public Act 51 of 1951 (Act 51) governs distribution of most transportation revenue
- Provides for distribution between
 - Highway and public transportation programs
 - State and local road agencies

Highway Programs

- 85.8% (\$2.97 billion) of FY 2012-13 budget appropriated for state and local road and bridge programs
 - \$1.73 billion for state trunkline programs administered by MDOT
 - \$1.24 billion for local road agencies (county road commissions, cities, and villages)
- Distributed according to Act 51
- MDOT has jurisdiction over state trunkline highways including interstate expressways, generally the busiest and with statewide purpose
- Local road agencies have jurisdiction over county roads and municipal streets

Other Transportation Programs

- Public Transportation
 - 10.7% (\$370.2 million) of FY 2012-13 budget appropriated for public transportation programs including:
 - Capital and operating assistance to 79 local public transit agencies
 - Capital and operating assistance for AMTRAK service to Michigan
 - Distribution governed by Act 51
- Aeronautics
 - 3.5% (\$121.2 million) of FY 2012-13 budget appropriated for Aeronautics programs including \$107.7 million for federal Airport Improvement (Capital Outlay)
 - Governed by State Aeronautics Code (not Act 51)

ISSUES

Revenue Issues

Revenue Issue #1

- In 1997, the State Transportation Commission established state trunkline pavement performance goals of 85% of non-freeway pavement and 95% of freeway payment in "good" condition by 2007
- In 1998, the State Transportation Commission established state trunkline bridge performance goals of 85% of non-freeway bridges and 95% of freeway bridges in "good" condition by 2008
- MDOT does not have sufficient revenue to either sustain performance goals or complete needed capacity improvement projects

Revenue Issue #2

- MDOT anticipates that there will not be enough state revenue in the next five years to match all available federal aid
- If the department is unable to provide necessary state matching funds, the state may lose approximately \$500 million per year in federal aid starting in FY 2013-14

For more information about the Transportation budget, contact:

William E. Hamilton whamilt@house.mi.gov (517) 373-8080