

# **Budget Briefing: Department of Education**

Samuel Christensen, Fiscal Analyst

January 2018

## **Briefing Topics**

- Funding Sources
- Appropriation Areas
- Major Budget Topics
  - Child Development and Care Program
  - Libraries

## **Department of Education**

The Department of Education is the administrative arm of the State Board of Education, and it is charged with implementing state and federal mandates in the field of education.

Major departmental responsibilities include the following:

- Development of K-12 instructional programs and administration
- Administering early childhood education and day care programs
- Certification and professional development of teachers
- Administration of state aid to school districts
- Education assessment development and administration
- Collecting and reporting educational data
- Providing technical assistance to school districts
- Managing the operations of the Library of Michigan

## **Key Budget Terms**

**Fiscal Year:** The state's fiscal year (FY) runs from October to September. FY 2017-18 is October 1, 2017 through September 30, 2018.

**Appropriation:** Authority to expend funds. An appropriation is not a mandate to spend. Constitutionally, state funds cannot be expended without an appropriation by the Legislature.

**Line Item:** Specific appropriation amount in a budget bill which establishes spending authorization for a particular program or function.

**Boilerplate:** Specific language sections in a budget bill which direct, limit, or restrict line item expenditures, express legislative intent, and/or require reports.

**Lapse:** Appropriated amounts that are unspent or unobligated at the end of a fiscal year. Appropriations are automatically terminated at the end of a fiscal year unless designated as a multi-year work project under a statutory process. Lapsed funds are available for expenditure in the subsequent fiscal year.

Note: Unless otherwise indicated, historical budget figures in this presentation have <u>not</u> been adjusted for inflation.

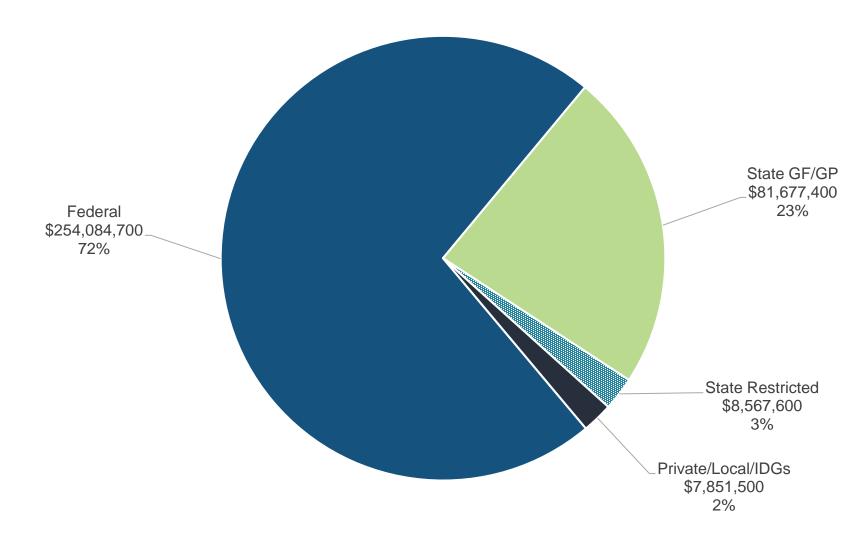
## **Funding Sources**

## **FY 2017-18 MDE Budget**

Fund Source	Funding	Description
Gross Appropriations	\$352,181,200	Total spending authority from all revenue sources
Interdepartmental Grants (IDG) Revenue	0	Funds received by one state department from another state department, usually for services provided
Adjusted Gross Appropriations	\$352,181,200	Gross appropriations excluding IDGs; avoids double counting when adding appropriation amounts across budget areas
Federal Revenue	254,084,700	Federal grant or matching revenue; generally dedicated to specific programs or purposes
Local Revenue	5,817,200	Revenue received from local units of government for state services
Private Revenue	2,034,300	Revenue from individuals and private entities, including payments for services, grants, and other contributions
State Restricted Revenue	8,567,600	State revenue restricted by the State Constitution, state statute, or outside restriction that is available only for specified purposes; includes most fee revenue
State General Fund/General Purpose (GF/GP) Revenue	\$81,677,400	Unrestricted revenue from taxes and other sources available to fund basic state programs and other purposes determined by the Legislature

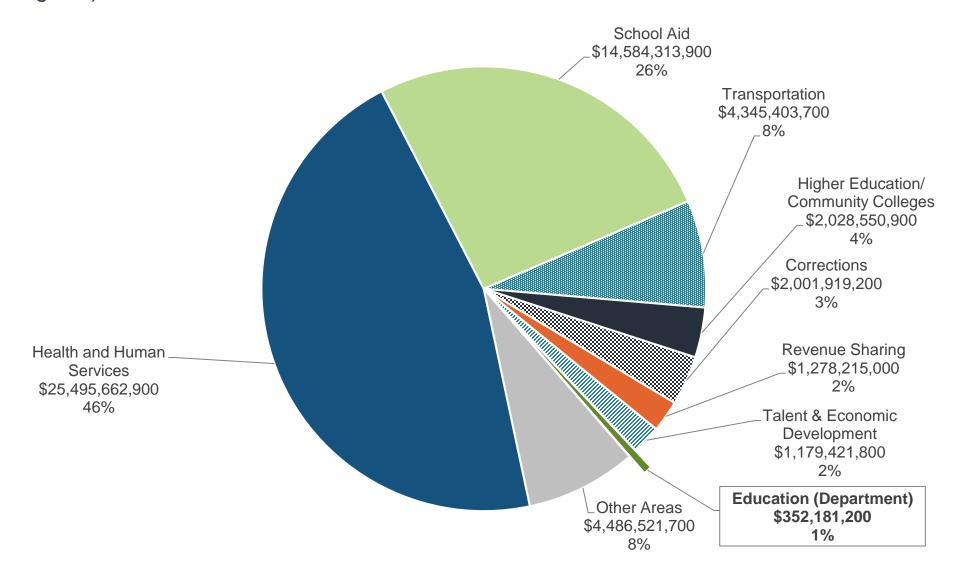
## FY 2017-18 Fund Sources

Nearly three quarters of the \$352.2 million MDE budget is funded by federal revenue.



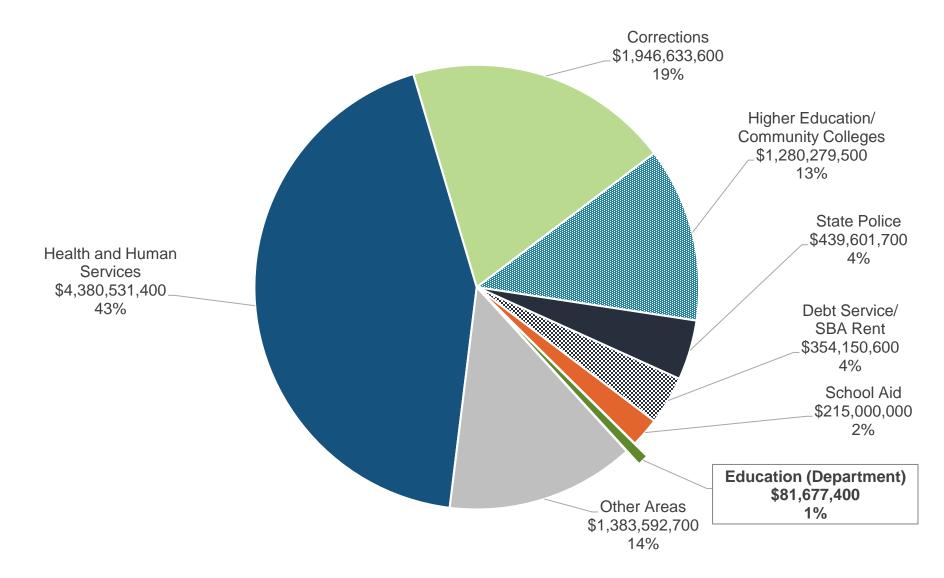
## **MDE Share of Total State Budget**

The MDE budget represents less than 1% of the **\$55.8 billion** state budget (adjusted gross) for FY 2017-18.



## MDE Share of Total GF/GP Budget

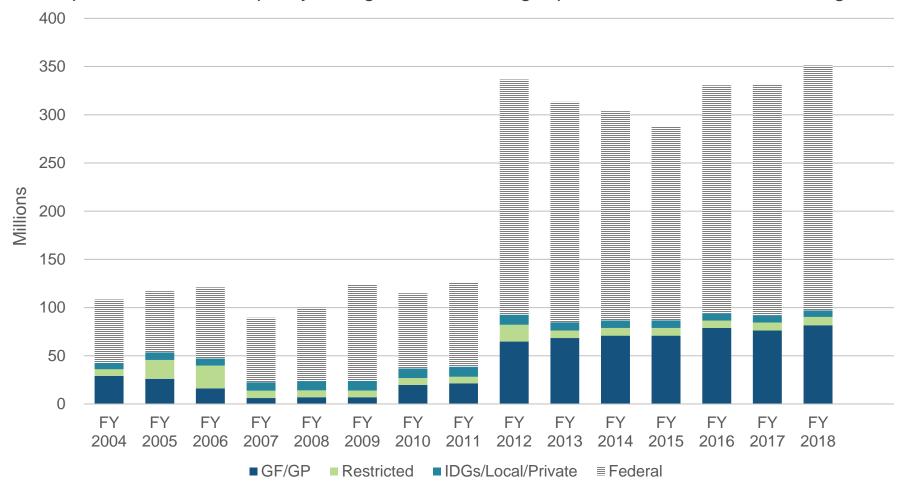
The MDE budget represents less than 1% of the **\$10.1 billion** state GF/GP budget appropriations for FY 2017-18.



House Fiscal Agency 9 January 2018

## **MDE Funding History**

Recent MDE budget changes have largely been driven by the transfer of the Child Development and Care program (CDC) program into the department in FY 2011-12, and its subsequent caseload and policy changes. CDC funding represents half of the MDE budget.



Note: FY 2008-09 figures do not include \$900 million in one-time federal American Recovery and Reinvestment Act (ARRA) grants that were distributed to school districts through the Department of Education budget.

# **Appropriation Areas**

## **MDE Appropriation Areas**

Child Development and Care (CDC) Public Assistance: Provides child care subsidies for qualifying families.

**CDC External Support (Transfers to LARA & DHHS):** LARA provides licensing for all child care providers in the state of Michigan (regardless of receiving a subsidy); DHHS provides determination of benefit eligibility.

Office of Great Start Operations: Oversees programs related to early childhood education and development including the Great Start Readiness Program (GSRP), preschool special education, and the CDC program.

**Library of Michigan:** Operates the Library of Michigan; provides reference services to the Executive, Legislative, and Judicial branches; distributes state aid to local libraries; provides eLibrary services; distributes renaissance zone reimbursements.

**Field Services/OEII:** Oversees federal Elementary and Secondary Education Act (ESEA); oversees state At-Risk categorical grants; provides curriculum and instruction standards; oversees charters granted by public school academy authorizers.

## **MDE Appropriation Areas (cont.)**

**School Support Services:** Administers federal and state education grants related to school nutrition, school health and safety, and pupil transportation.

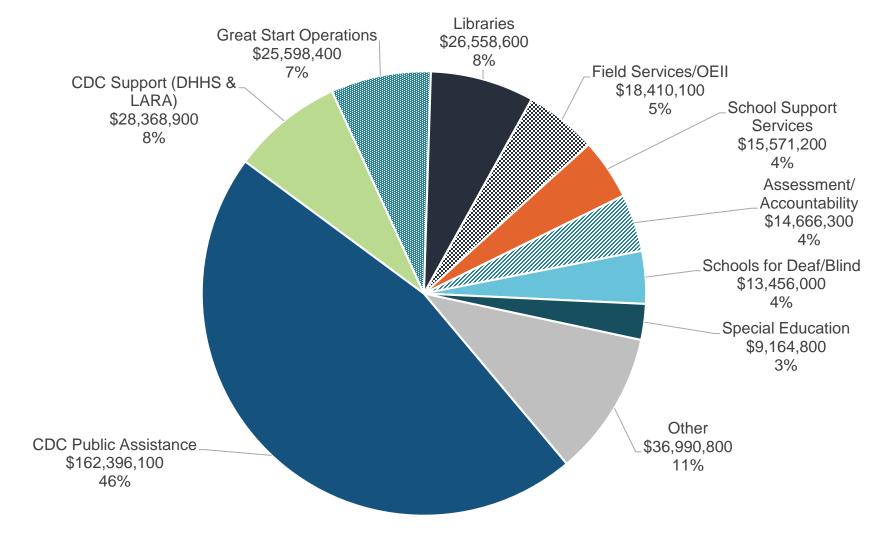
**Assessment and Accountability:** Develops, administers, and analyzes reports on M-STEP, the Merit Examination, and other state assessments; school district accountability and accreditation.

**Schools for the Deaf/Blind:** Delivers educational and residential services to students who are hearing or visually impaired; provides technical assistance and resources to local districts through cost-sharing.

**Special Education:** Administers education and early intervention programs for young students with disabilities; provides identification, evaluation, and provision of programs to meet individual educational needs.

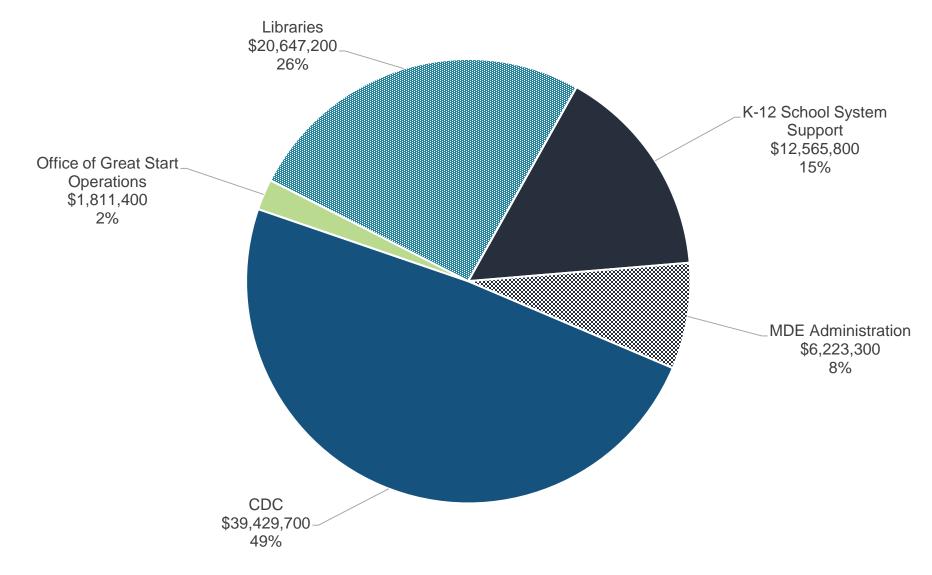
## **FY 2017-18 Gross Appropriations**

About 61% of the \$351.2 million MDE budget supports the child development and care program and early childhood education. Another 8% supports public libraries, with the balance administering funds for the K-12 public school system.



## FY 2017-18 GF/GP Appropriations

Over 75% of the MDE GF/GP supports the child development and care (CDC) program, early childhood education, and libraries.



House Fiscal Agency 15 January 2018

# **Major Budget Topics**

## FY 2017-18 Budget Highlights

#### Child Development and Care (CDC) – Provider Reimbursement Rate Increase

 Provides \$19.4 Gross (\$11.0 million federal CCDF and \$8.4 million GF/GP) to increase the reimbursement rate for childcare providers. See the CDC Tiered Reimbursement slide 25 below for more details.

#### Child Development and Care – Increase Entrance Threshold:

• Provides \$5.5 million federal CCDF to increase the eligibility entrance threshold from 125% of the federal poverty guidelines to 130%.

#### Other CDC Highlights:

- Includes \$1.4 million federal CCDF to ensure license-exempt providers are offering care that meets health and safety requirements.
- Includes \$1.0 million federal CCDF for TEACH scholarships to increase credit-based educational opportunities for child care providers trying to increase their great start to quality star rating.
- Includes \$800,000 federal CCDF for staff in LARA to implement a new federally required background check and fingerprinting process.

## FY 2017-18 Budget Highlights Cont.

#### State Aid to Libraries Increase

Increases state aid to libraries by \$1.2 million to a total of \$11.1 million.

#### State Assessments Staffing

 Provides \$1.0 million GF/GP to offset the loss of Federal Title VI assessment funds in the Accountability Services Unit.

#### Partnership Model With Districts

 Creates a new unit Partnership District Support and provides \$641,800 GF/GP and 4.0 FTEs (along with \$6.0 million for eligible districts in the School Aid Budget) to work with other education stakeholders to assist districts struggling with poor student academic performance.

#### Field Services – Every Student Succeeds Act (ESSA) Required Staffing

- 1.0 FTE for a nonpublic schools ombudsman to ensure equity of Title I and Title VIII funds of ESSA for private schools.
- 1.0 FTE for a foster care liaison to act as a point of contact for child welfare agencies and to oversee the stability of children in foster care.

# Child Development and Care (CDC) Program

### **CDC Service Overview**

CDC services are provided for the financial assistance of child day care to qualifying families when the caretaker is unavailable due to employment, education, treatment of health/social condition, or other approved activity.

Michigan may establish its own eligibility guidelines/payment structure within the following federal guidelines:

#### Family Eligibility

- States may serve families already receiving federal and state assistance, as well as families with incomes up to 85% of state median income (based on a sliding scale for family size)
  - Michigan serves families with monthly income below \$2,213 for a family size of three, \$26,556 annually—around 40% of state median income
  - Michigan categorically serves family groups receiving Family Independence Program (FIP) assistance, foster care families, and families with protective service cases

#### Child Eligibility

- Federally, may serve children under age 13 (<u>Michigan Concurs</u>)
- Federally, may serve children under 19 who are under court supervision or mentally or physically incapable of self-care (<u>Michigan set at 18</u>)

#### Provider Payments

CCDF federal regulations recommend that states provide subsidies at the 75<sup>th</sup> percentile of market rate

## **CDC Services: Funding**

#### Child Care Development Fund (CCDF)

#### Mandatory Funds

- Federal Social Security Act, Section 418
- Based on amount received for child care prior to 1996 welfare law
- No match or maintenance of effort (MOE) required

#### Matching Funds and MOE

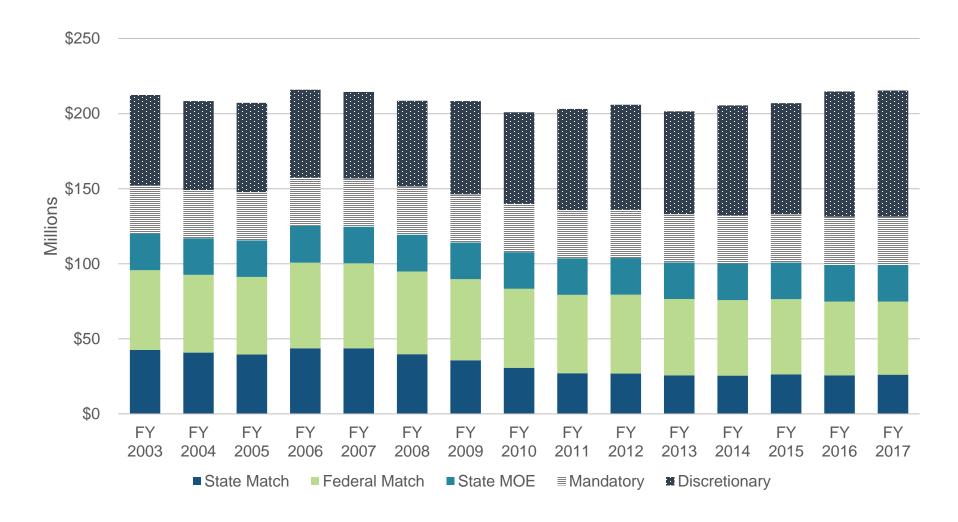
- Matched at current Medicaid match (FMAP) rates (64.78% in FY 2017-18)
- Federal Match
- State Match
- State MOE
- School Aid Budget At-Risk Program (Sec. 31) and Great Start Readiness Program (GSRP) (Sec. 32d) funding used at match

#### Discretionary Funds

- Federal Child Care Development Block Grant (CCDBG)
- No match or MOE required
- Based on federal appropriation
- Allocated based on children under age 5, children receiving free or reduced-price lunch, and state per-capita income

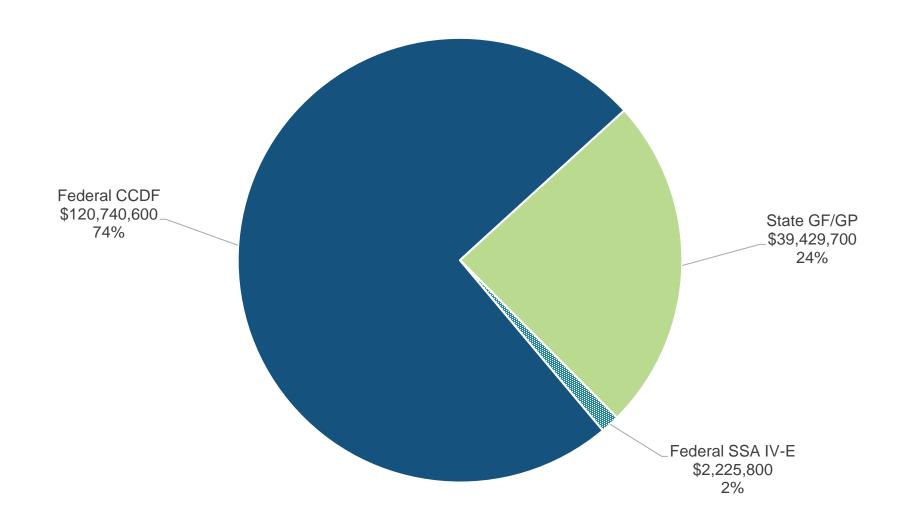
## **Child Care Development Fund (CCDF)**

Total allotted CCDF funding has been fairly consistent with adjustments for caseload and eligibility changes.



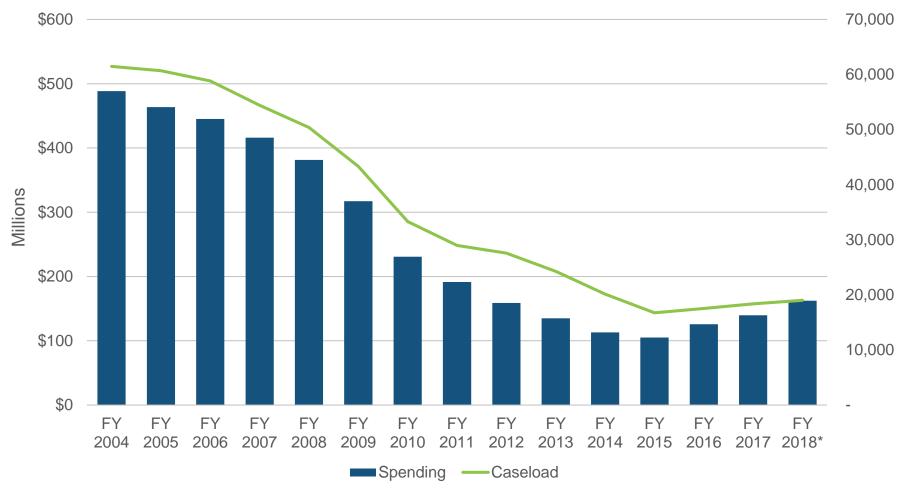
## **CDC Subsidy Funding Sources**

Total funding for CDC subsidies is \$162.4 million for FY 2017-18.



## **CDC Caseload and Spending Trends**

CDC caseload and spending levels rapidly fell due to economic conditions and policy changes that tightened eligibility guidelines. Expanded eligibility guidelines since FY 2013-14 have incrementally increased spending and caseloads.



<sup>\*</sup>Represents estimated costs based on Consensus Revenue Estimating Conference (CREC) adjustments and enacted policy changes.

House Fiscal Agency 24 January 2018

## **CDC Provider Tiered Reimbursement**

Beginning in July 2017, reimbursement rates for child care centers and group/family child care homes were increased as follows: by \$0.25 for base rate, 1-star, and 2-star; by \$0.50 for 3-star and 4-star; and by \$0.75 for 5-star. Unlicensed providers were increased by \$0.25 for Tier 1 providers and \$0.75 for tier 2 providers.

	Child Care Centers		Group/Family Child Care Homes	
	Birth to 2 ½	Over 2 ½	Birth to 2 ½	Over 2 ½
Base Rate	\$4.00	\$2.75	\$3.15	\$2.65
1 Star Rate	\$4.00	\$2.75	\$3.15	\$2.65
2 Star Rate	\$4.25	\$3.00	\$3.40	\$2.90
3 Star Rate	\$4.75	\$3.50	\$3.90	\$3.40
4 Star Rate	\$5.00	\$3.75	\$4.15	\$3.65
5 Star Rate	\$5.50	\$4.25	\$4.65	\$4.15

	Unlicensed Providers			
	Birth to Age 2 ½	Over Age 2 ½		
Tier 1	\$1.60	\$1.60		
Tier 2	\$2.95	\$2.60		

House Fiscal Agency 25 January 2018

## **CDC Provider Types**

#### Licensed Centers

 A facility, other than a private home, licensed to care for one or more children

#### Licensed Group Homes

A private home licensed to care for up to 12 children at a time

#### Registered Family Homes

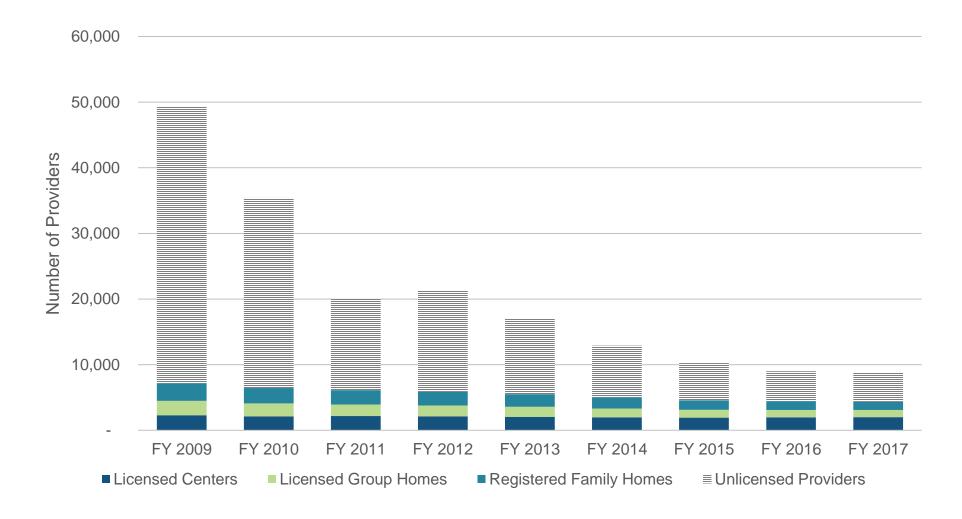
A private home registered to care for up to six children at a time

#### Unlicensed Providers

 An adult who is 18 years or older and enrolled to provide child care for up to four children at a time (or six children, if all children are siblings or living at the same address)

## **CDC Services by Provider Type**

Policy and economic changes since FY 2008-09 led to decreasing numbers of unlicensed providers in the CDC system, while other provider types have remained relatively static.



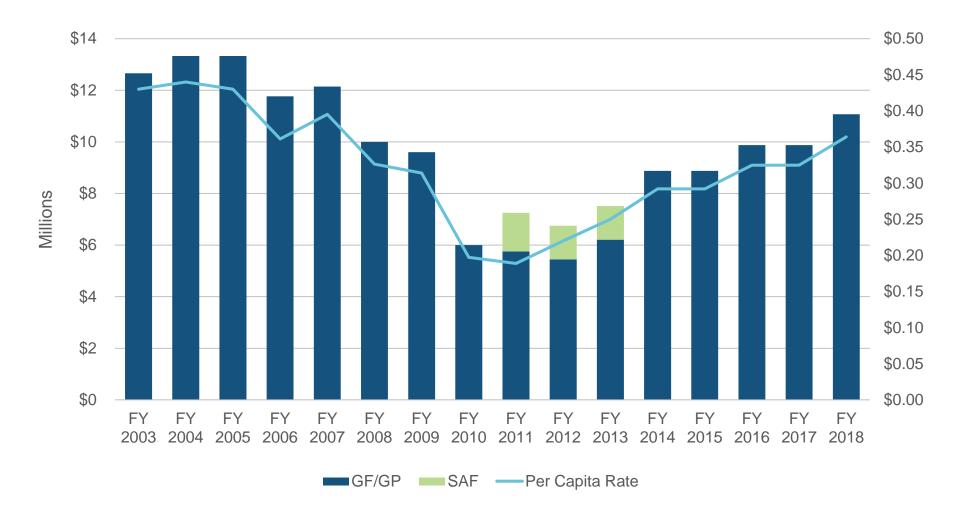
## Libraries

## Library of Michigan/State Aid to Libraries

- Transferred from the Department of History, Arts, and Libraries in FY 2009-10
- Supports the operation of the Library of Michigan (\$4.5 million GF/GP)
- Supports State Aid to Libraries (\$11.1 million GF/GP), based on:
  - \$0.50 per capita to public libraries meeting minimum standards
  - \$0.50 per capita to public libraries for cooperative services
  - \$0.50 per capita to cooperative libraries
  - \$10/mi<sup>2</sup> to cooperative libraries with low population density
  - Reimbursement of up to \$4,800 for the director's salary for county libraries serving populations of less than 50,000.
- Minimum Standards for Public Libraries
  - "Lawfully established" as a public library
  - Maintain local support equal to 3/10 mill
  - Personnel certification requirements set by Library of Michigan
- State Aid payments are subject to proration based on available appropriations

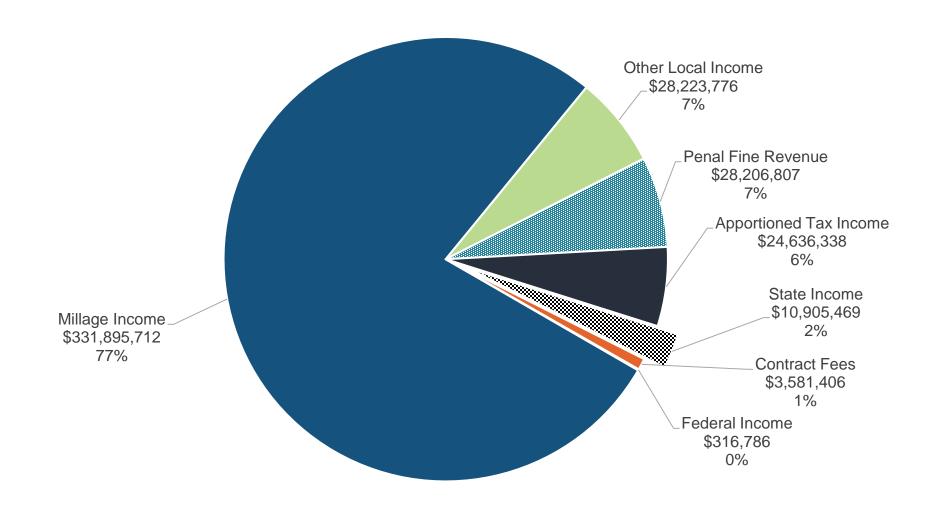
### **State Aid to Libraries**

State Aid to Libraries was reduced throughout the Great Recession, and it has gradually increased as the economy rebounded. State Aid to libraries is currently prorated and full funding would require approximately \$15.2 million in total funding.



## **Public Libraries' Operating Income**

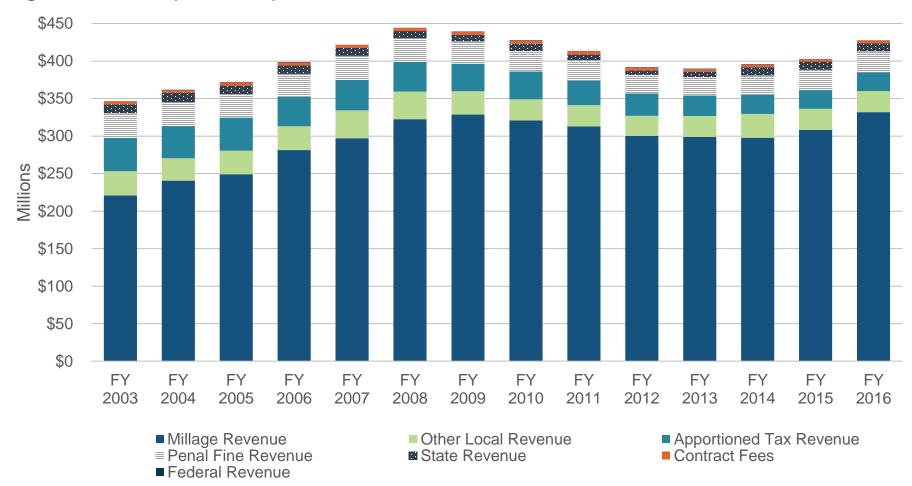
Funding from the state makes up **3% of the \$427.8 million** FY 2015-16 total operating income for libraries statewide.



House Fiscal Agency 31 January 2018

## **Public Libraries' Operating Income**

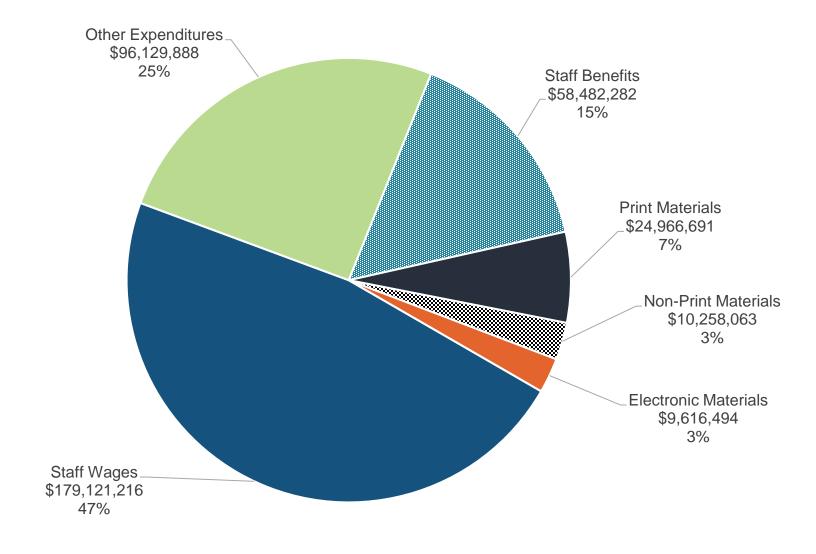
Local property tax millage revenues are the main revenue source for local libraries. Millage revenue declined to a low of \$297.7 million in FY 2013-14 during the Great Recession but has increased to \$331.9 million in FY 2015-16, which is \$3.0 million higher than the previous peak in FY 2008-9.



House Fiscal Agency 32 January 2018

## **Public Libraries' Operating Expenditures**

Total Operating Expenditures were \$378,574,634 in FY 2015-16.



House Fiscal Agency 33 January 2018

# For more information about the Department of Education budget:

#### **HFA Resources**

http://www.house.mi.gov/hfa/Education.asp

#### **Contact Information**

Samuel Christensen

Fiscal Analyst

schristensen@house.mi.gov

(517) 373-8080