Michigan Independent Colleges & Universities

Greater Impact—*Higher Purpose*



Michigan Independent Colleges and Universities

ROBERT LEFEVRE | President



Institution	Year Established	Institution	Year Established
Adrian College	1859	Hope College	1866
Albion College	1835	Kalamazoo College	1833
Alma College	1886	Kettering University	1919
Andrews University	1874	Lawrence Technological University	1932
Aquinas College	1886	Madonna University	1937
Baker College	1911	Marygrove College	1905
Calvin College	1876	Northwood University	1959
College for Creative Studies	1906	Olivet College	1844
Concordia University	1963	Siena Heights University	1919
Cleary University	1883	Spring Arbor University	1873
Cornerstone University	1883	University of Detroit Mercy	1877
Davenport University	1866	Walsh College	1922
Finlandia University	1896	MICU	1967



Degrees

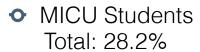
- 22,000 degrees annually
- 1 in 5 residents with bachelor's degree
- 18 percent of MI's college education population

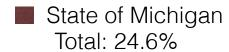


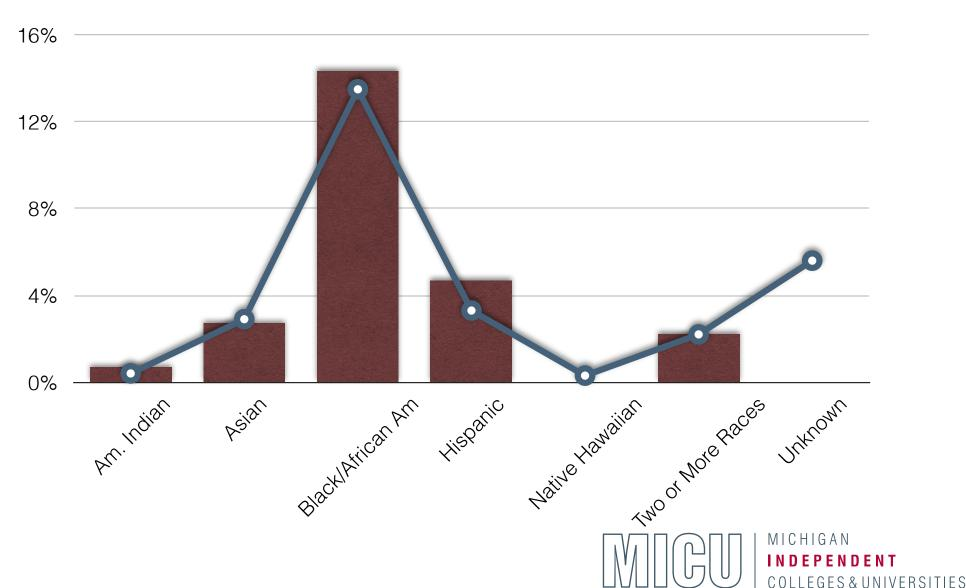
Enrollment

- 104,000 students (2013)
- 5,700 first-generation students
- 17,000 students over the age of 23

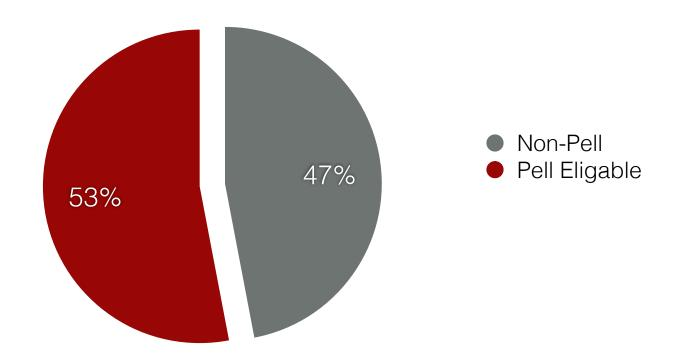




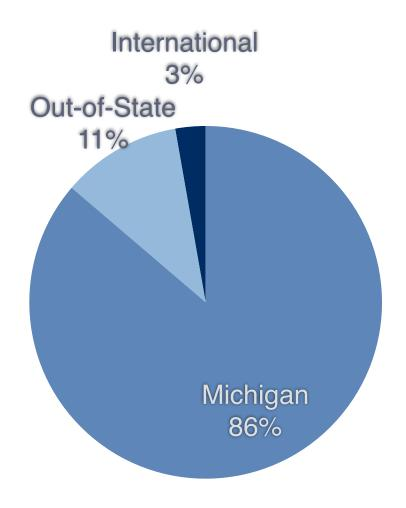




Pell Students at MICU Institutions









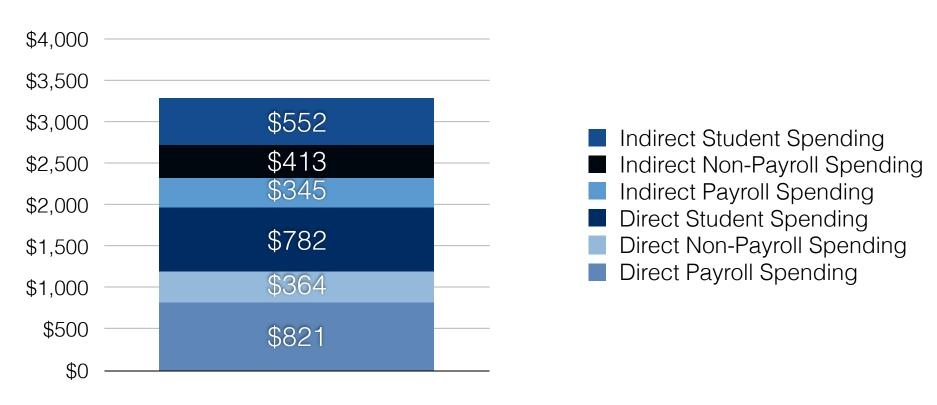
MICU Economic Impact





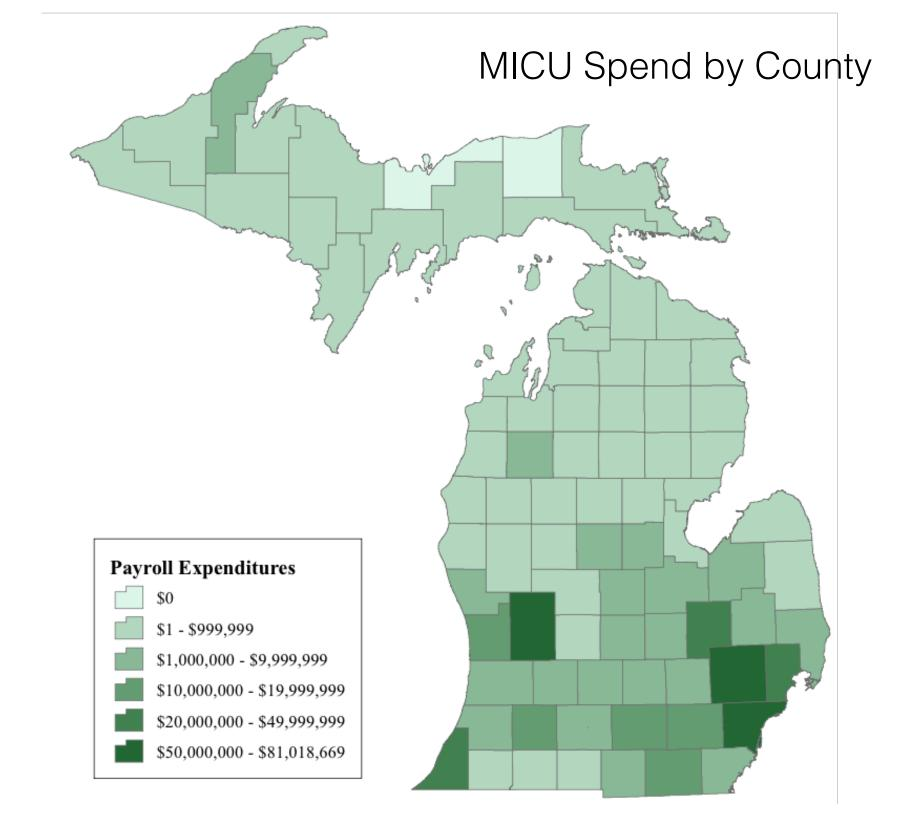
MICU Economic Impact

\$3.3 B Annually



MICU Economic Footprint (millions)





MICU Economic Impact

Employment

- 16,698 employees
- 9,500 jobs supported by MICU spending
- 26,257 jobs total impacted by MICU presence



MICU Student Support



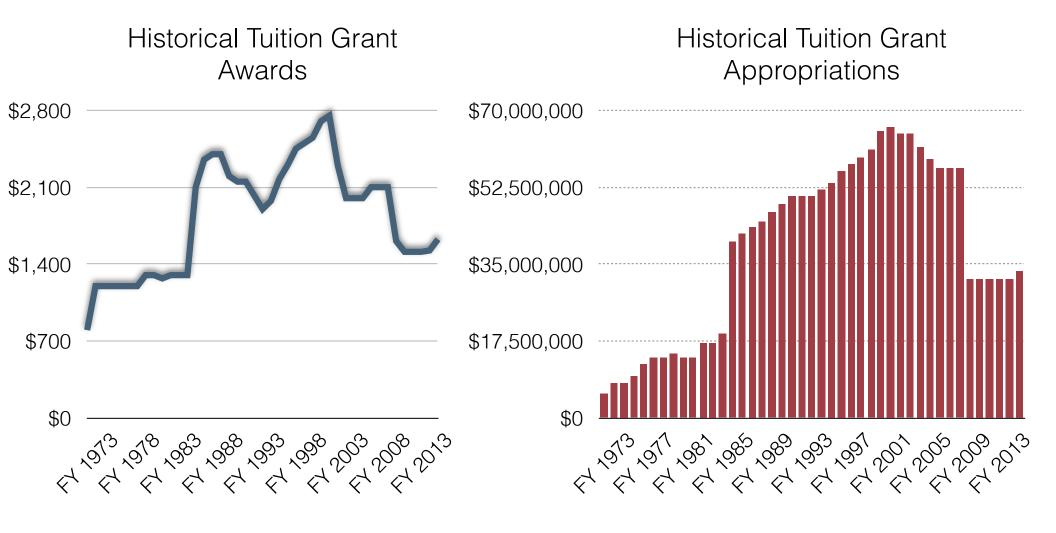
MICU Student Support

\$416 Million in Institutional Aid



	Tuit	tion and Fees			Allowances as a
Institution Name	Allo	wances	Valu	e of Endowment	% of endowment
Adrian College	\$	23,280,122	\$	24,607,079	94.6%
Albion College	\$	25,304,176	\$	161,163,055	15.7%
Alma College	\$	22,023,929	\$	96,751,711	22.8%
Andrews University	\$	25,469,789	\$	36,099,181	70.6%
Aquinas College	\$	21,599,162	\$	32,254,548	67.0%
Baker College of Flint	\$	4,674,029	\$	181,638,537	2.6%
Calvin College	\$	32,828,966	\$	108,490,611	30.3%
Calvin Theological Seminary	\$	1,182,883	\$	32,317,503	3.7%
Cleary University	\$	2,226,325	\$	998,704	222.9%
College for Creative Studies	\$	13,371,954	\$	56,052,573	23.9%
Cornerstone University	\$	11,972,460	\$	6,386,838	187.5%
Davenport University	\$	9,088,559	\$	16,130,395	56.3%
Finlandia University	\$	3,218,424	\$	4,160,249	77.4%
Hope College	\$	28,318,477	\$	150,928,124	18.8%
Kalamazoo College	\$	24,873,660	\$	169,495,896	14.7%
Kettering University	\$	22,850,413	\$	63,760,379	35.8%
Lawrence Technological University	\$	12,791,150	\$	26,972,974	47.4%
Madonna University	\$	7,889,982	\$	28,534,563	27.7%
Marygrove College	\$	4,714,493	\$	1,442,185	326.9%
Northwood University	\$	22,929,053	\$	29,977,033	76.5%
Olivet College	\$	9,140,430	\$	11,864,550	77.0%
Siena Heights University	\$	13,394,912	\$	7,820,061	171.3%
Spring Arbor University	\$	18,293,934	\$	8,963,220	204.1%
University of Detroit Mercy	\$	51,745,599	\$	24,822,000	208.5%
Walsh College	\$	454,529	\$	5,778,784	7.9%
Total	\$	413,637,410	\$	1,287,410,753	32.1%







Financial Aid Trends

