Michigan Department of Transportation Fiscal Year 2015 Construction Contracting

HOUSE APPROPRIATION SUB-COMMITTEE ON TRANSPORTATION MEETING FEBRUARY 3, 2016 MYRON G. FRIERSON BUREAU DIRECTOR



PREQUALIFICATION

Contractors are prequalified by work classifications and financial capacity.

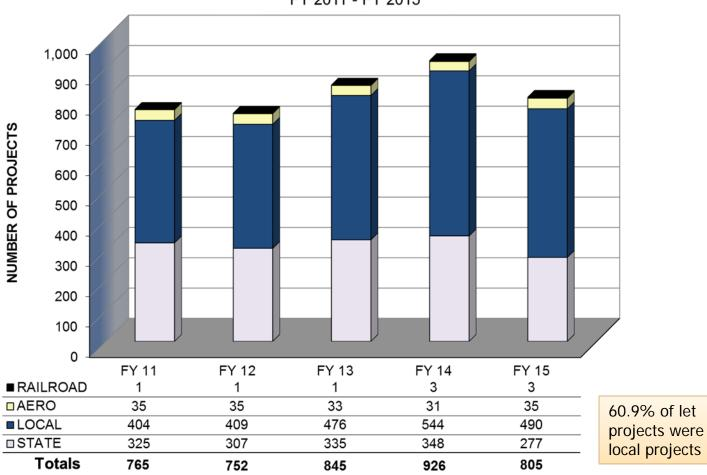
DISTRIBUTION OF PREQUALIFIED CONTRACTORS

BY FINANCIAL RATING

PREQUALIFICATION RANGE	FY 2015		FY 2014	
	NUMBER	PERCENTAGE	NUMBER	PERCENTAGE
	of Contractors	of total Number	of Contractors	of total Number
\$0 - \$2,000,000	347	51.03%	346	51.64%
\$2,000,001 - \$10,000,000	47	6.91%	48	7.16%
\$10,000,001 - \$20,000,000	60	8.82%	66	9.85%
\$20,000,001 - \$100,000,000	140	20.59%	127	18.96%
\$100,000,001 and Above	86	12.65%	83	12.39%
TOTALS	680	100.00%	670	100.00%

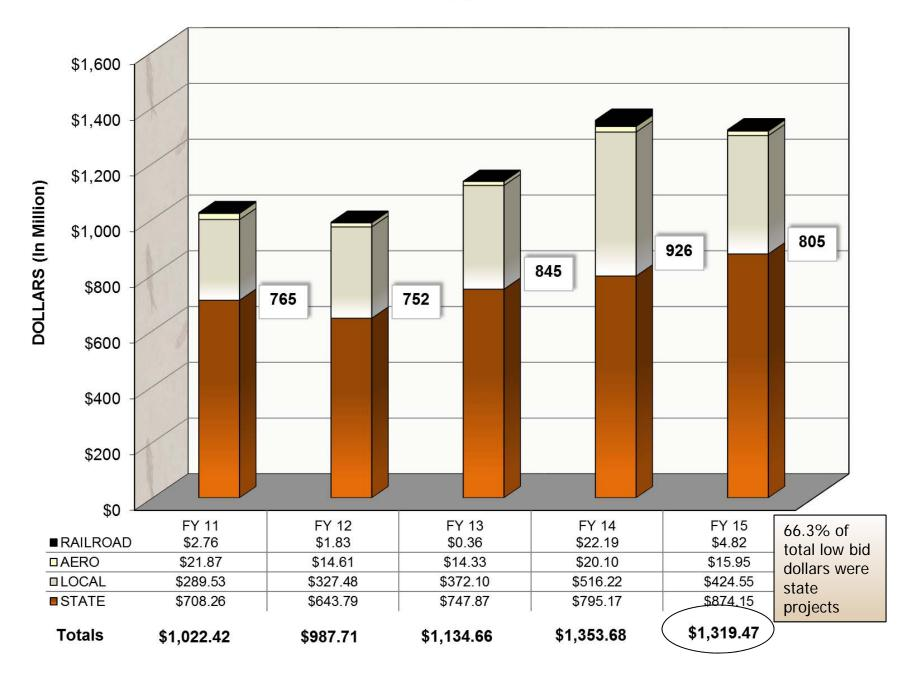
PROJECTS BY PROGRAM AREA

NUMBER OF PROJECTS FY 2011 - FY 2015



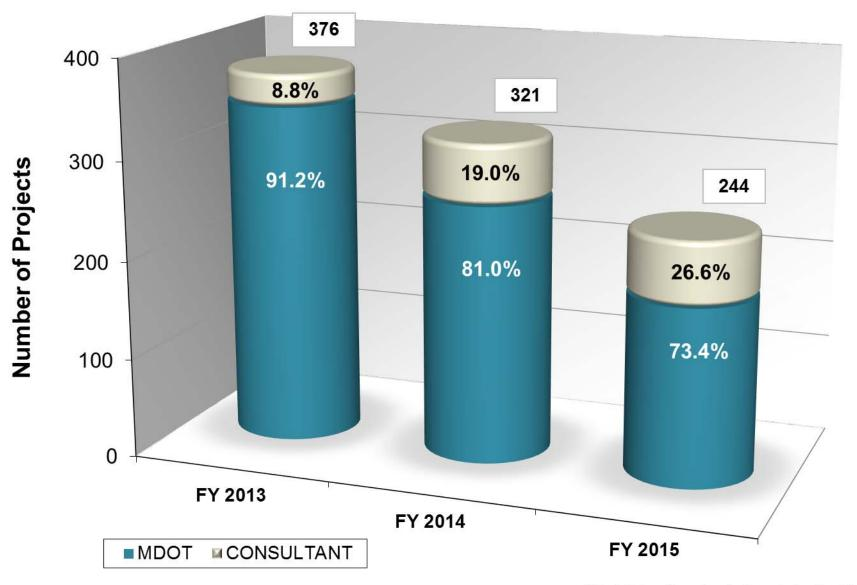
PROJECT DOLLARS - 5 YEAR COMPARISON

BY PROGRAM AREA



DESIGN OF STATE PROJECTS

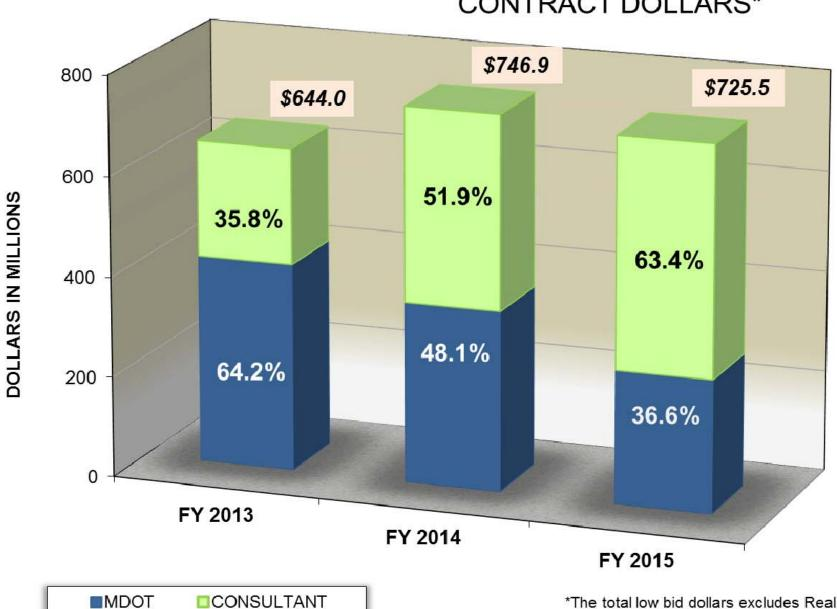
NUMBER OF PROJECTS*



*The total number of projects excludes Real Estate program area projects, RRR funded projects and Design|Build project type

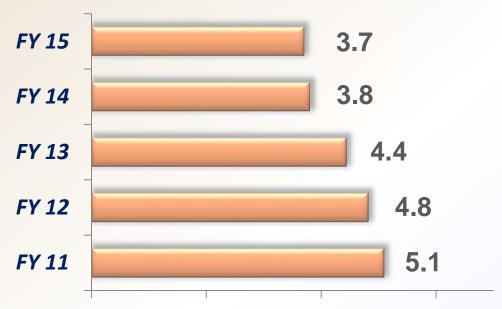
DESIGN OF STATE PROJECTS

CONTRACT DOLLARS*



*The total low bid dollars excludes Real Estate program area projects, RRR funded projects, and Design|Build project type

AVERAGE NUMBER OF BIDS PER PROJECT



FY 2015

- > 2,969 bids were received for 805 projects of 26 bid lettings
- > 3.7 bids per project
- > 251 unique contractors submitted an average of 11.8 bids

FY 2014

- > 3,494 bids in 26 bid lettings
- > 3.8 bids per project
- > 241 unique contractors submitted an average of 14.5 bids

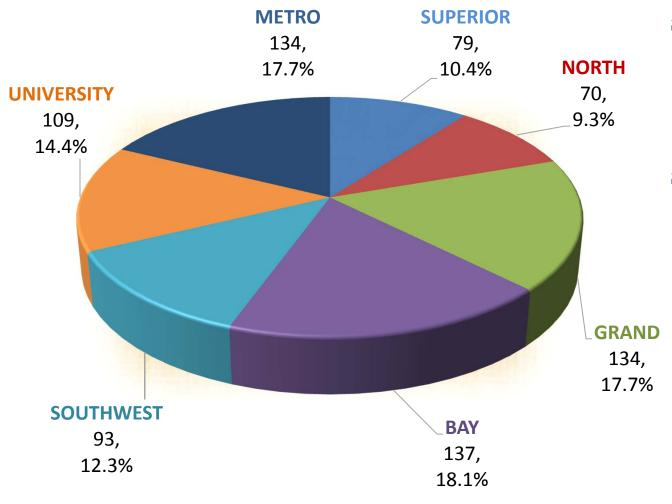
TOP 10 PRIME CONTRACTORS OF AWARDED CONTRACTS

FY 2015				
Awarded Contractor	Awarded Amount			
Dan's Excavating, Inc.	\$240,467,261.30			
Rieth-Riley Construction Co., Inc.	\$80,500,306.47			
C. A. Hull Co., Inc.	\$75,168,084.97			
Ajax Paving Industries, Inc.	\$58,852,714.43			
Michigan Paving and Materials Company	\$51,954,413.39			
Toebe Construction LLC	\$51,230,441.01			
Anlaan Corporation	\$49,976,605.08			
Milbocker and Sons, Inc.	\$42,718,888.88			
Kamminga & Roodvoets, Inc.	\$42,294,672.37			
Cadillac Asphalt, L.L.C.	\$31,670,388.70			
TOTAL	\$724,833,776.60			
TOTAL of AWARDED CONTRACTS	\$1,202,259,878.36			
Percent of Total Program	60.29%			

FY 2014				
Awarded Contractor	Awarded Amount			
Dan's Excavating, Inc.	\$307,528,684.12			
Rieth-Riley Construction Co., Inc.	\$77,333,121.77			
Michigan Paving and Materials Company	\$66,740,383.90			
Ajax Paving Industries, Inc.	\$53,423,758.78			
Cadillac Asphalt, L.L.C.	\$40,570,268.52			
Kamminga & Roodvoets, Inc.	\$35,210,202.15			
C. A. Hull Co., Inc.	\$34,571,080.42			
Ace-Saginaw Paving Company	\$33,901,590.17			
Interstate Highway Construction, Inc.	\$32,700,360.25			
Anlaan Corporation	\$32,563,220.77			
TOTAL	\$714,542,670.85			
TOTAL of AWARDED CONTRACTS	\$1,275,605,332.19			
Percent of Total Program	56.02%			

CONTRACTS by REGION – FY 2015

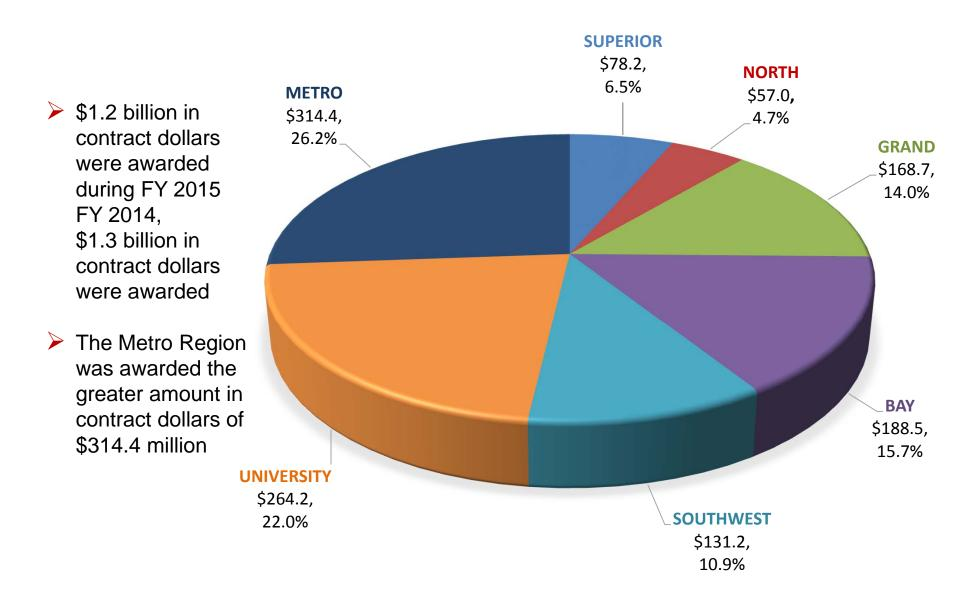
Number and Percent



- 756 contracts were awarded FY 2015.
 FY 2014, 871 contracts were awarded. A 13.2% difference.
- The Bay Region performed the majority of projects. Less work performed in the North and Superior regions.

CONTRACT DOLLARS by REGION – FY 2015

Dollars (In million) and Percent



PAYMENTS

CSD ensures 98% prompt payment to construction contractors:

- > FY 2015 **99.99%**
- > FY 2014 **99.98%**



■ FISCAL YEAR END 2015

- 11,772 payment vouchers processed
- \$1.31 billion paid to contractors

■ FISCAL YEAR END 2014

- 12,689 payment vouchers processed

Contract Administration Performance Measure

Measure

The difference in Original
Contract Cost vs.
Final Contract
Cost for all
projects (percent difference) on an annual FY
timeframe

Goal

Final total asconstructed project cost not to exceed 5% over award amount

Trend

CY12 = -0.34%

CY13=0.41%

CY14=0.54%

CY15=0.46%

Questions?

