

Budget Briefing: HHS - Human Services

Viola Bay Wild, Senior Fiscal Analyst Kent Dell, Fiscal Analyst

December 2020

Briefing Topics

- Funding Sources
- Appropriation Areas
- Major Budget Topics
 - Temporary Aid for Needy Families (TANF)
 - Public Assistance Programs
 - Child Welfare Programs
 - Juvenile Justice Programs
 - Field Operations and Local Office Staff

Human Services

This is one of three program area briefings about the Department of Health and Human Services budget. See also briefings on Medicaid/Behavioral Health and Public Health, Aging, and Adult Services.

The Human Services portion of the DHHS budget provides funding for:

- Public assistance programs
- Child and family welfare programs, including foster care, adoption, family preservation, and the enforcement of child support laws
- Juvenile justice programs
- Administration of public assistance and service programs through a network of county and district DHHS offices

Key Budget Terms

Fiscal Year: The state's fiscal year (FY) runs from October to September. FY 2020-21 is October 1, 2020 through September 30, 2021.

Appropriation: Authority to expend funds. An appropriation is not a mandate to spend. Constitutionally, state funds cannot be expended without an appropriation by the legislature.

Line Item: Specific appropriation amount that establishes spending authorization for a particular program or function in a budget bill.

Boilerplate: Specific language sections in a budget bill that direct, limit, or restrict line item expenditures, express legislative intent, and/or require reports.

Lapse: Appropriated amounts that are unspent or unobligated at the end of a fiscal year. Appropriations are automatically terminated at the end of a fiscal year unless designated as a multi-year work project under a statutory process. Lapsed funds are available for expenditure in the subsequent fiscal year.

Note: Unless otherwise indicated, historical budget figures in this presentation have <u>not</u> been adjusted for inflation.

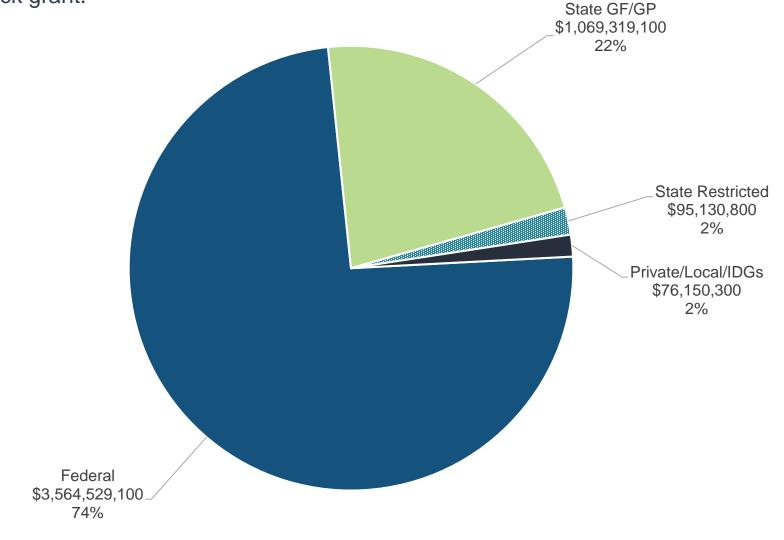
Funding Sources

FY 2020-21 Human Services Portion of the DHHS Budget

Fund Source	Funding	Description
Gross Appropriations	\$4,805,129,300	Total spending authority from all revenue sources
Interdepartmental Grants (IDG) Revenue	8,949,900	Funds received by one state department from another state department, usually for services provided
Adjusted Gross Appropriations	\$4,796,179,400	Gross appropriations excluding IDGs; avoids double counting when adding appropriation amounts across budget areas
Federal Revenue	3,564,529,100	 Federal grant or matching revenue; major federal sources: Title IV-A: Temporary Assistance for Needy Families (TANF) Title IV-D: Child Support Program Title IV-E: Foster Care/Adoption Assistance Title XX: Social Services Block Grant LIHEAP: Low-Income Home Energy Assistance Program
Local Revenue	56,370,200	Revenue received from local units of government for state services
Private Revenue	10,830,200	Revenue from individuals and private entities, including payments for services, grants, and other contributions
State Restricted Revenue	95,130,800	State revenue restricted by the State Constitution, state statute, or outside restriction that is available only for specified purposes; includes most fee revenue
State General Fund/General Purpose (GF/GP) Revenue	\$1,069,319,100	Unrestricted revenue from taxes and other sources available to fund basic state programs and other purposes determined by the legislature

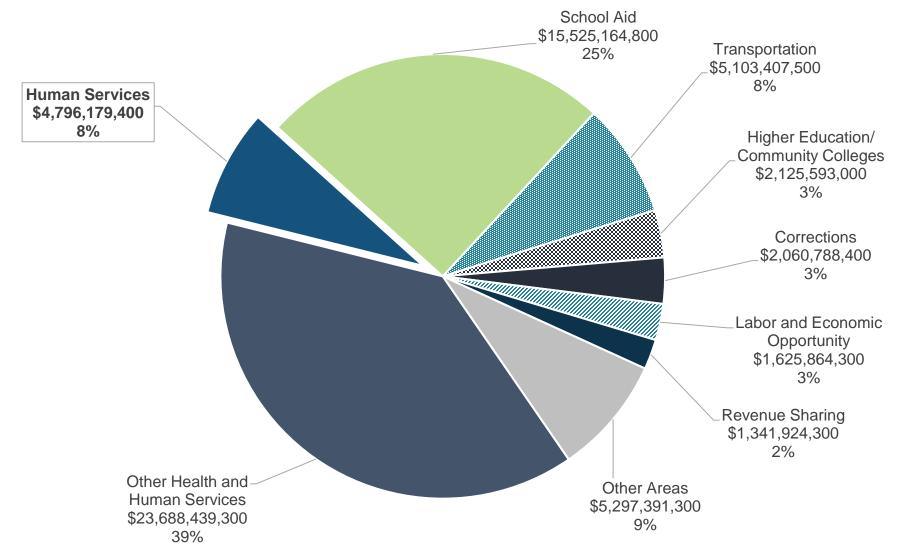
FY 2020-21 Human Services Fund Sources

74% of the **\$4.8 billion** Human Services portion of the DHHS budget is funded by federal revenue, including Supplemental Nutrition Assistance Program funds and the TANF block grant.



Human Services Share of Total State Budget

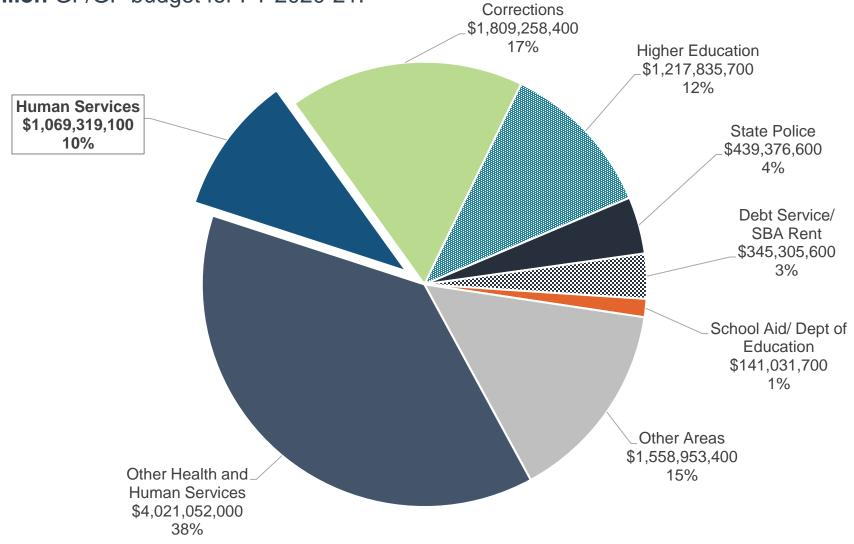
The Human Services portion of the DHHS budget represents **8%** of the **\$61.6 billion** state budget (adjusted gross) for FY 2020-21.



Human Services Share of Total GF/GP Budget

The Human Services portion of the DHHS budget represents **10%** of the state's **\$10.6**

billion GF/GP budget for FY 2020-21.



Appropriation Areas

Human Services Appropriation Areas

Public Assistance: Cash assistance, food assistance, and emergency relief programs

Child Welfare: Foster care, adoption, and family preservation programs; funding for the Child Care Fund, the federal settlement monitor, child protective services (CPS), and child support enforcement

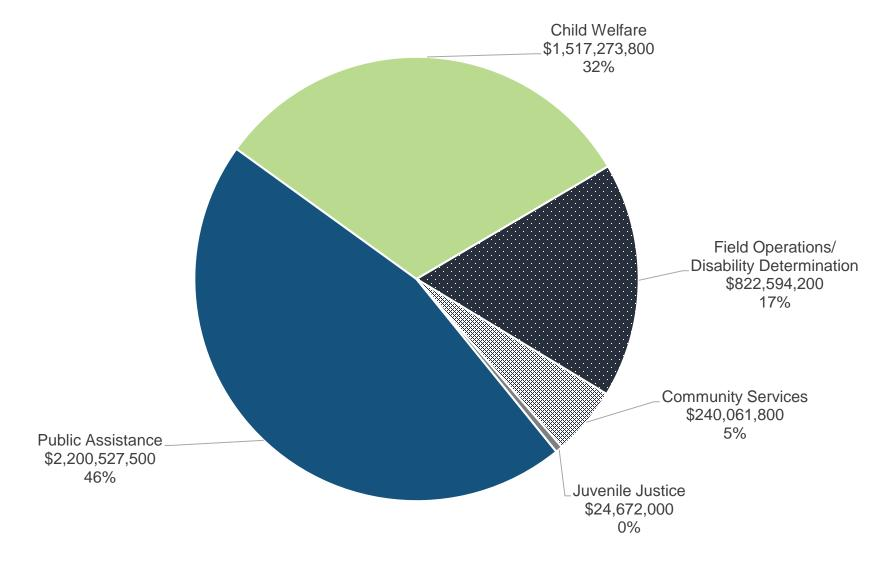
Juvenile Justice: Juvenile justice facilities and community-based delinquency programs

Field Operations: Local county and district DHHS offices, through which most DHHS programs and services are accessed; includes disability determination services

Community Services: Training and technical assistance to Community Action Agencies; funding for homeless, domestic violence prevention, rape prevention, child advocacy, and crime victims programs

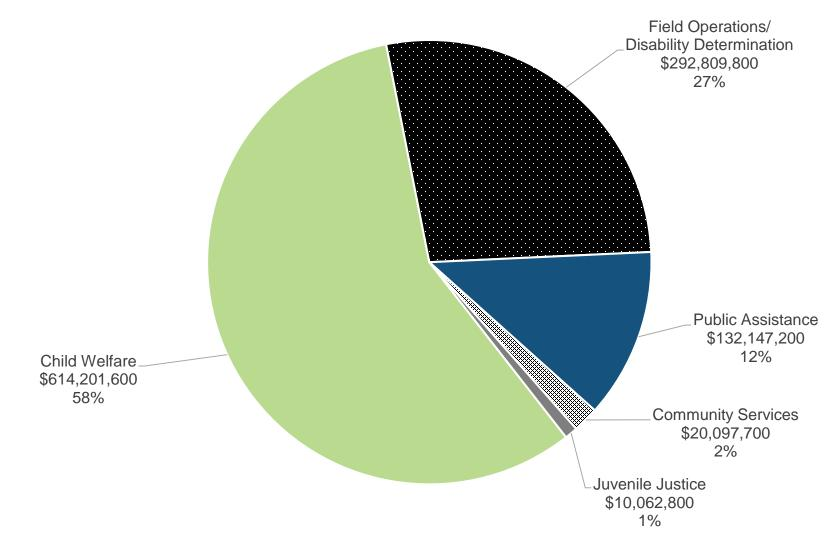
FY 2020-21 Gross Appropriations

46% of the **\$4.8 billion** human services portion of the DHHS budget supports public assistance programs, which are mainly funded by federal revenues.



FY 2020-21 GF/GP Appropriations

GF/GP funding (totaling **\$1.1 billion**) is more heavily concentrated in child welfare programs and field operations, and less heavily concentrated in public assistance.



House Fiscal Agency 13 December 2020

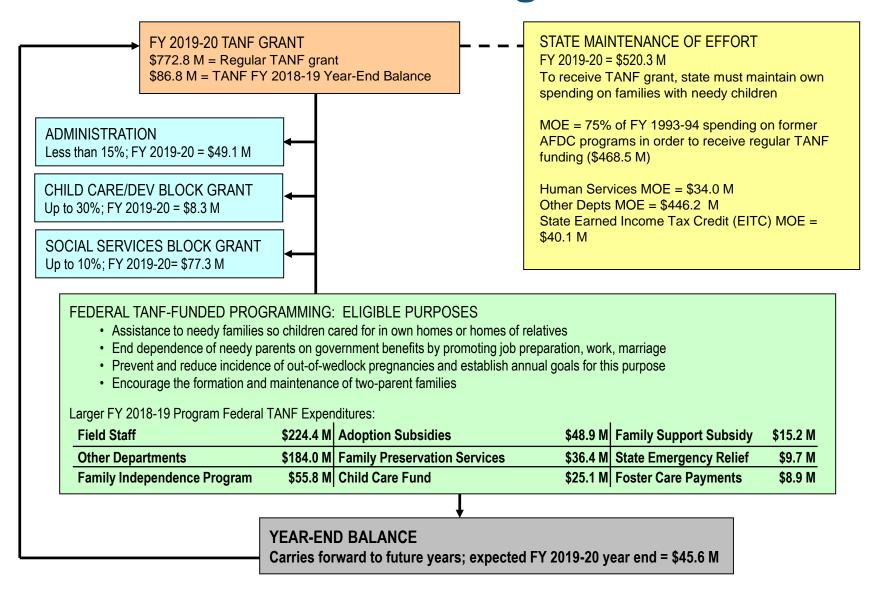
Major Budget Topics

Temporary Assistance for Needy Families (TANF)

Temporary Assistance for Needy Families

- Federal block grant established in 1996 to be used to assist families with minor children or pregnant women (replaced former Aid to Families with Dependent Children)
- State must develop annual plan that outlines:
 - Details of cash assistance program for needy families
 - Work requirements for parents, whichever one is earlier:
 - Once state determines the parent is ready to engage in work, or
 - Once the parent has received assistance for 24 months
 - Goals to prevent and reduce the incidence of out-of-wedlock pregnancies
- Federal lifetime limit of 60 months of TANF assistance for recipients with state option for a hardship exception for up to 20% of the caseload
 - States allowed to use their own funds to negate federal time limit
 - Beginning October 1, 2007, Michigan law set a 48-month state lifetime limit on assistance with various exemptions
 - Beginning October 1, 2011, Michigan no longer allows TANF-funded cases to exceed the federal 60-month lifetime limit

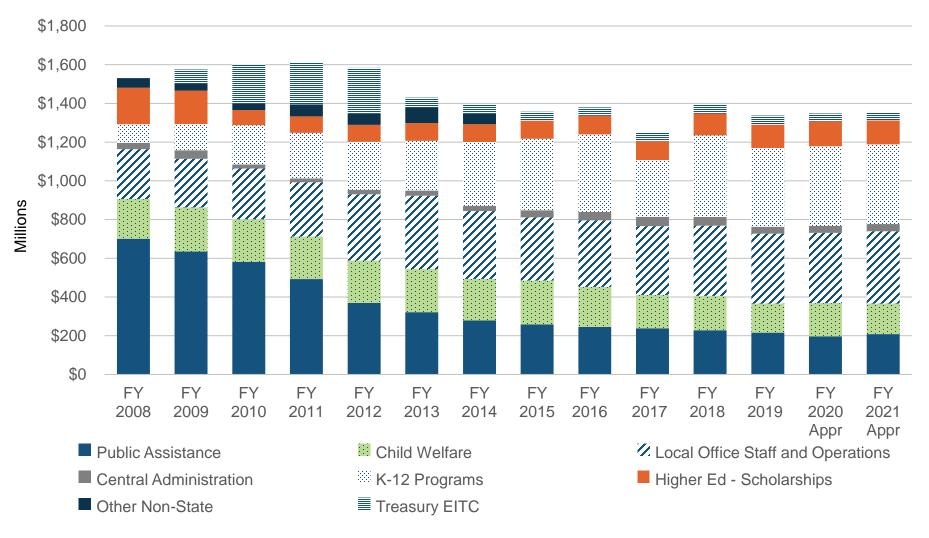
Overview of TANF Funding



Note: Projected TANF year-end balance for FY 2020-21 is \$5.4 M.

Overview of Statewide TANF and TANF MOE Funding

Since FY 2007-08, TANF spending on public assistance has declined by **\$492.5 million**, or **70.3%**. Those funds have either been redirected to other programs (e.g., local staff and scholarships) or the state has been able to identify additional sources of TANF MOE (e.g., K-12, EITC).



House Fiscal Agency 18 December 2020

Public Assistance Programs

Public Assistance Programs

Major programs include:

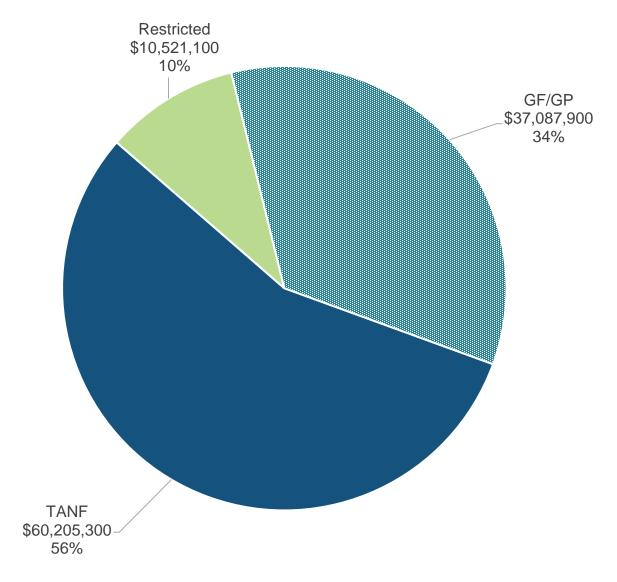
- Family Independence Program: Cash assistance to lowincome households
- Food Assistance Program: Supports food purchases of eligible low-income households
- State Disability Assistance: Cash assistance for disabled adults who are unable to work
- State Emergency Relief programs: Emergency assistance to provide energy, shelter, and other financial supports to lowincome households

Family Independence Program (FIP)

- Cash assistance to low-income households with dependent children to help with basic subsistence needs (housing, utilities, clothing)
- FIP group must meet income and asset eligibility requirements: a family of three must not have a monthly income above \$815, or \$9,780 annually; as of December 2019, a group must not have financial assets of more than \$15,000
- Federal TANF law provides funds and maintenance of effort requirements, establishes work requirements, and sets 60-month lifetime time limit (with exceptions) for TANF recipients
- Michigan has discretion to set benefit levels and eligibility requirements and to define activities to meet work requirements within federal guidelines
- Program changes to help Michigan meet federal work requirements:
 - Additional GF/GP not counted towards MOE requirements used to finance some benefits; recipients of state-funded benefits do not count toward state's work participation rate
 - Increased earned income disregard for benefit amount and case closure

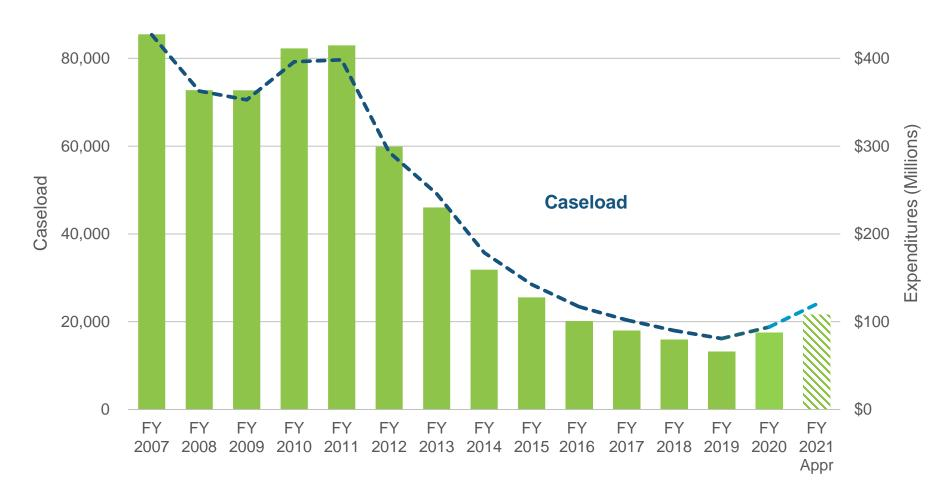
FY 2020-21 FIP Funding Sources

56% of the **\$107.8** million FIP program budget is funded by federal TANF funding.



Family Independence Program (FIP) Expenditures

Expenditures for FIP have declined markedly (79% in the last decade) due to both policy changes, including imposition of lifetime time limits, and economic conditions. The ongoing COVID-19 pandemic has resulted in recent caseload increases.

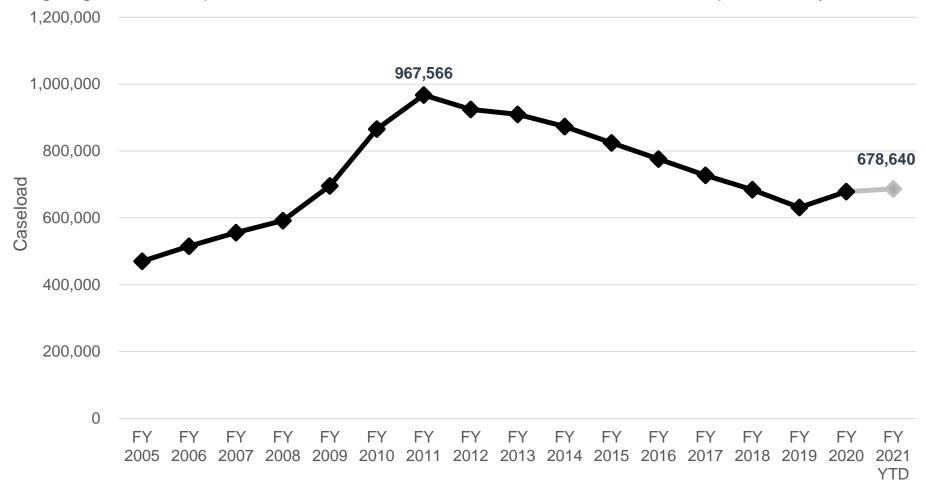


Food Assistance Program (FAP)

- Federally funded program that supplements food purchase power of low-income individuals and families
- Benefit amount is calculated through federal formula and can be used to purchase eligible food from authorized retailers or approved meal providers
- Eligibility:
 - Groups must meet income requirements: generally groups with gross incomes below 200% of federal poverty guidelines—annual income of not more than \$43,440 for family of three
 - Beginning December 1, 2019, groups must not have more than \$15,000 in countable assets – excluding vehicles, which are exempt
- Benefit payments are 100% federal funds, with 50% federal match for administrative costs
- Michigan administers program based on federal guidelines, with limited state flexibility

Food Assistance Program Caseload Trends

Despite experiencing a decline of **29.9%** from a peak level in FY 2010-11, the FAP caseload has increased **64.5%** since FY 2003-04. Caseload declines in recent years are due to changes in policy, such as a new countable asset test, and an improving state economy. The ongoing COVID-19 pandemic has resulted in caseload increases over the past fiscal year.



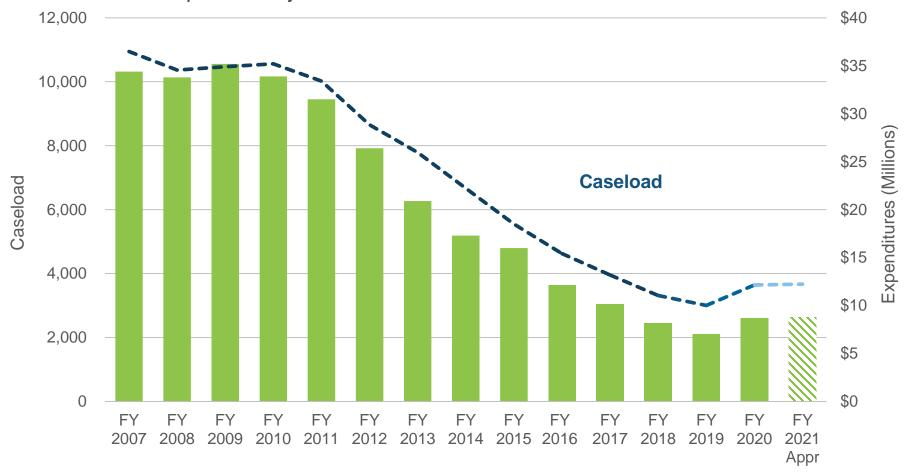
House Fiscal Agency 25 December 2020

State Disability Assistance (SDA)

- Cash assistance to disabled adults who are permanently or temporarily unable to work
- Established in FY 1991-92 after state General Assistance program was eliminated
- 100% state-funded program; both GF/GP and restricted revenues
- SDA group must meet income and asset eligibility requirements: single adult must not have monthly income above \$600, or \$7,200 annually; as of December 2019, a group must not have financial assets of more than \$15,000
- New cases after October 1, 2011 can receive up to the maximum monthly benefit of \$200 for a single adult and \$315 for a adult with a spouse. The monthly maximum payment for cases opened before October 1, 2011 is \$269 for a single adult and \$423 for an adult with a spouse
- Payment levels are higher for those in special living arrangements (e.g., adult foster care, homes for the aged)

State Disability Assistance Caseload and Spending Trends

Expenditures for SDA have been declining steadily since FY 2008-09, partly due to increases in federal Social Security Income (SSI) approvals. Earlier federal approvals help certain individuals move more quickly into the federal program and thus shortens the time period they receive state SDA benefits. The ongoing COVID-19 pandemic has resulted in caseload increases over the past fiscal year.



State Emergency Relief Program (SER)

- Assists applicants with safe, affordable housing and other essential needs when an emergency arises due to factors or conditions beyond their control
- For non-energy services, family of three must meet income requirement of having countable monthly income of not more than \$625 for other SER assistance (below \$2,598 for energy-related services); monthly income above "need standard" must make a co-payment equal to the amount income exceeds the need standard
- As of December 2019, the protected asset disregard when computing required co-pay to resolve SER emergencies is \$15,000
- For energy services, family group must meet income requirements of having income of 150% of federal poverty guidelines (equal to an annual gross income of around \$30,896 for a family of three)

FY 2020-21 Emergency Services Appropriations

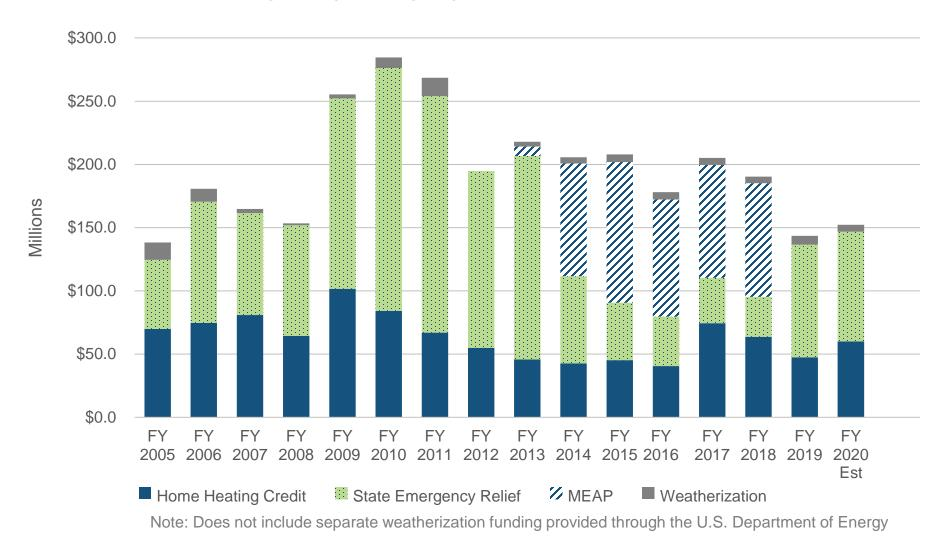
- State Emergency Relief (SER) Program: \$55.8 million Gross
 - Local Office Emergency Services allocations (rent/moving expenses, housing payments and repairs, non-energy utility assistance): **\$8.8 million**
 - Salvation Army Homeless Shelter contract: \$23.3 million
 - Indigent Burials/Unclaimed Bodies: \$4.4 million
 - Multicultural contracts (Arab Chaldean Council, ACCESS, Chaldean Community Foundation, Jewish Federation, Michigan Inter-Tribal Council, Vietnam Veterans, Hispanic/Latino Commission in Department of Civil Rights) and one-time programs: \$17.3 million
 - Food Bank Council of Michigan: \$2.0 million

Energy Assistance Programs (includes administration costs): \$206.0 million

- Human Services receives approximately \$162.0 million annually in federal Low-Income
 Home Energy Assistance Program (LIHEAP) block grant funding of which 10.0% is used for
 administration
- In FY 2020-21, LIHEAP line item is appropriated \$175.0 million Gross funding to allow expenditure of prior year carry forward funding and any additional federal LIHEAP funding the state might receive; line item includes funding for the "Heat and Eat" program
- FY 2013-14 legislature passed new surcharge on electric meters to collect \$50.0 million through Low-Income Energy Assistance Fund (LIEAF); funding is appropriated in Michigan Energy Assistance Program (MEAP) line item

Energy Assistance Expenditures

Federal LIHEAP funding primarily supports four programs: Home Heating Credit, State Emergency Relief, Michigan Energy Assistance Program (MEAP), and Weatherization. Beginning in FY 2018-19, federal LIHEAP funding for MEAP is classified as State Emergency Relief to meet federal requirements. Additionally, the CARES Act allocated an additional \$35.1 in federal LIHEAP funding during the ongoing COVID-19 pandemic.



House Fiscal Agency 30 December 2020

Child Welfare Programs

Child Welfare and Family Services Programs

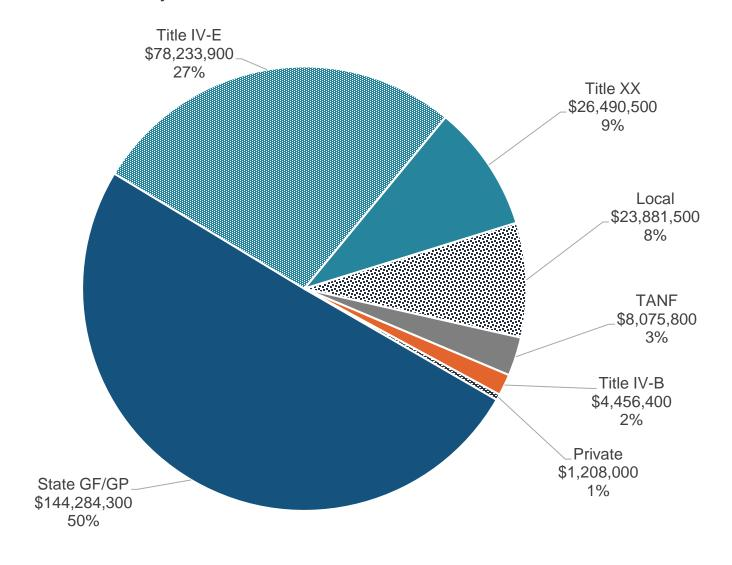
- Children's Foster Care: Placement and supervision of children who can not remain in their own homes due to abuse, neglect, or other emergency
- Child Care Fund: Collaborative effort between DHHS and counties to finance programs serving delinquent, neglected, and/or abused youth
- Adoption Subsidy: Financial support and medical subsidies to adoptive families of children with special needs
- Family Preservation and Prevention Services: Programs aimed at assisting families through in-home services with the goal of preventing an out-of-home placement or to accelerate reunification

Children's Foster Care

- Provides placement/supervision of children who cannot remain in their own homes due to one or more of the following:
 - Family inability/unwillingness to provide minimal care/supervision
 - Safety concerns brought on by serious abuse or neglect
 - Termination of parental rights
- Federal TANF law requires states to administer a foster care program
- Statute requires state support for court-ordered foster care placements
- Foster care line item supports court wards eligible for federal funds and state wards (other court ward cases are funded through the Child Care Fund)
- Federal Title IV-E funds meet about 64% of out-of-home placement costs for children that meet former AFDC eligibility requirements and other federal requirements
- State sets foster care payment rates for foster families, child care institutions, and child placing agencies
- Standard per diem family foster care rates are between \$17 and \$21, depending on age and living situation; higher rates for special needs and residential care
- Beginning in FY 2018-19, because of a federal court decision, state is required to issue foster care maintenance payments to unlicensed relative caregivers (D.O. v. Glisson)

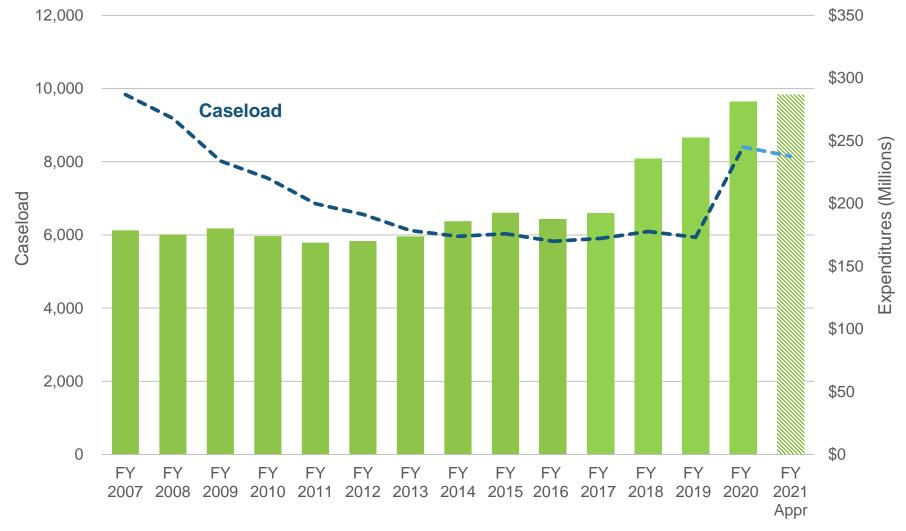
FY 2020-21 Foster Care Funding Sources

In FY 2020-21, over **50**% of the **\$286.6 million** for the foster care program is funded by GF/GP, while **41**% is funded by federal revenue.



Foster Care Caseload and Spending Trends

Foster care costs have been increasing since FY 2008-09 even though caseloads have been declining, partly due to increasing private child placing agencies' administrative rates to help meet staffing requirements of the Children's Rights settlement agreement. In FY 2020, caseloads and costs increased due to requirement to pay unlicensed relative providers family foster care rates.



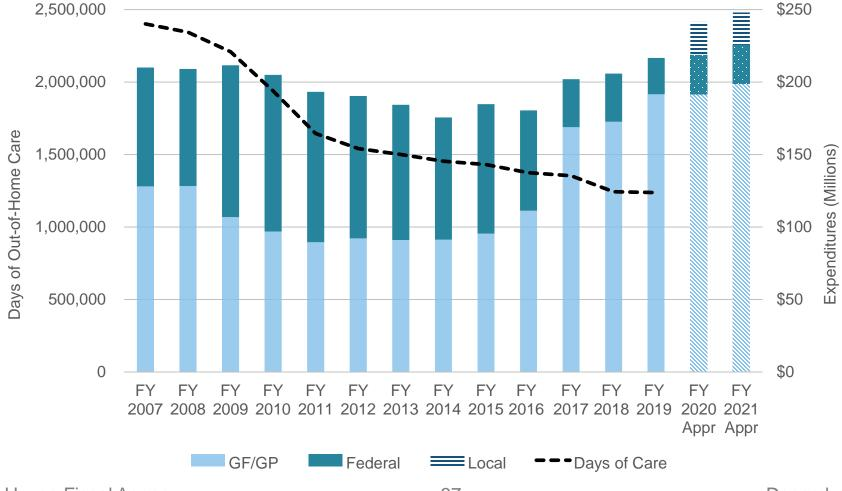
House Fiscal Agency 35 December 2020

Child Care Fund (CCF)

- Provides for care and treatment of delinquent, neglected, and/or abused children
- Cases involve youth that are court wards, court-supervised, and not eligible for federal Title IV-E funding
- Statute requires state support for court-ordered foster care placements
- Child Care Fund reimburses counties for 50% of their eligible costs incurred in providing services to court wards; 2018 PA 22 requires that the state be the first payor for children placed with DHHS and counties be the first payor for children not placed with DHHS
- State-established foster care payment rates for foster families, child care institutions, and child placing agencies also apply, in general, to Child Care Fund placements
- Under a Memorandum of Understanding, Wayne County assumed responsibility for providing all juvenile justice services in the county and is responsible for rate setting in this area

Child Care Fund Caseload and Spending Trends

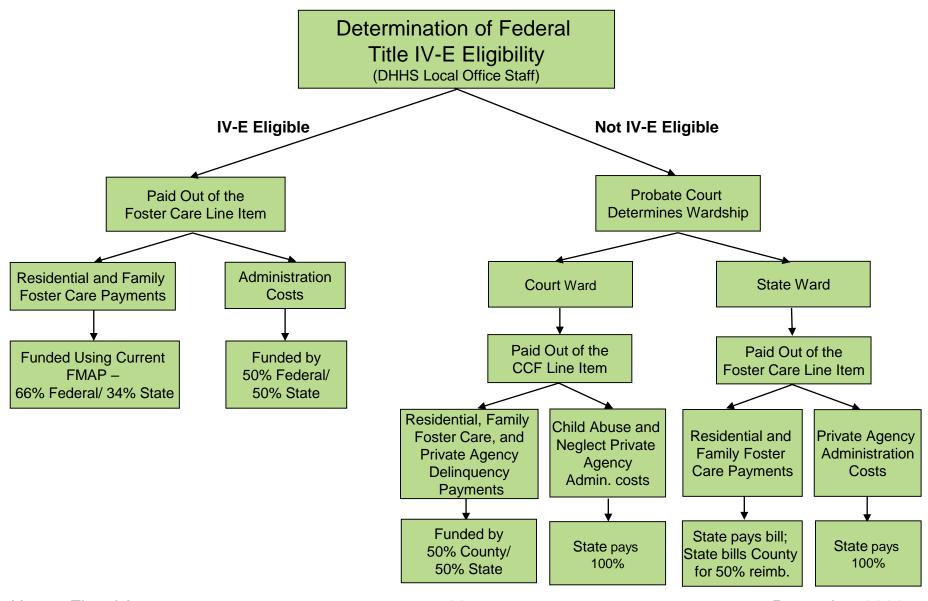
Days of care are decreasing partly because of policy and program changes and improvements implemented in response to the federal Children's Rights settlement agreement. GF/GP funding was increased beginning in FY 2015-16 because of a federal requirement that TANF funding could no longer be used for juveniles placed in the homes of parents or relatives. In FY 2019-20, a statutory change required state to be first payor for certain juvenile cases, thus local funding for state reimbursement also funds the program.



House Fiscal Agency 37 December 2020

Child Welfare Funding Determination

Case funding determination after Probate Court has ordered child removed from home



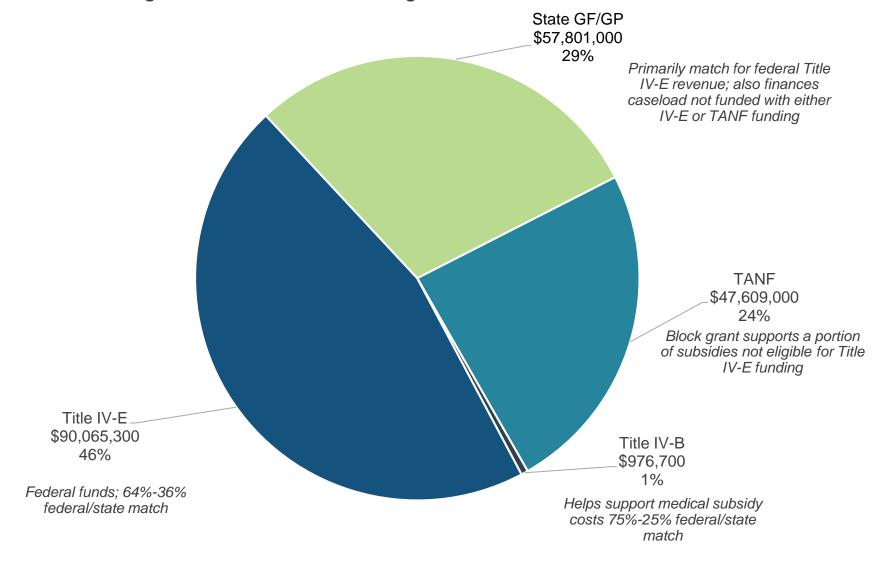
House Fiscal Agency 38 December 2020

Adoption Subsidy Program

- Helps address financial barriers to adopting eligible foster children with special needs by providing financial and medical support subsidies to adoptive families
 - Cash subsidies provide for basic support and care
 - Medical subsidies help support necessary treatment for pre-existing physical, mental, or emotional condition
- Federal TANF law requires states to administer adoption subsidy program and forbids states from using a means test as an eligibility factor
- Child must
 - Be AFDC or SSI-eligible
 - Have "special needs" (medical/mental health needs, age three or older, part of sibling group, relative adoption) as defined by the state
- Written adoption assistance agreement must be entered prior to finalizing adoption
- States may use income to determine payment level (Michigan does not exercise this option—adoption subsidies reflect full foster care rates, however, through the negotiation process, adoptive parents are permitted to accept subsidy amounts below the standard foster care rate)

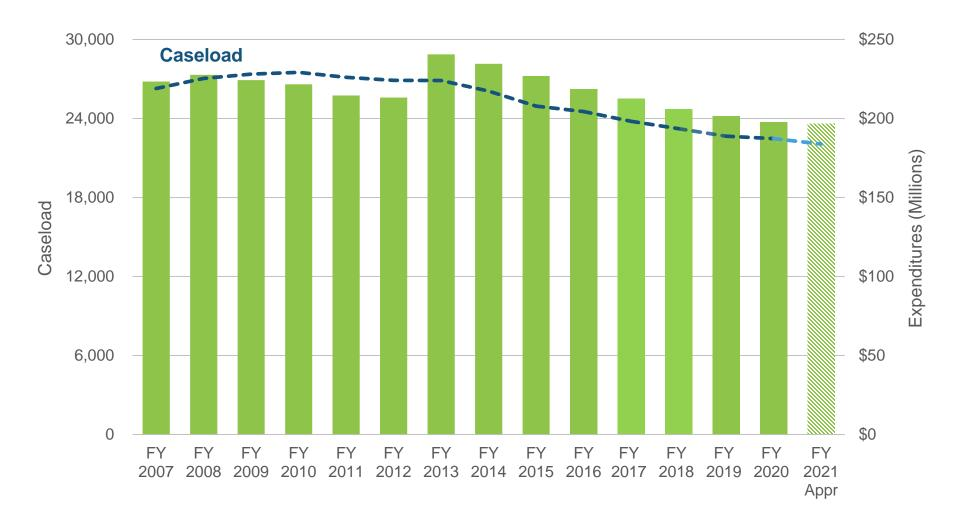
FY 2020-21 Adoption Subsidy Funding Sources

71% of the **\$196.5** million adoption subsidy program funding is funded by federal revenue, including TANF and other federal grants.



Adoption Subsidy Caseload and Spending Trends

Adoption subsidy costs increased in FY 2012-13 partly as a result of increasing adoption subsidy per diem by \$3 for all cases. Average monthly adoption subsidy payment is \$730.



House Fiscal Agency 41 December 2020

Juvenile Justice Programs

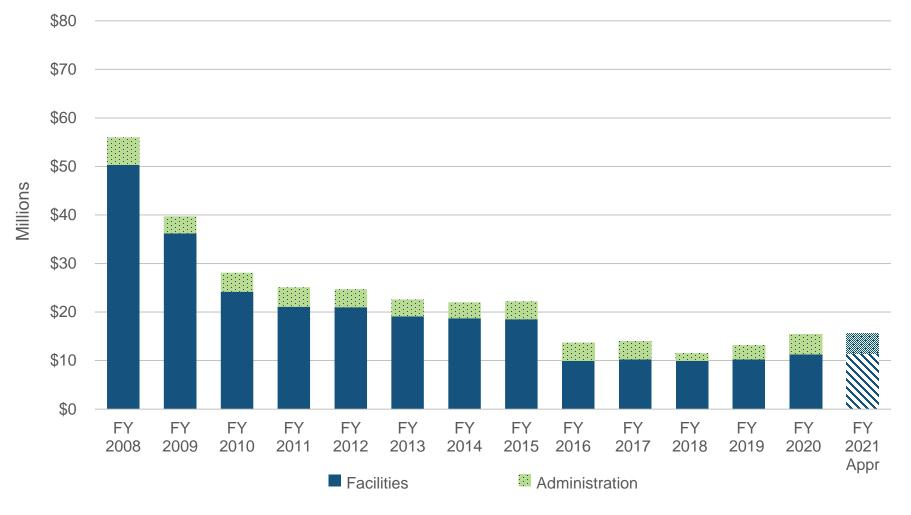
Juvenile Justice Services

- Bureau of Juvenile Justice provides for care and supervision of state wards age
 12 to age 21 referred to DHHS by the courts due to delinquency
- Major responsibilities:
 - Juvenile Justice grant administration and distribution
 - DHHS-operated (public) residential facilities
 - Shawono Center Secure treatment facility located in Grayling and has a capacity for 40 youth; offers general and specialized treatment for males who are sex offenders, have addictions and substance use disorders, have general criminal offenses, and are delinquent
 - Bay Pines Center Secure treatment facility located in Escanaba and is licensed for up to 45 youth; houses both male and female youth in segregated quarters; offers specialized treatment programs for youth adjudicated for criminal offenses
- Recent DHHS-operated facility closures:
 - FY 2009-10 Nokomis Challenge Center and two remaining community juvenile justice centers
 - FY 2015-16 W.J. Maxey Training School on October 15, 2015

Note: Private residential facilities for delinquency and abuse/neglect cases are funded in Foster Care Payments and Child Care Fund line items.

Juvenile Justice Operations Expenditures

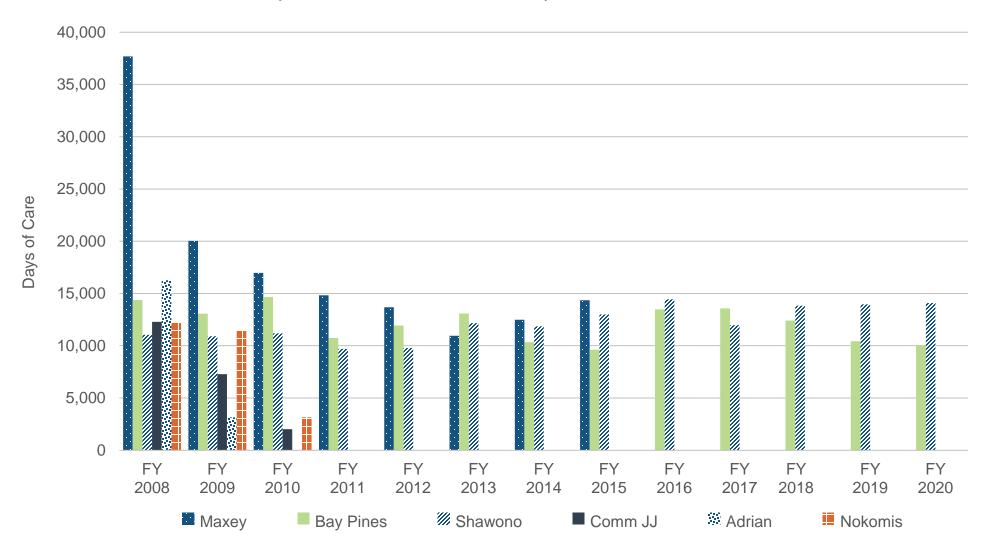
State juvenile justice operations costs have decreased steadily since FY 2006-07 due to the implementation of community-based diversion programming in many counties and the closure of several state-operated residential facilities. Some of these reduced costs have been shifted to payments to locals through the child care fund.



House Fiscal Agency 44 December 2020

Facility Days of Care

State facility days of care have decreased steadily since FY 2007-08 due to the implementation of community-based diversion programming and the closure of Nokomis, Adrian, and community residential facilities. Maxey was closed in FY 2015-16.



House Fiscal Agency 45 December 2020

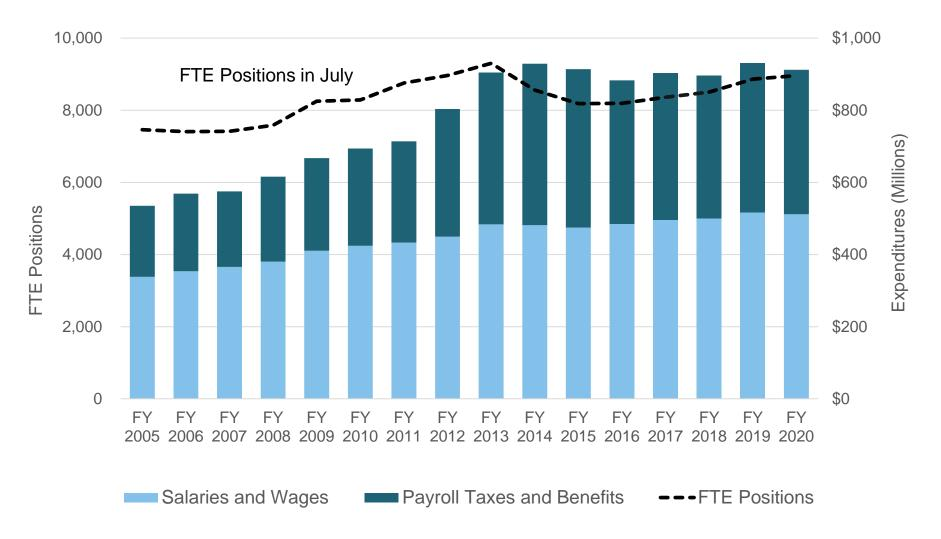
Field Operations and Local Office Staff

Local Office Staff Spending

- DHHS has 112 local and district Human Services offices across the state which are responsible for processing public assistance applications (including Medicaid and Child Development and Care) and monitoring case files, overseeing foster care and protective services cases, and administering other Human Services programs.
- In FY 2019-20, local office staff costs accounted for 16% of the Human Services portion of the DHHS budget and included 8,961.5 FTE positions. The number of FTE positions in local offices started to decline in early 2002 as a result of an early retirement incentive. FTE positions began to increase again in 2008.
- Settlement of a lawsuit brought against Michigan by the non-profit advocacy group Children's Rights requires reductions in caseload-to-worker ratios for various categories of child welfare workers. These requirements have contributed significantly to recent staffing increases.
- Fringe benefit costs increased \$45.0 million in FY 2011-12 as a result of prefunding retiree health, dental, and vision benefits known as Other Post-Employment Benefits (OPEB). Retirement costs increased an additional \$50.0 million during FY 2012-13.

Field Staff Spending and FTE Positions

Field staff payroll taxes and benefits increased over **48**% since FY 2010-11 due mainly to increased retirement liabilities, while employee salary and wages increased by **19**% in that same time period.



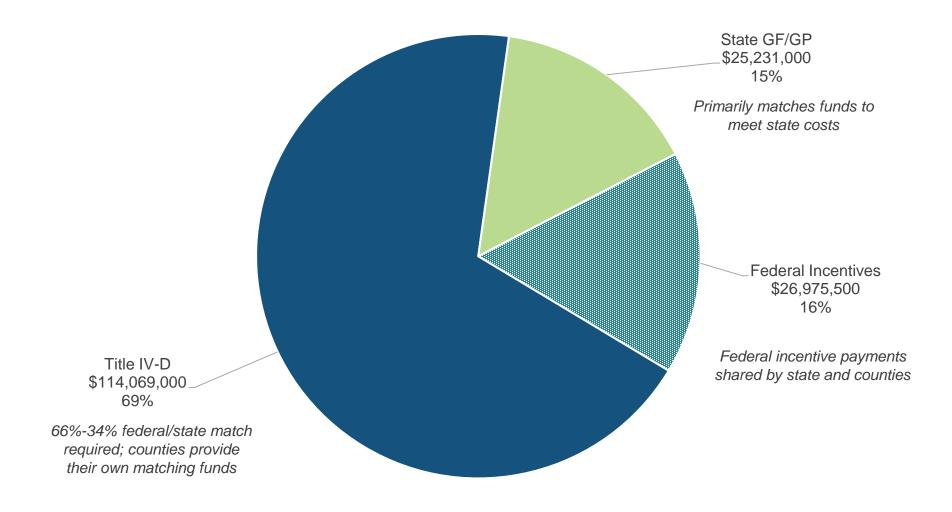
House Fiscal Agency 48 December 2020

Child Support Enforcement (CSE)

- CSE Program creates a process to
 - Locate absent parents
 - Establish paternity
 - Establish, review, and modify support orders
 - Enforce support orders
 - Collect and distribute child support
- Federal TANF law requires states to administer a Child Support Enforcement program and provides partial funding
- Office of Child Support administers program in accordance with federal guidelines and contracts with prosecuting attorneys and Friends of the Court
- FIP family groups are required to assign child support to the state for enforcement unless "good cause" exists; any family may request these services
- o Federal law
 - Specifies mandatory enforcement techniques
 - Requires participation by TANF families
 - Requires same services be provided to non-TANF families for \$35 application fee;
 Michigan does not impose this fee on clients
- In FY 2018-19, approximately \$1.3 billion of child support was collected and disbursed to families

FY 2020-21 Child Support Enforcement Funding Sources

Over **85%** of the **\$166.3 million** for the Child Support Enforcement Program is funded by federal revenue, the majority of which requires a **34%** GF/GP state match.



For more information about the Health and Human Services budget:

HFA Resources

http://www.house.mi.gov/hfa/HealthandHumanServices.asp

Contact Information

Child Welfare Services, Child Support Enforcement, Community Service, Juvenile Justice

Viola Bay Wild Senior Fiscal Analyst vwild@house.mi.gov

Public Assistance, Field Operations, Disability Determination Kent Dell

Fiscal Analyst

kdell@house.mi.gov

HFA Phone: (517) 373-8080