NATURAL RESOURCES APPROPRIATIONS DECISION DOCUMENT

FY 2022-23

Comparison of Current Law, Executive Recommendation, House Bill, Senate Bill, and Public Act

House Fiscal Agency Mary Ann Cleary, Director Austin Scott, Fiscal Analyst 373-8080

House Appropriations Subcommittee on Natural Resources

Rep. Sue Allor, Chair

Rep. Timothy Beson, Majority Vice-Chair

Rep. Steve Marino

Rep. Matt Maddock

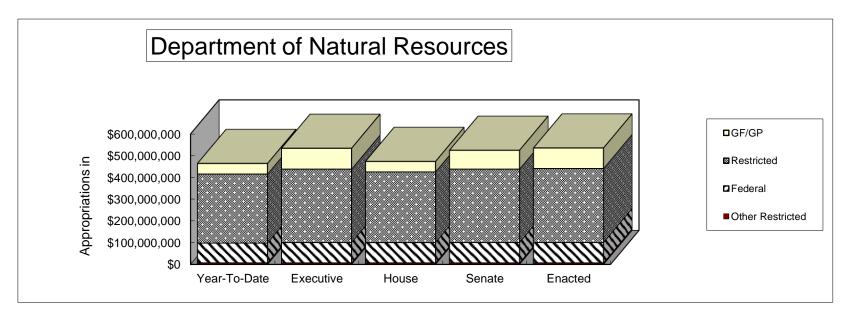
Rep. Ken Borton

Rep. Rachel Hood, Minority Vice-Chair

Rep. Cynthia Johnson

Analyst: Austin Scott Phone: 517-373-8080

	Current		Department of Natura	I Resources	
	Year		Next year appro	priations	
	Appropriations	EXECUTIVE	HOUSE	SENATE	ENACTED
FTE - Unclassified	6.0	6.0	6.0	6.0	6.0
FTE - Classified	2,354.9	2,412.8	2,354.9	2,354.9	2,412.8
Gross	\$464,341,400	\$534,152,200	\$473,558,000	\$524,890,800	\$535,482,800
IDG/IDT	203,100	203,100	203,100	203,100	203,100
Adj. Gross	\$464,138,300	\$533,949,100	\$473,354,900	\$524,687,700	\$535,279,700
Federal	91,291,300	93,630,000	93,499,900	93,630,000	93,630,000
Local	0	0	0	0	0
Private	7,039,200	7,039,200	7,039,200	7,039,200	7,039,200
Restricted	317,195,300	337,504,200	324,735,900	337,504,200	340,206,500
GF/GP	\$48,612,500	\$95,775,700	\$48,079,900	\$86,514,300	\$94,404,000



Note: Other Restricted includes IDGs, Local, and Private funding

House	D	EPARTM	IENT OF	NATURAL	RESOUR	CES	
FISCAL	Analyst: Austin Scott			Chang	es from Year-To-l	Date	
AGENCY		Funding Source	YEAR-TO- DATE	EXECUTIVE	HOUSE	SENATE	ENACTED
DEPARTMENTAL ADMINISTRATION AND SUF 1. Unclassified Salaries		FTEs Gross Restricted	6.0 \$853,700 853,700	0.0 \$46,800 46,800	0.0 \$46,800 46,800	0.0 \$46,800 46,800	0.0 \$46,800 46,800
A. Economics		Gross Restricted		\$46,800 46,800	\$46,800 46,800	\$46,800 46,800	\$46,800 46,800
B.		FTEs Gross Restricted		0.0 \$0 0	0.0 \$0 0	0.0 \$0 0	0.0 \$0 0
LINE ITEM SUBTOTAL		FTEs Gross Restricted		6.0 \$900,500 900,500	6.0 \$900,500 900,500	6.0 \$900,500 900,500	6.0 \$900,500 900,500
2. Accounting Service Center		Gross Restricted GF/GP	\$1,555,100 1,362,500 \$192,600	(\$50,000) 0 (\$50,000)	(\$50,000) 0 (\$50,000)	(\$50,000) 0 (\$50,000)	(\$50,000) 0 (\$50,000)
A. Technical: Executive transfers funding for Center to Finance & Operations	rom Accounting Service	Gross Restricted GF/GP		(\$50,000) 0 (\$50,000)	(\$50,000) 0 (\$50,000)	(\$50,000) 0 (\$50,000)	(\$50,000) 0 (\$50,000)
LINE ITEM SUBTOTAL		Gross Restricted GF/GP		\$1,505,100 1,362,500 \$142,600	\$1,505,100 1,362,500 \$142,600	\$1,505,100 1,362,500 \$142,600	\$1,505,100 1,362,500 \$142,600
3. Executive Direction		FTEs Gross Restricted GF/GP	11.6 \$2,278,800 2,006,400 \$272,400	0.0 \$29,100 25,600 \$3,500	0.0 \$29,100 25,600 \$3,500	0.0 \$29,100 25,600 \$3,500	0.0 \$29,100 25,600 \$3,500
A. Economics		Gross Restricted GF/GP		\$29,100 25,600 \$3,500	\$29,100 25,600 \$3,500	\$29,100 25,600 \$3,500	\$29,100 25,600 \$3,500
В.		Gross Restricted		\$0 0	\$0	\$0 O	\$0 0

House	D	EPARTI	MENT OF I	NATURAL	RESOUR	CES	
FISCAL	Analyst: Austin Scott			Chang	ges from Year-To-	Date	
AGENCY	I dildilig	YEAR-TO- DATE	EXECUTIVE	HOUSE	SENATE	ENACTED	
LINE ITEM SUBTOTAL		FTEs		11.6	11.6	11.6	11.6
LINE ITEM CODICIAL		Gross		\$2,307,900	\$2,307,900	\$2,307,900	\$2,307,900
		Restricted GF/GP		2,032,000 \$275,900	2,032,000 \$275,900	2,032,000 \$275,900	2,032,000 \$275,900
4. Finance and Operations		FTEs	105.5	0.0	0.0	0.0	0.0
		Gross	\$17,214,300	\$354,500	\$353,600	\$354,500	\$354,500
		IDG Federal	203,100 356,900	0 8,500	0 8,500	0 8,500	8,500
		Restricted	15,631,500	269,300	268,400	269,300	269,300
		GF/GP	\$1,022,800	\$76,700	\$76,700	\$76,700	\$76,700
A. Economics		FTEs		0.0	0.0	0.0	0.0
		Gross		\$303,600	\$303,600	\$303,600	\$303,600
		IDG		0	0	0	0 500
		Federal Restricted		8,500 268,400	8,500 268,400	8,500 268,400	8,500 268,400
		GF/GP		\$26,700	\$26,700	\$26,700	\$26,700
B. Technical: Executive transfers funding	g from Accounting Service	FTEs		0.0	0.0	0.0	0.0
Center to Finance & Operations		Gross		\$50,000	\$50,000	\$50,000	\$50,000
		IDG		0	0	0	0
		Federal Restricted		0	0	0	0
		GF/GP		\$50,000	\$50,000	\$50,000	\$50,000
C. Increase: Executive adds funding for	pay increases to short-term	FTEs		0.0	0.0	0.0	0.0
employees.		Gross		\$900	\$0	\$900	\$900
		IDG Federal		0	0	0	0
		Restricted		900	0 0	900	900 900
		GF/GP		\$0	\$0	\$0	\$0
LINE ITEM SUBTOTAL		FTEs		105.5	105.5	105.5	105.5
		Gross		\$17,568,800 \$203,400	\$17,567,900	\$17,568,800	\$17,568,800 \$202,400
		IDG Federal		\$203,100 365,400	\$203,100 365,400	\$203,100 365,400	\$203,100 365,400
		Restricted		15,900,800	15,899,900	15,900,800	15,900,800

FI\$CAL AGENCY

FI\$CAL	Analyst: Austin Scott			Chang	es from Year-To-D	Date	
AGENCY		Funding Source	YEAR-TO- DATE	EXECUTIVE	HOUSE	SENATE	\$1,099,500 \$0 0 \$0 0 \$5,003,600 5,003,600
·		GF/GP		\$1,099,500	\$1,099,500	\$1,099,500	\$1,099,500
5. Gifts and Pass-Through Transactions		Gross	\$5,003,600	\$0	\$0	\$0	\$0
		Private	5,003,600	0	0	0	0
A.		Gross		\$0	\$0	\$0	\$0
		Private		0	0	0	0
LINE ITEM SUBTOTAL		Gross		\$5,003,600	\$5,003,600	\$5,003,600	\$5,003,600
		Private		5,003,600	5,003,600	5,003,600	5,003,600
6. Legal Services		FTEs	4.0	0.0	0.0	0.0	
		Gross	\$675,300	\$18,200	\$18,200	\$18,200	·
		Restricted	581,800	15,400	15,400	15,400	15,400
		GF/GP	\$93,500	\$2,800	\$2,800	\$2,800	\$2,800
A. Economics		Gross		\$18,200	\$18,200	\$18,200	\$18,200
		Restricted		15,400	15,400	15,400	15,400
		GF/GP		\$2,800	\$2,800	\$2,800	\$2,800
LINE ITEM SUBTOTAL		FTEs		4.0	4.0	4.0	4.0
		Gross		\$693,500	\$693,500	\$693,500	\$693,500
		Restricted		597,200	597,200	597,200	597,200
		GF/GP		\$96,300	\$96,300	\$96,300	\$96,300
7. Minerals Management		FTEs	20.0	0.0	0.0	0.0	0.0
goa		Gross	\$2,977,700	\$54,500	\$54,000	\$54,500	\$54,500
		Restricted	2,977,700	54,500	54,000	54,500	54,500
A. Economics		FTEs		0.0	0.0	0.0	0.0
		Gross		\$54,000	\$54,000	\$54,000	\$54,000
		Restricted		54,000	54,000	54,000	54,000
B. Increase: Executive adds funding for pay inc	creases to short-term	Gross		\$500	\$0	\$500	\$500
employees.		Restricted		500	0	500	500
LINE ITEM SUBTOTAL		FTEs		20.0	20.0	20.0	20.0



Analyst: Austin Scott			Chan	Changes from Year-To-Date								
	Funding Source	YEAR-TO- DATE	EXECUTIVE	EXECUTIVE HOUSE SENATE								
	Gross Restricted		\$3,032,200 3,032,200	\$3,031,700 3,031,700	\$3,032,200 3,032,200	\$3,032,200 3,032,200						

D	EPARTM	IENT OF I	NATURAL	RESOURC	CES	
Analyst: Austin Scott			Chang	Changes from Year-To-Date		
Funding Source		YEAR-TO- DATE	EXECUTIVE	HOUSE	SENATE	ENACTED
	Gross	\$77,100	\$0	\$0	\$0	\$0
	Restricted	· · · · · · · · · · · · · · · · · · ·	0	0	0	\$0
	GF/GP	\$27,800	\$0	\$0	\$0	\$0
	Gross		\$0	\$0	\$0	\$0
	Restricted		0	0	0	0
	Gross		\$77,100	\$77,100	\$77,100	\$77,100
	Restricted		49,300	49,300	49,300	\$49,300
	GF/GP		\$27,800	\$27,800	\$27,800	\$27,800
	Gross	\$4,225,300	\$109,000	\$109,000	\$109,000	\$109,000
	Restricted	2,281,800	54,200	54,200	54,200	54,200
	GF/GP	\$1,943,500	\$54,800	\$54,800	\$54,800	\$54,800
	Gross		\$109,000	\$109,000	\$109,000	\$109,000
	Restricted		54,200	54,200	54,200	54,200
	GF/GP		\$54,800	\$54,800	\$54,800	\$54,800
	Gross		\$0	\$0	\$0	\$0
	Restricted		0	0	0	0
	GF/GP		\$0	\$0	\$0	\$0
	Gross		\$4,334,300	\$4,334,300	\$4,334,300	\$4,334,300
	Restricted		2,336,000	2,336,000	2,336,000	2,336,000
	GF/GP		\$1,998,300	\$1,998,300	\$1,998,300	\$1,998,300
	Analyst: Austin Scott	Analyst: Austin Scott Funding Source Gross Restricted GF/GP Gross Restricted GF/GP	Analyst: Austin Scott Funding Source Gross \$77,100 Restricted 49,300 GF/GP \$27,800 Gross Restricted GF/GP Gross Restricted GF/GP	Funding Source	Changes from Year-To-Indept	Funding Source

House		DEPARTM	IENT OF	NATURAL	RESOUR	CES	
FI\$CAL	Analyst: Austin Sc	ott		Chan	ges from Year-To-	-Date	
AGENCY		Funding Source	YEAR-TO- DATE	EXECUTIVE	HOUSE	SENATE	ENACTED
DEPARTMENT ADMINISTRATION AND SUF	PPORT SUBTOTAL	FTEs Gross IDG Federal Private Restricted GF/GP		147.1 \$35,423,000 203,100 365,400 5,003,600 26,210,500 \$3,640,400	147.1 \$35,421,600 203,100 365,400 5,003,600 26,209,100 \$3,640,400	147.1 \$35,423,000 203,100 365,400 5,003,600 26,210,500 \$3,640,400	147.1 \$35,423,000 203,100 365,400 5,003,600 26,210,500 \$3,640,400
DEPARMENT INITIATIVES 1. Great Lakes Restoration Initiative		FTEs Gross Federal	0.0 \$2,905,300 2,905,300	0.0 \$0 0	0.0 \$0 0	0.0 \$0 0	0.0 \$0 0
A.		FTEs Gross Federal		0.0 \$0 0	0.0 \$0 0	0.0 \$0 0	0.0 \$0 0
LINE ITEM SUBTOTAL		Gross Federal FTEs		\$2,905,300 2,905,300 0.0	\$2,905,300 2,905,300 0.0	\$2,905,300 2,905,300 0.0	\$2,905,300 2,905,300 0.0
2. Invasive Species Prevention and Contr	ol	FTE Gross GF/GP	13.0 \$5,085,100 \$5,085,100	0.0 \$16,500 \$16,500	0.0 \$16,500 \$16,500	0.0 \$16,500 \$16,500	0.0 \$16,500 \$16,500
A. Economics		Gross GF/GP		\$16,500 \$16,500	\$16,500 \$16,500	\$16,500 \$16,500	\$16,500 \$16,500
LINE ITEM SUBTOTAL		FTE Gross GF/GP		13.0 \$5,101,600 5,101,600	13.0 \$5,101,600 5,101,600	13.0 \$5,101,600 5,101,600	13.0 \$5,101,600 5,101,600
DEPARMENT INITIATIVES SUBTOTAL		FTE Gross Federal GF/GP		13.0 8,006,900 2,905,300 5,101,600	13.0 8,006,900 2,905,300 5,101,600	13.0 8,006,900 2,905,300 5,101,600	13.0 8,006,900 2,905,300 5,101,600
COMMUNICATIONS AND CUSTOMER SER 1. Marketing and Outreach	VICE	FTEs	80.8	0.0	0.0	0.0	0.0

	FISCAL	Analyst: Austin Scott			Change	es from Year-To-D	Date	
	AGENCY		Funding Source	YEAR-TO- DATE	EXECUTIVE	HOUSE	SENATE	ENACTED
			Gross	\$14,705,400	\$821,000	\$540,300	\$821,000	\$821,000
			Federal	1,721,600	83,800	18,400	83,800	83,800
			Restricted	12,682,400	730,800	515,500	730,800	730,800
			GF/GP	\$301,400	\$6,400	\$6,400	\$6,400	\$6,400
A.	Economics		FTEs		0.0	0.0	0.0	0.0
			Gross		\$242,500	\$242,500	\$242,500	\$242,500
			Federal		18,400	18,400	18,400	18,400
			Restricted		217,700	217,700	217,700	217,700
			GF/GP		\$6,400	\$6,400	\$6,400	\$6,400
В.	Decrease: Executive reduces funding to align	approprition with available	FTEs		0.0	0.0	0.0	0.0
	revenue.	· approprimer min aranasis	Gross		(\$52,200)	(\$52,200)	(\$52,200)	(\$52,200)
			Federal		0	0	0	0
			Restricted		(52,200)	(52,200)	(52,200)	(52,200)
			GF/GP		\$0	\$0	\$0	\$0
C.	Technical: Executive decreases Game &	Fish Protection funding	FTEs		0.0	0.0	0.0	0.0
	and increases Snowmobile Trail Improver	_	Gross		\$0	\$0	\$0	\$0
	MiConnect Outdoors maintenance, net ze	<u> </u>	Federal		0	0	0	0
		G	Restricted		0	0	0	0
			GF/GP		\$0	\$0	\$0	\$0
D.	Increase: Executive increases Game & F	Fish Protection funding for	FTEs		0.0	0.0	0.0	0.0
	MiConnect Outdoors credit card processing	•	Gross		\$300,000	\$300,000	\$300,000	\$300,000
	·		Federal		0	0	0	0
			Restricted		300,000	300,000	300,000	300,000
			GF/GP		\$0	\$0	\$0	\$0
E.	Increase: Executive increases Game & F	Fish Protection funding for	FTEs		0.0	0.0	0.0	0.0
	MiConnect Outdoors maintenance & supp	<u> </u>	Gross		\$50,000	\$50,000	\$50,000	\$50,000
			Federal		0	0	0	0
			Restricted		50,000	50,000	50,000	50,000
			GF/GP		\$0	\$0	\$0	\$0
F.	Increase: Executive increases restricted	funding to support trail	FTEs		0.0	0.0	0.0	0.0
	improvements & law enforcement across	9 11	Gross		\$68,600	\$0	\$68,600	\$68,600
	•	•	Federal		0	0	0	0
			Restricted		68,600	0	68,600	68,600

House	Г	EPARTM	IENT OF	OF NATURAL RESOURCES					
FI\$CAL	Analyst: Austin Scot	t		Chan	ges from Year-To	-Date			
AGENCY		Funding Source	YEAR-TO- DATE	EXECUTIVE	HOUSE	SENATE	ENACTED		
		GF/GP		\$0	\$0	\$0	\$0		
G. Increase: Executive adds funding for perployees.	ay increases to short-term	FTEs Gross		0.0 \$212,100	0.0 \$0	0.0 \$212,100	0.0 \$212,100		
. ,		Federal		65,400	0	65,400	65,400		
		Restricted GF/GP		146,700 \$0	0 \$0	146,700 \$0	146,700 \$0		

House	DEPARTMENT OF NATURAL RESOURCES								
FI\$CAL	Analyst: Austin Scott	£		Chanç	ges from Year-To-l	Date			
AGENCY		Funding Source	YEAR-TO- DATE	EXECUTIVE	HOUSE	SENATE	ENACTED		
LINE ITEM SUBTOTAL		FTEs Gross Federal Restricted GF/GP		80.8 \$15,526,400 1,805,400 13,413,200 \$307,800	80.8 \$15,245,700 1,740,000 13,197,900 \$307,800	80.8 \$15,526,400 1,805,400 13,413,200 \$307,800	80.8 \$15,526,400 1,805,400 13,413,200 \$307,800		
2. Michigan Historical Center		FTEs Gross Federal Private Restricted GF/GP	56.5 \$7,071,500 1,013,900 0 1,215,200 \$4,842,400	0.0 \$219,200 2,500 0 92,600 \$124,100	0.0 \$128,900 2,500 0 2,300 \$124,100	0.0 \$219,200 2,500 0 92,600 \$124,100	0.0 \$1,141,100 2,500 0 1,014,500 \$124,100		
A. Economics		FTEs Gross Federal Private Restricted GF/GP		0.0 \$128,900 2,500 0 2,300 \$124,100	0.0 \$128,900 2,500 0 2,300 \$124,100	0.0 \$128,900 2,500 0 2,300 \$124,100	0.0 \$128,900 2,500 0 2,300 \$124,100		
B. Increase: Executive adds funding for pay inceed to employees.		FTEs Gross Federal Private Restricted GF/GP		0.0 \$90,300 0 0 90,300 \$0	0.0 \$0 0 0 0 \$0	0.0 \$90,300 0 0 90,300 \$0	0.0 \$1,012,200 0 0 1,012,200 \$0		
LINE ITEM SUBTOTAL		FTEs Gross Federal Private Restricted GF/GP		56.5 \$7,290,700 1,016,400 0 1,307,800 \$4,966,500	56.5 \$7,200,400 1,016,400 0 1,217,500 \$4,966,500	56.5 \$7,290,700 1,016,400 0 1,307,800 \$4,966,500	56.5 \$8,212,600 1,016,400 0 2,229,700 \$4,966,500		
3. Michigan Wildlife Council Campaign Manager		Gross Restricted	\$80,000 80,000	(\$80,000) (80,000)	\$0 0	\$0 0	\$0 O		
A. Technical: Executive rolls up Michigan Wildl appropriations into a single line item.		Gross Restricted		(\$80,000) (80,000)	\$0	\$0 O	\$0		

FI\$CAL	Analyst: Austin Scott			Change	Changes from Year-To-Date			
AGENCY		Funding Source	YEAR-TO- DATE	EXECUTIVE	HOUSE	SENATE	ENACTED	
LINE ITEM SUBTOTAL		Gross Restricted		\$0	\$80,000 80,000	\$80,000 80,000	\$80,000 80,000	
4. Michigan Wildlife Council Media		Gross Restricted	\$936,000 936,000	(\$936,000) (936,000)	\$0 0	\$0 0	\$0	
A. Technical: Executive rolls up Michigan V appropriations into a single line item.	Vildlife Council	Gross Restricted		(\$936,000) (936,000)	\$0 O	\$0 O	\$0 O	
LINE ITEM SUBTOTAL		Gross Restricted		\$0 O	\$936,000 936,000	\$936,000 936,000	\$936,000 936,000	
5. Michigan Wildlife Council Messaging and	Implementation	Gross Restricted	\$448,000 448,000	(\$448,000) (448,000)	\$0 0	\$0 0	\$0 0	
A. Technical: Executive rolls up Michigan V appropriations into a single line item.	Vildlife Council	Gross Restricted		(\$448,000) (448,000)	\$0 O	\$0 O	\$0 O	
LINE ITEM SUBTOTAL		Gross Restricted		\$0 0	\$448,000 448,000	\$448,000 448,000	\$448,000 448,000	
6. Michigan Wildlife Council Research		Gross Restricted	\$136,000 136,000	(\$136,000) (136,000)	\$0 0	\$0 O	\$0 0	
A. Technical: Executive rolls up Michigan V appropriations into a single line item.	Vildlife Council	Gross Restricted		(\$136,000) (136,000)	\$0 O	\$0 O	\$0 O	
LINE ITEM SUBTOTAL		Gross Restricted		\$0 O	\$136,000 136,000	\$136,000 136,000	\$136,000 136,000	
7. Michigan Wildlife Council		Gross Restricted	\$0 0	\$1,600,000 1,600,000	\$0 O	\$0 0	\$0 0	
A. Technical: Executive rolls up Michigan V appropriations into a single line item.	Vildlife Council	Gross Restricted		\$1,600,000 1,600,000	\$0 0	\$0 O	\$0 O	
LINE ITEM SUBTOTAL		Gross Restricted		\$1,600,000 1,600,000	\$0	\$0 O	\$0 O	

House	D	EPARTM	MENT OF	NATURAL RESOURCES						
FI\$CAL	Analyst: Austin Scott			Changes from Year-To-Date						
AGENCY		i anang	YEAR-TO- DATE	EXECUTIVE	HOUSE	SENATE	ENACTED			
COMMUNICATIONS AND CUSTOMER SER	VICE SUBTOTAL	FTEs Gross Federal		137.3 \$24,417,100 2,821,800	137.3 \$24,046,100 2,756,400	137.3 \$24,417,100 2,821,800	137.3 \$25,339,000 2,821,800			
		Private Restricted GF/GP		0 16,321,000 \$5,274,300	0 16,015,400 \$5,274,300	0 16,321,000 \$5,274,300	0 17,242,900 \$5,274,300			

House	D	EPARTI	MENT OF I	NATURAL	RESOURO	CES	
FISCAL	Analyst: Austin Scott	:		Chang	es from Year-To-D	Date	
AGENCY		Funding Source	YEAR-TO- DATE	EXECUTIVE	HOUSE	SENATE	ENACTED
WILDLIFE MANAGEMENT							
1. Natural Resources Heritage		FTEs Gross Federal Restricted	9.0 \$642,900 207,500 435,400	0.0 \$2,400 1,800 600	0.0 \$2,300 1,800 500	0.0 \$2,400 1,800 600	0.0 \$2,400 1,800 600
A. Economics	A. Economics			0.0 \$2,300 1,800 500	0.0 \$2,300 1,800 500	0.0 \$2,300 1,800 500	0.0 \$2,300 1,800 500
employees.		FTEs Gross Federal Restricted		0.0 \$100 0 100	0.0 \$0 0	0.0 \$100 0 100	0.0 \$100 0 100
LINE ITEM SUBTOTAL		FTEs Gross Federal Restricted		9.0 \$645,300 209,300 436,000	9.0 \$645,200 209,300 435,900	9.0 \$645,300 209,300 436,000	9.0 \$645,300 209,300 436,000
2. Wildlife Management		FTEs Gross Federal Private Restricted GF/GP	221.5 \$46,042,300 25,638,700 315,700 15,635,300 \$4,452,600	0.0 \$853,900 359,600 0 389,900 \$104,400	0.0 \$722,700 294,900 0 323,400 \$104,400	0.0 \$853,900 359,600 0 389,900 \$104,400	0.0 \$853,900 359,600 0 389,900 \$104,400
A. Economics		FTEs Gross Federal Private Restricted GF/GP		0.0 \$622,700 294,900 0 223,400 \$104,400	0.0 \$622,700 294,900 0 223,400 \$104,400	0.0 \$622,700 294,900 0 223,400 \$104,400	0.0 \$622,700 294,900 0 223,400 \$104,400
B. Increase: Executive adds available P revenue.	-	FTEs Gross Federal Private		0.0 \$100,000 0 0	0.0 \$100,000 0 0	0.0 \$100,000 0 0	0.0 \$100,000 0 0

House	D	DEPARTMENT OF NATURAL RESOURCES								
FI\$CAL	Analyst: Austin Scot	t		Changes from Year-To-Date						
AGENCY		Funding Source	YEAR-TO- DATE	EXECUTIVE	HOUSE	SENATE	ENACTED			
		Restricted GF/GP		100,000 \$0	100,000 \$0	100,000 \$0	100,000 \$0			
C. Increase: Executive adds funding for employees.	pay increases to short-term	FTEs Gross Federal Private Restricted GF/GP		0.0 \$131,200 64,700 0 66,500 \$0	0.0 \$0 0 0 0 \$0	0.0 \$131,200 64,700 0 66,500 \$0	0.0 \$131,200 64,700 0 66,500 \$0			

House	D	DEPARTMENT OF NATURAL RESOURCES								
FI\$CAL	Analyst: Austin Scott			Chan						
AGENCY		Funding Source	YEAR-TO- DATE	EXECUTIVE	HOUSE	SENATE	ENACTED			
LINE ITEM SUBTOTAL		FTEs Gross		221.5 \$46,896,200	221.5 \$46,765,000	221.5 \$46,896,200	221.5 \$46,896,200			
		Federal Private Restricted GF/GP		25,998,300 315,700 16,025,200 \$4,557,000	25,933,600 315,700 15,958,700 \$4,557,000	25,998,300 315,700 16,025,200 \$4,557,000	25,998,300 315,700 16,025,200 \$4,557,000			
WILDFLIFE MANAGEMENT SUBTOTAL		FTEs Gross Federal Private Restricted GF/GP		230.5 \$47,541,500 26,207,600 315,700 16,461,200 4,557,000	230.5 \$47,410,200 26,142,900 315,700 16,394,600 4,557,000	230.5 \$47,541,500 26,207,600 315,700 16,461,200 4,557,000	230.5 \$47,541,500 26,207,600 315,700 16,461,200 4,557,000			

I House 11	D	DEPARTMENT OF NATURAL RESOURCES								
FI\$CAL	Analyst: Austin Scott			Chang	ges from Year-To-	Date				
AGENCY		Funding Source	YEAR-TO- DATE	EXECUTIVE	HOUSE	SENATE	ENACTED			
FISHERIES MANAGEMENT 1. Aquatic Resource Mitigation		FTEs Gross Restricted	2.0 \$634,100 634,100	0.0 \$1,900 \$1,900	0.0 \$1,900 \$1,900	0.0 \$1,900 \$1,900	0.0 \$1,900 \$1,900			
A. Economics		Gross Restricted		\$1,900 1,900	\$1,900 1,900	\$1,900 1,900	\$1,900 1,900			
LINE ITEM SUBTOTAL		FTEs Gross Restricted		2.0 \$636,000 636,000	2.0 \$636,000 636,000	2.0 \$636,000 636,000	2.0 \$636,000 636,000			
2. Fish Production		FTEs Gross Federal Restricted	63.0 \$10,549,300 7,288,000 3,261,300	0.0 \$173,700 117,900 \$55,800	0.0 \$158,200 117,900 \$40,300	0.0 \$173,700 117,900 \$55,800	0.0 \$187,500 117,900 \$69,600			
A. Economics		FTEs Gross Federal Restricted		0.0 \$158,200 117,900 \$40,300	0.0 \$158,200 117,900 \$40,300	0.0 \$158,200 117,900 \$40,300	0.0 \$158,200 117,900 \$40,300			
B. Increase: Executive adds funding employees.		FTEs Gross Federal Restricted		0.0 \$15,500 0 \$15,500	0.0 \$0 0 \$0	0.0 \$15,500 0 \$15,500	0.0 \$29,300 0 \$29,300			
LINE ITEM SUBTOTAL		FTEs Gross Federal Restricted		63.0 \$10,723,000 7,405,900 3,317,100	63.0 \$10,707,500 7,405,900 3,301,600	63.0 \$10,723,000 7,405,900 3,317,100	63.0 \$10,736,800 7,405,900 3,330,900			
3. Fisheries Resource Management		FTEs Gross Federal Private Restricted GF/GP	158.5 \$21,714,000 4,382,400 136,700 16,653,200 \$541,700	4.0 \$1,239,700 89,500 0 486,900 \$663,300	0.0 \$441,300 89,500 0 341,300 \$10,500	0.0 \$720,400 89,500 0 486,900 \$144,000	4.0 \$1,362,600 89,500 0 609,800 \$663,300			

House	D	EPARTM	MENT OF	NATURAL	RESOUR	CES	
FISCAL	Analyst: Austin Scot	t		Chang	es from Year-To-I	Date	
AGENCY		Funding Source	YEAR-TO- DATE	EXECUTIVE	HOUSE	SENATE	ENACTED
A. Economics		FTEs		0.0	0.0	0.0	0.0
		Gross		\$441,300	\$441,300	\$441,300	\$441,300
		Federal		89,500	89,500	89,500	89,500
		Private		0	0	0	0
		Restricted		341,300	341,300	341,300	341,300
		GF/GP		\$10,500	\$10,500	\$10,500	\$10,500
B. Increase: Executive adds funding for p	av increases to short-term	FTEs		0.0	0.0	0.0	0.0
employees.	,	Gross		\$145,600	\$0	\$145,600	\$268,500
- 1 -7		Federal		0	0	0	0
		Private		0	0	0	0
		Restricted		145,600	0	145,600	268,500
		GF/GP		\$0	\$0	\$0	\$0
C. Increase: Executive adds funding for p	av increases to to improve	FTEs		4.0	0.0	0.0	4.0
state and tribal relations in the co-mana	-	Gross		\$652,800	\$0	\$133,500	\$652,800
state and tribal relations in the 60 mane	igoment of heriones.	Federal		0	0	0	0
		Private		١	0	0	0
		Restricted		ا ۱	0	0	ا ٥
		GF/GP		\$652,800	\$0	\$133,500	\$652,800
				, , , , , , , , , , , , , , , , , , , ,		4 .55,550	400 _, 000

House	D	EPARTI	MENT OF I	NATURAL	RESOUR	CES						
FI\$CAL	Analyst: Austin Scott			Chanç	ges from Year-To-	Date						
AGENCY		Funding Source	YEAR-TO- DATE	EXECUTIVE	HOUSE	SENATE	ENACTED					
LINE ITEM SUBTOTAL		FTEs		162.5	158.5	158.5	162.5					
		Gross		\$22,953,700	\$22,155,300	\$22,434,400	\$23,076,600					
		Federal		4,471,900	4,471,900	4,471,900	4,471,900					
		Private		136,700	136,700	136,700	136,700					
		Restricted		17,140,100	16,994,500	17,140,100	17,263,000					
		GF/GP		\$1,205,000	\$552,200	\$685,700	\$1,205,000					
FISHERIES MANAGEMENT SUBTOTAL		FTEs		227.5	223.5	223.5	227.5					
		Gross		\$34,312,700	\$33,498,800	\$33,793,400	\$34,449,400					
		Federal		\$11,877,800	\$11,877,800	\$11,877,800	\$11,877,800					
		Private		136,700	136,700	136,700	136,700					
		Restricted		21,093,200	20,932,100	21,093,200	21,229,900					
		GF/GP		\$1,205,000	\$552,200	\$685,700	\$1,205,000					
LAW ENFORCEMENT DIVISION												
1. General Law Enforcement		FTEs	293.0	0.0	0.0	0.0	0.0					
		Gross	\$45,768,100	\$1,485,600	\$933,700	\$1,485,600	\$2,085,600					
		Federal	6,768,600	152,400	152,400	152,400	152,400					
		Restricted	26,371,800	1,054,500	502,600	1,054,500	1,054,500					
		GF/GP	\$12,627,700	\$278,700	\$278,700	\$278,700	\$878,700					
A. Economics		FTEs		0.0	0.0	0.0	0.0					
		Gross		\$933,700	\$933,700	\$933,700	\$933,700					
		Federal		152,400	152,400	152,400	152,400					
		Restricted		502,600	502,600	502,600	502,600					
		GF/GP		\$278,700	\$278,700	\$278,700	\$278,700					
B. Increase: Executive increases restricted	ed funding to support trail	FTEs		0.0	0.0	0.0	0.0					
improvements & law enforcement acros	•	Gross		\$540,900	\$0	\$540,900	\$540,900					
	o,	Federal		0	0	0	0					
		Restricted		540,900	0	540,900	540,900					
		GF/GP		\$0	\$0	\$0	\$0					
C. Increase: Executive adds funding for p	pay increases to short-term	FTEs		0.0	0.0	0.0	0.0					
employees.	,	Gross		\$11,000	\$0	\$11,000	\$11,000					
. ,		Federal		0	0	0	0					
		Restricted		11,000	0	11,000	11,000					
						,	,					

House		DEPARTM	IENT OF NATURAL RESOURCES							
FI\$CAL	Analyst: Austin Scot	tt		Chan	ges from Year-To-	Date				
AGENCY		Funding Source	YEAR-TO- DATE	EXECUTIVE	HOUSE	SENATE	ENACTED			
Increase: Conference adds funding for cocameras	onservation officer body	FTEs Gross Federal Restricted GF/GP		0.0 \$0 0 0 \$0	0.0 \$0 0 0 \$0	0.0 \$0 0 0 \$0	0.0 \$600,000 0 0 \$600,000			
LAW ENFORCEMENT DIVISION SUBTOTAL		FTEs Gross Federal Restricted GF/GP		293.0 \$47,253,700 6,921,000 27,426,300 \$12,906,400	293.0 \$46,701,800 6,921,000 26,874,400 \$12,906,400	293.0 \$47,253,700 6,921,000 27,426,300 \$12,906,400	293.0 \$47,853,700 6,921,000 27,426,300 \$13,506,400			
PARKS AND RECREATION DIVISION 1. Forest Recreation and Trails		FTEs Gross Restricted GF/GP	62.9 \$7,466,300 6,739,800 \$726,500	12.0 \$1,584,800 1,564,500 \$20,300	0.0 \$166,000 145,700 \$20,300	0.0 \$1,584,800 1,564,500 \$20,300	12.0 \$1,679,100 1,658,800 \$20,300			
A. Economics		FTEs Gross Restricted GF/GP		0.0 \$110,000 89,700 \$20,300	0.0 \$110,000 89,700 \$20,300	0.0 \$110,000 89,700 \$20,300	0.0 \$110,000 89,700 \$20,300			
Increase: Executive adds funding to increase campsites and harbors.	ease support for state	FTEs Gross Restricted GF/GP		0.0 \$56,000 56,000 \$0	0.0 \$56,000 56,000 \$0	0.0 \$56,000 56,000 \$0	0.0 \$56,000 56,000 \$0			
C. Increase: Executive increases restricted to improvements & law enforcement across		FTEs Gross Restricted GF/GP		10.2 \$1,085,600 1,085,600 \$0	0.0 \$0 0 \$0	0.0 \$1,085,600 1,085,600 \$0	10.2 \$1,085,600 1,085,600 \$0			
D. Increase: Executive adds funding for pay employees.	increases to short-term	FTEs Gross Restricted GF/GP		0.0 \$5,400 5,400 \$0	0.0 \$0 0 \$0	0.0 \$5,400 5,400 \$0	0.0 \$99,700 99,700 \$0			
E. Increase: Executive adds funding for pay	increases to Parks &	FTEs		1.8	0.0	0.0	1.8			

House	D	EPARTM	IENT OF I	NATURAL	RESOUR	CES		
FISCAL	Analyst: Austin Scott			Chang	es from Year-To-I	Date		
AGENCY	— Agency I	Y I	Funding Source		EXECUTIVE	HOUSE	SENATE	ENACTED
Recreation Division employees.		Gross Restricted GF/GP		\$327,800 327,800 \$0	\$0 0 \$0	\$327,800 327,800 \$0	\$327,800 327,800 \$0	
LINE ITEM SUBTOTAL		FTEs Gross Restricted GF/GP		74.9 \$9,051,100 8,304,300 \$746,800	62.9 \$7,632,300 6,885,500 \$746,800	62.9 \$9,051,100 8,304,300 \$746,800	74.9 \$9,145,400 8,398,600 \$746,800	
2. Michigan Conservation Corps		FTEs Gross GF/GP	0.0 \$934,400 \$934,400	0.0 \$0 \$0	0.0 (\$934,400) (\$934,400)	0.0 (\$934,400) (\$934,400)	0 \$0 \$0	
A. House eliminates funding.		Gross GF/GP		\$0 \$0	(\$934,400) (\$934,400)	(\$934,400) (\$934,400)	\$0 \$0	
LINE ITEM SUBTOTAL		FTEs Gross GF/GP		0.0 \$934,400 \$934,400	0.0 \$0 \$0	0.0 \$0 \$0	0.0 \$934,400 \$934,400	
3. MacMullan Conference Center		FTEs Gross Restricted	15.0 \$1,204,000 1,204,000	0.0 \$22,100 22,100	0.0 \$22,100 22,100	0.0 \$22,100 22,100	0 \$22,100 22,100	
A. Economics		Gross Restricted		\$22,100 22,100	\$22,100 22,100	\$22,100 22,100	\$22,100 22,100	
LINE ITEM SUBTOTAL		FTEs Gross Restricted		15.0 \$1,226,100 1,226,100	15.0 \$1,226,100 1,226,100	15.0 \$1,226,100 1,226,100	15.0 \$1,226,100 1,226,100	

HOUSE	DEPARTMENT OF NATURAL RESOURCES								
FI\$CAL	Analyst: Austin Scott	:		Chan	ges from Year-To-	Date			
AGENCY		Funding Source	YEAR-TO- DATE	EXECUTIVE	HOUSE	SENATE	ENACTED		
4. Recreational Boating		FTEs	176.6	3.0	0.0	0.0	3.0		
		Gross	\$21,406,300	\$1,513,600	\$1,034,900	\$1,513,600	\$1,560,700		
		Federal	1,677,900	20,200	20,200	20,200	20,200		
		Restricted	19,728,400	1,493,400	1,014,700	1,493,400	1,540,500		
A. Economics		FTEs		0.0	0.0	0.0	0.0		
		Gross		\$328,900	\$328,900	\$328,900	\$328,900		
		Federal		20,200	20,200	20,200	20,200		
		Restricted		308,700	308,700	308,700	308,700		
B. Increase: Executive adds funding	to increase support for state	FTEs		0.0	0.0	0.0	0.0		
campsites and harbors.		Gross		\$706,000	\$706,000	\$706,000	\$706,000		
·		Federal		0	0	0	0		
		Restricted		706,000	706,000	706,000	706,000		
C. Increase: Executive increases res	tricted funding to support trail	FTEs		0.3	0.0	0.0	0.3		
improvements & law enforcement a	across the ORV system.	Gross		\$48,900	\$0	\$48,900	\$48,900		
		Federal		0	0	0	0		
		Restricted		48,900	0	48,900	48,900		
D. Increase: Executive adds funding	for pay increases to short-term	FTEs		0.0	0.0	0.0	0.0		
employees.	. ,	Gross		\$2,700	\$0	\$2,700	\$49,800		
		Federal		0	0	0	0		
		Restricted		2,700	0	2,700	49,800		
E. Increase: Executive adds funding	for pay increases to Parks &	FTEs		2.7	0.0	0.0	2.7		
Recreation Division employees.		Gross		\$427,100	\$0	\$427,100	\$427,100		
		Federal		0	0	0	0		
		Restricted		427,100	0	427,100	427,100		
LINE ITEM SUBTOTAL		FTEs		179.6	176.6	176.6	179.6		
		Gross		\$22,919,900	\$22,441,200	\$22,919,900	\$22,967,000		
		Federal		1,698,100	1,698,100	1,698,100	1,698,100		
		Restricted		21,221,800	20,743,100	21,221,800	21,268,900		
5. State Parks		FTEs	725.5	38.9	0.0	0.0	38.9		
		Gross	\$80,310,100	\$12,169,900	\$3,490,800	\$12,169,900	\$13,653,500		
		Federal	141,400	3,300	3,300	3,300	3,300		
		Private	428,300	0	0	0	0		

FISCAL	Analyst: Austin Scot	t		Changes from Year-To-Date			
AGENCY		Funding Source	YEAR-TO- DATE	EXECUTIVE	HOUSE	SENATE	ENACTED
		Restricted GF/GP	77,140,600 \$2,599,800	12,095,800 \$70,800	3,416,700 \$70,800	12,095,800 \$70,800	13,579,400 \$70,800
A. Economics		FTEs Gross Federal		0.0 \$1,432,800 3,300	0.0 \$1,432,800 3,300	0.0 \$1,432,800 3,300	0.0 \$1,432,800 3,300
		Private Restricted GF/GP		1,358,700 \$70,800	1,358,700 \$70,800	1,358,700 \$70,800	0 1,358,700 \$70,800
B. Increase: Executive adds funding to incre campsites and harbors.	ease support for state	FTEs Gross		0.0 \$2,058,000	0.0 \$2,058,000	0.0 \$2,058,000	0.0 \$2,058,000
		Federal Private Restricted GF/GP		0 0 2,058,000 \$0	0 0 2,058,000 \$0	0 0 2,058,000 \$0	0 0 2,058,000 \$0
C. Increase: Executive increases restricted improvements & law enforcement across		FTEs Gross Federal Private Restricted GF/GP		2.6 \$283,700 0 0 283,700 \$0	0.0 \$0 0 0 0 \$0	0.0 \$283,700 0 0 283,700 \$0	2.6 \$283,700 0 0 283,700 \$0
D. Increase: Executive adds funding for pay employees.	increases to short-term	FTEs Gross Federal Private Restricted GF/GP		0.0 \$7,600 0 0 7,600 \$0	0.0 \$0 0 0 0 \$0	0.0 \$7,600 0 0 7,600 \$0	0.0 \$1,491,200 0 0 1,491,200 \$0
E. Increase: Executive adds funding for pay Recreation Division employees.	increases to Parks &	FTEs Gross Federal Private Restricted GF/GP		36.3 \$8,387,800 0 0 8,387,800 \$0	0.0 \$0 0 0 0 \$0	0.0 \$8,387,800 0 0 8,387,800 \$0	36.3 \$8,387,800 0 0 8,387,800 \$0
INE ITEM SUBTOTAL		FTEs		764.4	725.5	725.5	764.4

AGENCY

FISCAL	FISCAL Analyst: Austin Scot			Chan	ges from Year-To-	-Date	
AGENCY		Funding Source	YEAR-TO- DATE	EXECUTIVE	HOUSE	SENATE	ENACTED
		Gross		\$92,480,000	\$83,800,900	\$92,480,000	\$93,963,600
		Federal		144,700	144,700	144,700	144,700
		Private		428,300	428,300	428,300	428,300
		Restricted		89,236,400 \$2,670,600	80,557,300	89,236,400	90,720,000
		GF/GP		\$2,670,600	\$2,670,600	\$2,670,600	\$2,670,600
6. State Parks Improvement Revenue Bon	ds - Debt Service	Gross	\$1,201,800	(\$1,201,800)	(\$1,201,800)	(\$1,201,800)	(\$1,201,800)
		Restricted	1,201,800	(1,201,800)	(1,201,800)	(1,201,800)	(1,201,800)
A. Decrease: Executive eliminates fundi	ng as no debt payments are	Gross		(\$1,201,800)	(\$1,201,800)	(\$1,201,800)	(\$1,201,800)
required after FY 2021-22.	5	Restricted		(1,201,800)	(1,201,800)	(1,201,800)	(1,201,800)
LINE ITEM SUBTOTAL		Gross		\$0	\$0	\$0	\$0
		Restricted		0	0	0	0
PARKS AND RECREATION SUBTOTAL		FTEs		1,033.9	980.0	980.0	1,033.9
		Gross		\$126,611,500	\$115,100,500	\$125,677,100	\$128,236,500
		Federal		1,842,800	1,842,800	1,842,800	1,842,800
		Private		428,300	428,300	428,300	428,300
		Restricted		119,988,600	109,412,000	119,988,600	121,613,600
		GF/GP		\$4,351,800	\$3,417,400	\$3,417,400	\$4,351,800
MACKINAC ISLAND STATE PARK COMMIS	SION						
1. Historical Facilities System		FTEs	13.0	0.0	0.0	0.0	0.0
		Gross	\$1,859,800	\$27,500	\$27,500	\$27,500	\$27,500
		Restricted	1,652,400	21,800	21,800	21,800	21,800
		GF/GP	\$207,400	\$5,700	\$5,700	\$5,700	\$5,700
A. Economics		Gross		\$27,500	\$27,500	\$27,500	\$27,500
		Restricted		21,800	21,800	21,800	21,800
		GF/GP		\$5,700	\$5,700	\$5,700	\$5,700
LINE ITEM SUBTOTAL		FTEs		13.0	13.0	13.0	13.0
		Gross		\$1,887,300	\$1,887,300	\$1,887,300	\$1,887,300
		Restricted		1,674,200	1,674,200	1,674,200	1,674,200
		GF/GP		\$213,100	\$213,100	\$213,100	\$213,100
2. Mackinac Island State Park Operations		FTEs	4.0	0.0	0.0	0.0	0.0
		Gross	\$337,900	\$2,400	\$2,400	\$2,400	\$2,400

House	D	EPARTIV	IENT OF	NATURAL	RESOUR	CES	
FISCAL	Analyst: Austin Scott			Changes from Year-To-Date			
AGENCY		Funding Source	YEAR-TO- DATE	EXECUTIVE	HOUSE	SENATE	ENACTED
		Restricted	132,000	2,400	2,400	2,400	2,400
		GF/GP	\$205,900	\$0	\$0	\$0	\$0
A. Economics		Gross Restricted		\$2,400 2,400	\$2,400 2,400	\$2,400 2,400	\$2,400 2,400

FISCAL	D	EPARTM	MENT OF	NATURAL	RESOUR	CES	ENACTED					
	Analyst: Austin Scott	t		Change	es from Year-To-I	Date						
AGENCY		Funding Source	YEAR-TO- DATE	EXECUTIVE	HOUSE	SENATE	ENACTED					
LINE ITEM SUBTOTAL		FTEs Gross Restricted GF/GP		4.0 \$340,300 134,400 \$205,900	4.0 \$340,300 134,400 \$205,900	4.0 \$340,300 134,400 \$205,900	4.0 \$340,300 134,400 \$205,900					
MACKINAC ISLAND STATE PARK COMMIS	SION SUBTOTAL	FTEs Gross Restricted GF/GP		17.0 2,227,600 1,808,600 419,000	17.0 2,227,600 1,808,600 419,000	17.0 2,227,600 1,808,600 419,000	17.0 2,227,600 1,808,600 419,000					

House	D	EPARTM	IENT OF	NATURAL	RESOURO	CES	ENACTED \$0				
FI\$CAL	Analyst: Austin Scott			Change	es from Year-To-I	Date					
AGENCY		Funding Source	YEAR-TO- DATE	EXECUTIVE	HOUSE	SENATE	ENACTED				
FOREST RESOURCES DIVISION		0	\$05,000	* 0	* 2	.	¢ο				
 Adopt-a-Forest Program A. 		Gross Restricted	\$25,000 25,000	\$0 O	\$0 0	\$0 O					
LINE ITEM SUBTOTAL		Gross Restricted		\$25,000 25,000	\$25,000 25,000	\$25,000 25,000	\$25,000 25,000				
2. Cooperative Resource Programs		FTEs	11.0	0.0	0.0	0.0	0.0				
		Gross Federal	\$1, 607,200 722,400	\$25,900 9,400	\$25,900 9,400	\$25,900 9,400	\$25,900 9,400				
		Private Restricted GF/GP	124,500 529,400 \$230,900	13,800 \$2,700	13,800 \$2,700	13,800 \$2,700	0 13,800 \$2,700				
A. Economics		Gross Federal Restricted GF/GP		\$25,900 9,400 13,800 \$2,700	\$25,900 9,400 13,800 \$2,700	\$25,900 9,400 13,800 \$2,700	\$25,900 9,400 13,800 \$2,700				
LINE ITEM SUBTOTAL		FTEs Gross Federal Private Restricted GF/GP		11.0 \$1,633,100 731,800 124,500 543,200 \$233,600	11.0 \$1,633,100 731,800 124,500 543,200 \$233,600	11.0 \$1,633,100 731,800 124,500 543,200 \$233,600	11.0 \$1,633,100 731,800 124,500 543,200 \$233,600				
3. Forest Fire Equipment		Gross Restricted GF/GP	\$931,500 831,500 \$100,000	\$0 0 \$0	\$0 0 \$0	\$0 0 \$0	\$0 0 \$0				
A.		Gross Restricted GF/GP		\$0 0 \$0	\$0 0 \$0	\$0 0 \$0	\$0 0 \$0				
LINE ITEM SUBTOTAL		Gross Restricted GF/GP		\$931,500 831,500 100,000	\$931,500 831,500 100,000	\$931,500 831,500 100,000	\$931,500 831,500 100,000				
4. Forest Management and Timber Mark	ket Development	FTEs	185.0	0.0	0.0	0.0	0.0				

House	D	EPARTI	MENT OF	NATURAL	RESOUR	CES	ES						
FI\$CAL	Analyst: Austin Scott	t		Changes from Year-To-Date									
AGENCY		Funding Source	YEAR-TO- DATE	EXECUTIVE	HOUSE	SENATE	ENACTED						
		Gross	\$43,827,700	\$686,000	\$633,200	\$686,000	\$704,700						
		Federal	10,399,900	35,700	35,700	35,700	35,700						
		Private	930,400	0	0	0	0						
		Restricted	32,497,400	650,300	597,500	650,300	669,000						
A. Economics		FTEs		0.0	0.0	0.0	0.0						
		Gross		\$633,200	\$633,200	\$633,200	\$633,200						
		Federal		35,700	35,700	35,700	35,700						
		Private		0	0	0	0						
		Restricted		597,500	597,500	597,500	597,500						
B. Increase: Executive adds funding for	pay increases to short-term	FTEs		0.0	0.0	0.0	0.0						
employees.		Gross		\$52,800	\$0	\$52,800	\$71,500						
' '		Federal		0	0	0	0						
		Private		0	0	0	0						
		Restricted		52,800	0	52,800	71,500						

House	D	EPARTM	IENT OF	NATURAL	RESOUR	CES	
FI\$CAL	Analyst: Austin Scott			Chang			
AGENCY		Funding Source	YEAR-TO- DATE	EXECUTIVE	HOUSE	SENATE	ENACTED
LINE ITEM SUBTOTAL		FTEs Gross Federal Private Restricted		185.0 \$44,513,700 10,435,600 930,400 \$33,147,700	185.0 \$44,460,900 10,435,600 930,400 \$33,094,900	185.0 \$44,513,700 10,435,600 930,400 \$33,147,700	185.0 \$44,532,400 10,435,600 930,400 \$33,166,400
5. Forest Management Initiative		FTEs Gross Restricted	8.5 \$906,900 906,900	0.0 \$22,100 22,100	0.0 \$22,100 22,100	0.0 \$22,100 22,100	0.0 \$22,100 22,100
A. Economics		Gross Restricted		\$22,100 \$22,100	\$22,100 \$22,100	\$22,100 \$22,100	\$22,100 \$22,100
LINE ITEM SUBTOTAL		FTEs Gross Restricted		8.5 \$929,000 \$929,000	8.5 \$929,000 \$929,000	8.5 \$929,000 \$929,000	8.5 \$929,000 \$929,000

House	D		MENT OF	NATURAL RESOURCES				
FISCAL	Analyst: Austin Scott			Chan	ges from Year-To-	Date		
AGENCY		Funding Source	YEAR-TO- DATE	EXECUTIVE	HOUSE	SENATE	ENACTED	
6. Wildfire Protection		FTEs Gross Federal Restricted GF/GP	115.0 \$15,030,900 1,370,200 7,212,500 \$6,448,200	0.0 \$1,053,500 1,000 153,100 \$899,400	0.0 \$301,600 1,000 153,100 \$147,500	0.0 \$435,100 1,000 153,100 \$281,000	0.0 \$1,053,500 1,000 153,100 \$899,400	
A. Economics		FTEs Gross Federal Restricted GF/GP		0.0 \$301,600 1,000 153,100 \$147,500	0.0 \$301,600 1,000 153,100 \$147,500	0.0 \$301,600 1,000 153,100 \$147,500	0.0 \$301,600 1,000 153,100 \$147,500	
B. Increase: Executive adds funding for wildfire prevention and protection by f vacancies.		FTEs Gross Federal Restricted GF/GP		0.0 \$751,900 0 0 \$751,900	0.0 \$0 0 0 \$0	0.0 \$133,500 0 0 \$133,500	0.0 \$751,900 0 0 \$751,900	
LINE ITEM SUBTOTAL		FTEs Gross Federal Restricted GF/GP		115.0 \$16,084,400 1,371,200 7,365,600 \$7,347,600	115.0 \$15,332,500 1,371,200 7,365,600 \$6,595,700	115.0 \$15,466,000 1,371,200 7,365,600 \$6,729,200	115.0 \$16,084,400 1,371,200 7,365,600 \$7,347,600	
FOREST RESOURCES DIVISION SUBTOTA	AL	FTEs Gross Federal Private Restricted GF/GP		319.5 \$64,116,700 12,538,600 1,054,900 42,842,000 \$7,681,200	319.5 \$63,312,000 12,538,600 1,054,900 42,789,200 \$6,929,300	319.5 \$63,498,300 12,538,600 1,054,900 42,842,000 \$7,062,800	319.5 \$64,135,400 12,538,600 1,054,900 42,860,700 \$7,681,200	

House	D	EPARTI	MENT OF	NATURAL	RESOUR	CES	
FI\$CAL	Analyst: Austin Scott	t		Chan	ges from Year-To-	Date	
AGENCY		Funding Source	YEAR-TO- DATE	EXECUTIVE	HOUSE	SENATE	ENACTED
GRANTS							
1. Dam Management Grant program		Gross GF/GP	\$350,000 350,000	\$0 0	\$0 0	\$0 0	\$0 0
A.		Gross GF/GP		\$0 \$0	\$0 \$0	\$0 \$0	\$0 \$0
LINE ITEM SUBTOTAL		Gross GF/GP		\$350,000 \$350,000	\$350,000 \$350,000	\$350,000 \$350,000	\$350,000 \$350,000
2. Deer Habitat Improvement Partnership	Initiative	Gross Restricted GF/GP	\$200,000 200,000 \$0	\$0 0 \$0	\$0 0 \$0	\$0 0 \$0	\$0 0 \$0
A.		Gross Restricted GF/GP		\$0 O \$0	\$0 O \$0	\$0 0 \$0	\$0 0 \$0
LINE ITEM SUBTOTAL		Gross Restricted GF/GP		\$200,000 200,000 \$0	\$200,000 200,000 \$0	\$200,000 200,000 \$0	\$200,000 200,000 \$0
3. Federal - Clean Vessel Act Grants A.		Gross Federal	\$400,000 400,000	\$0 O	\$0 O	\$0 O	\$0 O
4. Federal - Forest Stewardship Grants		Gross Federal	\$2,000,000 2,000,000	\$0 0	\$0 0	\$0 0	\$0 0
A.		Gross Federal		\$0 O	\$0 O	\$0 0	\$0 0
LINE ITEM SUBTOTAL		Gross Federal		\$2,000,000 2,000,000	\$2,000,000 2,000,000	\$2,000,000 2,000,000	\$2,000,000 2,000,000

House	D	EPARTI	MENT OF	NATURAL	RESOUR	CES				
FI\$CAL	Analyst: Austin Scott	t		Chang	ges from Year-To-	Date				
AGENCY		Funding Source	YEAR-TO- DATE	EXECUTIVE	HOUSE	\$ENATE \$0 0 0 \$0 0 \$13,000,000 \$0 0 \$400,000 \$0 0 \$0 0 \$0 0 \$0	ENACTED			
5. Federal - Land and Water Conservatio	n Fund Payments	Gross Federal	\$13,000,000 13,000,000	\$0 0	\$0 0		\$0			
A.		Gross Federal		\$0	\$0 O	· ·	\$0			
LINE ITEM SUBTOTAL		Gross Federal		\$13,000,000 13,000,000	\$13,000,000 13,000,000		\$13,000,000			
6. Federal - Rural Community Fire Protect	ction	Gross Federal	\$400,000 400,000	\$0 0	\$0 0	· _	\$0			
A.		Gross Federal		\$0 0	\$0 0		\$0			
LINE ITEM SUBTOTAL		Gross Federal		\$400,000 400,000	\$400,000 400,000	•	\$400,000 400,000			
7. Federal - Urban Forestry Grants		Gross Federal Private	\$900,000 800,000 100,000	\$0 0 0	\$0 0 0	0	\$0 0			
A.		Gross Federal		\$0	\$0 0		\$0			
LINE ITEM SUBTOTAL		Gross Federal Private		\$900,000 800,000 100,000	\$900,000 800,000 100,000	800,000	\$900,000 800,000 100,000			
8. Fisheries Habitat Improvement Grants	·	Gross Restricted	\$1,250,000 1,250,000	\$0	\$0		\$0			
Α.		Gross Restricted		\$0 0	\$0 0	_	\$0			
LINE ITEM SUBTOTAL		Gross Restricted		\$1,250,000 \$1,250,000	\$1,250,000 \$1,250,000	\$1,250,000 1,250,000	\$1,250,000 \$1,250,000			

House	DEPARTMENT OF NATURAL RESOURCES							
FI\$CAL	Analyst: Austin Scott	Funding Source	YEAR-TO- DATE	Changes from Year-To-Date				
AGENCY				EXECUTIVE	HOUSE	SENATE	ENACTED	
9. Grants to Communities - Federal Oil, Gas, A.	and Timber Payments	Gross Federal	\$3,450,000 3,450,000	\$0 O	\$0 O	\$0 O	\$0 O	
10. Grants to Counties - Marine Safety		Gross	\$3,074,700	\$0	\$0	\$0	\$0	
,		Federal Restricted	1,667,400 \$1,407,300	0 0	0 0	0 0	0	
A.		Gross Federal Restricted		\$0 0 0	\$0 0 0	\$0 0 0	\$0 0 0	
LINE ITEM SUBTOTAL		Gross Federal Restricted		\$3,074,700 1,667,400 \$1,407,300	\$3,074,700 1,667,400 \$1,407,300	\$3,074,700 1,667,400 1,407,300	\$3,074,700 1,667,400 \$1,407,300	
11. National Recreational Trails		Gross Federal	\$3,904,200 3,904,200	\$3,100 3,100	\$3,100 3,100	\$3,100 3,100	\$3,100 3,100	
A. Economics		Gross Federal		\$3,100 3,100	\$3,100 3,100	\$3,100 3,100	\$3,100 3,100	
LINE ITEM SUBTOTAL		Gross Federal		\$3,907,300 3,907,300	\$3,907,300 3,907,300	\$3,907,300 3,907,300	\$3,907,300 3,907,300	
12. Non-Motorized Trail Development and	Maintenance Grants	Gross GF/GP	\$200,000 200,000	\$0 O	\$0 0	\$0 0	\$0 O	
A.		Gross GF/GP		\$0 0	\$0	\$0 0	\$0 0	
LINE ITEM SUBTOTAL		Gross GF/GP		\$200,000 200,000	\$200,000 200,000	\$200,000 200,000	\$200,000 200,000	

DEPARTMENT OF NATURAL RESOURCES							
FI\$CAL	Analyst: Austin Scott	:		Changes from Year-To-Date			
AGENCY		Funding Source	YEAR-TO- DATE	EXECUTIVE	HOUSE	SENATE	ENACTED
13. Off-road Vehicle Safety Training Grants		Gross Restricted	\$60,000 60,000	\$0 O	\$0 O	\$0 O	\$0 O
A.		Gross Restricted		\$0 0	\$0 O	\$0 0	\$0 0
LINE ITEM SUBTOTAL		Gross Restricted		\$60,000 60,000	\$60,000 60,000	\$60,000 60,000	\$60,000 60,000
14. Off-road Vehicle Trail Improvement Grai	nts	Gross Restricted	\$5,388,800 5,388,800	\$1,026,700 1,026,700	\$0 0	\$1,026,700 1,026,700	\$1,026,700 1,026,700
A.		Gross Restricted		\$0 0	\$0 0	\$0 0	\$0 O
B. Increase: Executive increases restricted funding to support trail improvements & law enforcement across the ORV system.		Gross Restricted		\$1,026,700 1,026,700	\$0 0	\$1,026,700 1,026,700	\$1,026,700 1,026,700
LINE ITEM SUBTOTAL		Gross Restricted		\$6,415,500 6,415,500	\$5,388,800 5,388,800	\$6,415,500 6,415,500	\$6,415,500 6,415,500
15. Recreation Improvement Fund Grants		Gross Restricted	\$916,200 916,200	\$600 600	\$600 600	\$600 600	\$600 600
A. Economics		Gross Restricted		\$600 600	\$600 600	\$600 600	\$600 600
LINE ITEM SUBTOTAL		Gross Restricted		\$916,800 916,800	\$916,800 916,800	\$916,800 916,800	\$916,800 916,800
16. Recreation Passport Local Grants		Gross Restricted	\$2,000,000 2,000,000	\$0 0	\$0 0	\$0 0	\$0 O
A.		Gross Restricted		\$0 0	\$0 O	\$0 0	\$0 0
LINE ITEM SUBTOTAL		Gross Restricted		\$2,000,000 2,000,000	\$2,000,000 2,000,000	\$2,000,000 2,000,000	\$2,000,000 2,000,000

I House 11	DEPARTMENT OF NATURAL RESOURCES							
FI\$CAL AGENCY	Analyst: Austin Scott	t Funding Source	YEAR-TO- DATE	Changes from Year-To-Date				
				EXECUTIVE	HOUSE	SENATE	ENACTED	
17. Snowmobile Law Enforcement Grants		Gross Restricted	\$380,100 380,100	\$0 0	\$0 0	\$0 O	\$0 0	
A.		Gross Restricted		\$0 0	\$0 O	\$0 0	\$0 0	
LINE ITEM SUBTOTAL		Gross Restricted		\$380,100 380,100	\$380,100 380,100	\$380,100 380,100	\$380,100 380,100	
18. Snowmobile Local Grants Program		Gross Restricted	\$8,090,400 8,090,400	\$0 0	\$0 0	\$0 0	\$0 0	
A.		Gross Restricted		\$0 O	\$0 O	\$0 0	\$0 0	
LINE ITEM SUBTOTAL		Gross Restricted		\$8,090,400 8,090,400	\$8,090,400 8,090,400	\$8,090,400 8,090,400	\$8,090,400 8,090,400	
19. Trail Easements		Gross Restricted	\$2,200,000 2,200,000	\$0 0	\$0 0	\$0 0	\$0 0	
A.		Gross Restricted		\$0 O	\$0 O	\$0 0	\$0 0	
LINE ITEM SUBTOTAL		Gross Restricted		\$2,200,000 2,200,000	\$2,200,000 2,200,000	\$2,200,000 2,200,000	\$2,200,000 2,200,000	
20. Wildlife Habitat Improvement Grants		Gross Restricted	\$1,502,500 1,502,500	\$0 0	\$0 0	\$0 0	\$0 0	
A.		Gross Restricted		\$0 0	\$0 O	\$0 O	\$0 0	
LINE ITEM SUBTOTAL		Gross Restricted		\$1,502,500 1,502,500	\$1,502,500 1,502,500	\$1,502,500 1,502,500	\$1,502,500 1,502,500	
GRANTS SUBTOTAL		Gross Federal Private		\$50,697,300 25,624,700 100,000	\$49,670,600 25,624,700 100,000	\$50,697,300 25,624,700 100,000	\$50,697,300 25,624,700 100,000	



	FISCAL	Analyst: Austin Scot	t		Changes from Year-To-Date			
	AGENCY		Funding Source	YEAR-TO- DATE	EXECUTIVE	HOUSE	SENATE	ENACTED
			Restricted GF/GP		24,422,600 \$550,000	23,395,900 \$550,000	24,422,600 \$550,000	24,422,600 \$550,000
INFOR	RMATION TECHNOLOGY							
1. Information Technology Services and Projects		Gross Restricted GF/GP	\$10,375,000 \$9,164,900 \$1,210,100	\$187,500 165,300 \$22,200	\$161,900 139,700 \$22,200	\$187,500 165,300 \$22,200	\$187,500 165,300 \$22,200	
A.			Gross Restricted GF/GP		\$161,900 139,700 \$22,200	\$139,700 139,700 \$22,200	\$139,700 139,700 \$22,200	\$139,700 139,700 \$22,200
В.	B. Increase: Executive increases restricted funding to support trail improvements & law enforcement across the ORV system.		Gross Restricted GF/GP		\$5,500 5,500 \$0	\$0 0 \$0	\$5,500 5,500 \$0	\$5,500 5,500 \$0
C.	C. Increase: Executive adds funding for pay increases to short-term employees.		Gross Restricted GF/GP		\$3,100 3,100 \$0	\$0 0 \$0	\$3,100 3,100 \$0	\$3,100 3,100 \$0
D.	D. Increase: Executive adds funding for pay increases to Parks & Recreation Division employees.		Gross Restricted GF/GP		\$17,000 17,000 \$0	\$0 0 \$0	\$17,000 17,000 \$0	\$17,000 17,000 \$0
E.	E.		Gross Restricted GF/GP		\$0 O \$0	\$0 0 \$0	\$0 0 \$0	\$0 0 \$0
INFORMATION TECHNOLOGY SUBTOTAL		Gross Restricted GF/GP		\$10,562,500 9,330,200 \$1,232,300	\$10,536,900 9,304,600 \$1,232,300	\$10,562,500 9,330,200 \$1,232,300	\$10,562,500 9,330,200 \$1,232,300	

House	DEPARTMENT OF NATURAL RESOURCES						
FI\$CAL	FISCAL Analyst: Austin Scott			Chang	Changes from Year-To-Date		
AGENCY		Funding Source	YEAR-TO- DATE	EXECUTIVE	HOUSE	SENATE	ENACTED
CAPITAL OUTLAY							
(A.) RECREATIONAL LANDS AND INFRAST				A 4 400 000	44 400 000	44 400 000	04 400 000
State Game and Wildlife Area Infrastruct	ture	Gross	\$0	\$1,400,000	\$1,400,000	\$1,400,000	\$1,400,000
		Federal Restricted	0	1,050,000 350,000	1,050,000 350,000	1,050,000 350,000	1,050,000 350,000
A. Increase: Executive adds funding for	facility improvements and	Gross		\$1,400,000	\$1,400,000	\$1,400,000	\$1,400,000
wildlife restoration projects at state ga		Federal		1,050,000	1,050,000	1,050,000	1,050,000
whalle restoration projects at state ga	nic di cuo.	Restricted		350,000	350,000	350,000	350,000
Line Item Subtotal		Gross		\$1,400,000	\$1,400,000	\$1,400,000	\$1,400,000
		Federal		1,050,000	1,050,000	1,050,000	1,050,000
		Restricted		350,000	350,000	350,000	350,000
2. State Parks Repair and Maintenance		Gross	\$16,100,000	\$3,100,000	\$3,100,000	\$3,100,000	\$3,100,000
		Restricted GF/GP	14,600,000	3,100,000 \$0	3,100,000 \$0	3,100,000 \$0	3,100,000 \$0
		GF/GF	\$1,500,000	Φ0	φυ	Φ0	Ψ
A. Increase: Executive adds funding for	facility maintenance and	Gross		\$3,100,000	\$3,100,000	\$3,100,000	\$3,100,000
infrastructure projects at state harbors		Restricted		3,100,000	3,100,000	3,100,000	3,100,000
		GF/GP		\$0	\$0	\$0	\$0
Line Item Subtotal		Gross		\$19,200,000	\$19,200,000	\$19,200,000	\$19,200,000
		Restricted		17,700,000	17,700,000	17,700,000	17,700,000
		GF/GP		\$1,500,000	\$1,500,000	\$1,500,000	\$1,500,000
3. Wetlands Restoration, Enhancement, a	nd Acquisition	Gross	\$0	\$1,000,000	\$1,000,000	\$1,000,000	\$1,000,000
		Restricted	0	1,000,000	1,000,000	1,000,000	1,000,000
A. Increase: Executive adds funding to f	acilitate access for public	Gross		\$1,000,000	\$1,000,000	\$1,000,000	\$1,000,000
recreation in wetland areas.	·	Restricted		1,000,000	1,000,000	1,000,000	1,000,000
Line Item Subtotal		Gross		\$1,000,000	\$1,000,000	\$1,000,000	\$1,000,000
		Restricted		1,000,000	1,000,000	1,000,000	1,000,000
RECREATIONAL LANDS AND INFRASTRUC	TURE SUBTOTAL	Gross		\$21,600,000	\$21,600,000	\$21,600,000	\$21,600,000
		Federal		1,050,000	1,050,000	1,050,000	1,050,000
		Restricted		19,050,000	19,050,000	19,050,000	19,050,000
l		GF/GP		\$1,500,000	\$1,500,000	\$1,500,000	\$1,500,000




DEPARTMENT OF NATURAL RESOURCES									
Analyst: Austin Scott			Changes from Year-To-Date						
	Funding Source	YEAR-TO- DATE	EXECUTIVE	HOUSE	SENATE	ENACTED			

House	D	EPARTI	MENT OF I	NATURAL	RESOUR	CES	
FISCAL Analyst: Austin Scott				Chang	ges from Year-To-	Date	
AGENCY		Funding Source	YEAR-TO- DATE	EXECUTIVE	HOUSE	SENATE	ENACTED
(B.) WATERWAYS BOATING PROGRAM					_		
1. Various Projects		Gross	\$11,075,000	\$1,400,000	\$1,400,000	\$1,400,000	\$1,400,000
		Federal	1,075,000	400,000	400,000	400,000	400,000
On-going appropriations:		Restricted	10,000,000	1,000,000	1,000,000	1,000,000	1,000,000
Local boating infrastructure maintenance & i	mprovements (waterways)	GF/GP	\$0	\$0	\$0	\$0	\$0
State boating infrastructure maintenance (fee	deral & waterways)						
A. Increase: Executive adds funding for fac	cility maintenance and	Gross		\$1,400,000	\$1,400,000	\$1,400,000	\$1,400,000
infrastructure projects at state harbors a	-	Federal		400,000	400,000	400,000	400,000
and for facility maintenance and infrastru	_	Restricted		1,000,000	1,000,000	1,000,000	1,000,000
accessible local harbors and boating acc		GF/GP		\$0	\$0	\$0	\$0
WATERWAYS BOATING PROGRAM SUBTOTA	AL	Gross		\$12,475,000	\$12,475,000	\$12,475,000	\$12,475,000
		Federal		\$1,475,000	\$1,475,000	\$1,475,000	\$1,475,000
		Restricted		\$11,000,000	\$11,000,000	\$11,000,000	\$11,000,000
		GF/GP		\$0	\$0	\$0	\$0
		0.70.		Ψο	Ψ	ΨΟ	ΨΘ
CAPITAL OUTLAY SUBTOTAL		Gross		\$34,075,000	\$34,075,000	\$34,075,000	\$34,075,000
		Federal		2,525,000	2,525,000	2,525,000	2,525,000
		Restricted		30,050,000	30,050,000	30,050,000	30,050,000
		GF/GP		\$1,500,000	\$1,500,000	\$1,500,000	\$1,500,000
				, , , ,	, , , ,	. , , ,	. , , , , , , , , , , , , , , , , , , ,

House		DEPARTM	MENT OF	NATURAL	RESOUR	CES	
FISCAL	Analyst: Austin Scot	t		Changes from Year-To-Date			
AGENCY		Funding Source	YEAR-TO- DATE	EXECUTIVE	HOUSE	SENATE	ENACTED
ONE-TIME BASIS APPROPRIATIONS		FTEs Gross Federal Private Restricted	0.0 \$8,495,800 0 6,000,000	0.0 \$40,410,900 0 0 (4,450,000)	0.0 (\$4,945,800) 0 0 (4,450,000)	0.0 \$33,221,600 0 (4,450,000)	0.0 \$38,439,200 0 0 (4,450,000)
A. Fish Hatchery Energy Efficiencie FY 2021-22	s	GF/GP Gross GF/GP	\$2,495,800	\$44,860,900 (\$1,995,800) (\$1,995,800)	(\$495,800) (\$1,995,800) (\$1,995,800)	\$37,671,600 (\$1,995,800) (\$1,995,800)	\$42,889,200 (\$1,995,800) (\$1,995,800)
B. Chronic Wasting Disease Testing FY 2021-22	9	Gross GF/GP		(\$500,000) (\$500,000)	\$500,000 \$500,000	\$0 \$0	\$0 \$0
C. Kalamazoo River watershed impi	rovements - capital outlay	Gross Restricted		(\$6,000,000) (6,000,000)	(\$6,000,000) (6,000,000)	(\$6,000,000) (6,000,000)	(\$6,000,000) (6,000,000)
D. Archives of Michigan Digitization FY 2022-23	1	Gross GF/GP		\$485,000 485,000	\$0 0	\$133,400 133,400	\$485,000 485,000
E. Equipment Lifecycle Replacement FY 2022-23	nt	Gross Restricted GF/GP		\$12,421,700 1,550,000 \$10,871,700	\$1,550,000 1,550,000 \$0	\$1,683,500 1,550,000 \$133,500	\$11,550,000 1,550,000 \$10,000,000
F. Great Lakes Research Vessel FY 2022-23		Gross GF/GP		\$4,000,000 4,000,000	\$0 0	\$4,000,000 4,000,000	\$4,000,000 4,000,000
G. Mass Timber Facility Newberry C FY 2022-23	Customer Service Center	Gross GF/GP		\$2,000,000 \$2,000,000	\$0 \$0	\$133,500 \$133,500	\$0 \$0
H. State Fish Hatchery Upgrades an FY 2022-23	d Improvements	Gross GF/GP		\$30,000,000 \$30,000,000	\$0 \$0	\$133,500 \$133,500	\$30,000,000 \$30,000,000
I. Body cameras for conservation of FY 2022-23	officers	Gross GF/GP		\$0 \$0	\$1,000,000 \$1,000,000	\$0 \$0	\$400,000 \$400,000
J. Mackinac Island State Park Infras FY 2022-23	structure and Maintenance	Gross GF/GP		\$0 \$0	\$0 \$0	\$35,000,000 \$35,000,000	\$0 \$0
K. Michigan State Park Endowment	Fund	Gross		\$0	\$0	\$133,500	\$0

House	D	EPARTI	IENT OF	NATURAL	RESOUR	CES	
FISCAL	Analyst: Austin Scott			Changes from Year-To-Date			
AGENCY		Funding Source	YEAR-TO- DATE	EXECUTIVE	HOUSE	SENATE	ENACTED
FY 2022-23		GF/GP		\$0	\$0	\$133,500	\$0


House	D	EPARTI	IENT OF	NATURAL	RESOUR	CES	
FI\$CAL	Analyst: Austin Scott	Analyst: Austin Scott Funding YEAR-TO- Source DATE	Changes from Year-To-Date				
AGENCY				EXECUTIVE	HOUSE	SENATE	ENACTED
ONE-TIME BASIS APPROPRIATIONS SUBTOT	AL	FTEs Gross	1	0.0 \$48,906,700	0.0 \$3,550,000	0.0 \$41,717,400	0.0 \$46,935,000
		Federal Private Restricted GF/GP		0 0 1,550,000 \$47,356,700	0 0 1,550,000 \$2,000,000	0 0 1,550,000 \$40,167,400	0 0 1,550,000 \$45,385,000
DEPARTMENT TOTAL		FTEs Gross IDG Federal Private Restricted GF/GP		2,418.8 \$534,152,200 203,100 93,630,000 7,039,200 337,504,200 \$95,775,700	2,360.9 \$473,558,000 203,100 93,499,900 7,039,200 324,735,900 \$48,079,900	2,360.9 \$524,890,800 203,100 93,630,000 7,039,200 337,504,200 \$86,514,300	2,418.8 \$535,482,800 203,100 93,630,000 7,039,200 340,206,500 \$94,404,000




•	SENATE Updates years & totals	Standard boilerplate
Gec. 201. Pursuant to section 30 of article IX of the state constitution of 1963, total state spending from state resources under part 1 for the fiscal year ending September 30, 2022 is \$365,807,800.00 and state spending from state resources to be paid to occal units of government for the fiscal year ending September 30, 2022 is \$365,807,800.00 and state spending from state resources to be paid to occal units of government for the fiscal year ending September 30, 2022 is \$300,491,100.00. The itemized statement below dentifies appropriations from which spending to occal units of government will occur: DEPARTMENT OF NATURAL RESOURCES Dam management grants	Updates years & totals	Standard boilerplate
ec. 201. Pursuant to section 30 of article IX of the tate constitution of 1963, total state spending from tate resources under part 1 for the fiscal year ending September 30, 2022 is \$365,807,800.00 and tate spending from state resources to be paid to local units of government for the fiscal year ending eptember 30, 2022 is 10,491,100.00. The itemized statement below lentifies appropriations from which spending to local units of government will occur: DEPARTMENT OF NATURAL RESOURCES Dam management grants		
tate constitution of 1963, total state spending from tate resources under part 1 for the fiscal year anding September 30, 2022 is \$365,807,800.00 and tate spending from state resources to be paid to ocal units of government for the fiscal year ending September 30, 2022 is 10,491,100.00. The itemized statement below dentifies appropriations from which spending to ocal units of government will occur: DEPARTMENT OF NATURAL RESOURCES Dam management grants		
Invasive species prevention and control		

FIS	SCAL AGENCY
	AGENCI ·

AGENCY	Next fiscal year						
Current fiscal year	EXECUTIVE	HOUSE	SENATE	ENACTED			
Appropriations Subject to Management and Budget Act	No change	No change	No change	Standard boilerplate			
Sec. 202. The appropriations authorized under this part and part 1 are subject to the management and budget act, 1984 PA 431, MCL 18.1101 to 18.1594.							
Acronyms Definitions	No change	No change	No change	Standard boilerplate			
Sec. 203. As used in this part and part 1: (a) "Department" means the department of natural resources. (b) "Director" means the director of the department. (c) "FTE" means full-time equated. (d) "IDG" means interdepartmental grant.							
Internet Availability of Required Reports Sec. 204. The department shall use the internet to fulfill the reporting requirements of this part. This requirement shall include transmission of reports via email to the recipients identified for each reporting requirement, or it shall include placement of reports on an internet site	No change	No change	Sec. 204. The departments and agencies receiving appropriations in part 1 shall use the internet to fulfill the reporting requirements of this part. This requirement shall include transmission of reports via email to the recipients identified for each reporting requirement, or it shall include placement of reports on an internet site.	Standard boilerplate			



FI\$CAL	DEPARTMENT OF NATU	JRAL RESOURCES – Boilerpla	ıte		
AGENCY		Next fiscal year			
	Current fiscal year		HOUSE	SENATE	ENACTED
Purchase of Foreign Goods and Services		No change	No change	No change	Standard boilerplate
Sec. 205. To the extent por 261 of the management at 431, MCL 18.1261, all of the appropriated in part 1: (a) The funds must not be a foreign goods or services, priced and of comparable or services, or both, are averaged to be preference must be given both, manufactured or businesses if they are concomparable quality. (c) Preference must be given both, that are manufactured must be given between the must be given be given between the must be given be given between the must be given b	and budget act, 1984 PA e following apply to funds used for the purchase of or both, if competitively quality American goods ailable. en to goods or services, provided by Michigan appetitively priced and of en to goods or services, actured or provided by aned and operated by				
Disciplinary Action Again	st State Employees	Deleted	No change	No change	Standard boilerplate
Sec. 206. The department action against an employ departmental agency in service because the employ member of the senate or unless the communication in department or agency take exercising its authority as p	ee of the department or the state classified civil byee communicates with a house or his or her staff, s prohibited by law and the king disciplinary action is				



AGENCY	Next fiscal year			
Current fiscal year	EXECUTIVE	HOUSE	SENATE	ENACTED
ac. 207. The department shall prepare a report on to-of-state travel expenses not later than January of each year. The travel report shall be a listing of travel by classified and unclassified employees tside this state in the immediately preceding fiscal ar that was funded in whole or in part with funds propriated in the department's budget. The report all be submitted to the senate and house propriations committees, the senate and house cal agencies, and the state budget director. The cort shall include the following information: The dates of each travel occurrence. The total transportation and related costs of ch travel occurrence, including the proportion nded with state general fund/general purpose venues, the proportion funded with state stricted revenues, and the proportion funded with her revenues.	No change	No change	Sec. 207. Consistent with section 217 of the management and budget act, 1984 PA 431, MCL 18.1217, the department receiving appropriations in part 1 shall prepare a report on out-of-state travel expenses not later than January 1 of each year. The travel report shall be a listing of all travel by classified and unclassified employees outside this state in the immediately preceding fiscal year that was funded in whole or in part with funds appropriated in the department's budget. The report shall be submitted to the senate and house appropriations committees, the senate and house fiscal agencies, and the state budget director. The report shall include the following information: (a) The dates of each travel occurrence. (b) The total transportation and related costs of each travel occurrence, including the proportion funded with state general fund/general purpose revenues, the proportion funded with federal revenues, and the proportion funded with other revenues.	Standard boilerplate



FISCAL	DEPARTMENT OF NATO	JKAL RESOURCES – Bollerplat	е		
AGENCY		Next fiscal year			
	Current fiscal year	EXECUTIVE	HOUSE	SENATE	ENACTED
Legal Services Sec. 208. Funds appropriation used by the department to legal services that are thattorney general. This prohilegal services for bonding outside services that authorizes.	hire a person to provide ne responsibility of the ibition does not apply to activities and for those	No change	No change	Sec. 208. Funds appropriated in part 1 may be used by a principal executive department, state agency, or authority to hire a person to provide legal services that the attorney general has the responsibility or the discretion to provide. A principal executive department, state agency, or authority may request reimbursement from the office of the attorney general for costs incurred for the purposes of hiring outside counsel to provide legal services.	Standard boilerplate
GF/GP Lapse Sec. 209. Not later than I budget office shall prepare that provides for estimate fund/general purpose approclose of the prior fiscal summarize the projecte fund/general purpose approdepartmental program or preshall be transmitted to the house appropriations command house fiscal agencies.	e and transmit a report es of the total general ropriation lapses at the year. This report shall ed year-end general opriation lapses by major rogram areas. The report chairs of the senate and	Sec. 209. Not later than December 31, the state budget office shall prepare and transmit a report that provides for estimates of the total general fund/general purpose appropriation lapses at the close of the prior fiscal year. This report shall summarize the projected year-end general fund/general purpose appropriation lapses by major departmental program or program areas. The report shall be transmitted to the chairpersons of the senate and house appropriations committees and the senate and house fiscal agencies.	No change	Concur with Executive	Standard boilerplate




Contingency Fund Transfer Authority


Sec. 210. In addition to the funds appropriated in part 1, there is appropriated an amount not to exceed \$5,000,000.00 for state restricted contingency authorization. These funds are not available for expenditure until they have been transferred to another line item in part 1 under section 393(2) of the management and budget act, 1984 PA 431, MCL 18.1393.

Next fiscal year

EXECUTIVE HOUSE SENATE ENACTED	
Sec. 210. (1) In addition to the funds appropriated in part 1, there is appropriated an amount not to exceed \$3,000,000.00 for federal contingency funds. These funds are not available for expenditure until they have been transferred to another line item in this article under section 393(2) of the management and budget act, 1984 PA 431, MCL 18.1393. (2) In addition to the funds appropriated in part 1, there is appropriated an amount not to exceed \$10,000,000.00 for state restricted contingency funds. These funds are not available for expenditure until they have been transferred to another line item in this article under section 393(2) of the management and budget act, 1984 PA 431, MCL 18.1393. (3) In addition to the funds appropriated in part 1, there is appropriated in amount not to exceed \$1,000,000.00 for private contingency funds. These funds are not available for expenditure until they have been transferred to another line item in this article under section 393(2) of the management and budget act, 1984 PA 431, MCL 18.1393. (3) In addition to the funds appropriated in part 1, there is appropriated an amount not to exceed \$1,000,000.00 for private contingency funds. These funds are not available for expenditure until they have been transferred to another line item in this article under section 393(2) of the management and budget act, 1984 PA 431, MCL 18.1393.	




AGENCY	Next fiscal year			
Current fiscal year	EXECUTIVE	HOUSE	SENATE	ENACTED
Sec. 211. The department shall cooperate with the department of technology, management, and budget to maintain a searchable website accessible by the public at no cost that includes, but is not limited to, all of the following for the department: (a) Fiscal year-to-date expenditures by category. (b) Fiscal year-to-date expenditures by appropriation unit. (c) Fiscal year-to-date payments to a selected vendor, including the vendor name, payment date, payment amount, and payment description. (d) The number of active department employees by job classification. (e) Job specifications and wage rates.	Sec. 211. From the funds appropriated in part 1, the department shall provide to the department of technology, management and budget information sufficient to maintain a searchable website accessible by the public at no cost that includes, but is not limited to, all of the following for each department or agency: (a) Fiscal year-to-date expenditures by category. (b) Fiscal year-to-date expenditures by appropriation unit. (c) Fiscal year-to-date payments to a selected vendor, including the vendor name, payment date, payment amount, and payment description. (d) The number of active department employees by job classification. (e) Job specifications and wage rates.	No change	Concur with Executive	Standard boilerplate




IFI%CAL		, , , , , , , , , , , , , , , , , , , ,			
AGENCY		Next fiscal year			
	Current fiscal year	EXECUTIVE	HOUSE	SENATE	ENACTED
Restricted Fund Revent Fund Balances Sec. 212. Within 14 days executive budget recomme shall cooperate with the provide the chairpersons of appropriations committees, senate and house appropriationatural resources, and the agencies with an annual restricted fund balances, projected revenues, and expenditures for the prior 2	after the release of the ndation, the department state budget office to f the senate and house the chairpersons of the ations subcommittees on senate and house fiscal eport on estimated state state restricted fund state restricted fund	Sec. 212. Within 14 days after the release of the executive budget recommendation, the department shall provide to the state budget office information sufficient to provide the senate and house appropriations chairs, the senate and house appropriations subcommittees chairs, and the senate and house fiscal agencies with an annual report on estimated state restricted fund balances, state restricted fund projected revenues, and state restricted fund expenditures for the fiscal years ending September 30, 2022 and September 30, 2023.	No change	Concur with Executive	Standard boilerplate
Website Scorecard		No change	No change	No change	Standard boilerplate
Sec. 213. The departmer publicly accessible well scorecard that identifies, updates key metrics that a improve the department's p	bsite, a department tracks, and regularly ire used to monitor and				
Identification of Legacy C	costs	Updates totals	Updates totals	Updates totals	Standard boilerplate
Sec. 214. Total authorized sources under part 1 for le year ending September 30 \$43,528,600.00. From this appropriations for pensionestimated at \$24,387,1 appropriations for retiree hare estimated at \$19,141,50	gacy costs for the fiscal, 2022 are estimated at a amount, total agency related legacy costs are 00.00. Total agency ealth care legacy costs				



HSCAL.					
AGENCY		Next fiscal year			T
	Current fiscal year	EXECUTIVE	HOUSE	SENATE	ENACTED
Businesses in Econo Depressed Communities	omically Deprived or	No change	No change	Deleted	Standard boilerplate
Sec. 215. To the extent management and budget at 18.1101 to 18.1594, the reasonable steps to ensure and depressed communi perform contracts to provide both. The director shall st with which the department with certified businesses in communities for services, s	act, 1984 PA 431, MCL director shall take all businesses in deprived ties compete for and eservices or supplies, or rongly encourage firms contracts to subcontract depressed and deprived				
FTE Vacancies and Remo	te Work Report	Deleted	Updates year	Updates year	Standard boilerplate
Sec. 216. (1) On a quarter shall report to the senate a committees, the senate ar subcommittees on natural reand house fiscal agencies to (a) The number of FTEs in pand civil service classification (b) A comparison by line ite authorized from funds approactual number of FTEs empactual number of FTEs empactual number of FTEs empactual number of FTEs empactual number of the reporting properties (2) By March 1 of the department shall report to appropriations committees appropriations subcommittees and the senate and hour following information: (a) Number of employees remote work in 2021. (b) Number of employees remotely and the actual number of employees remotely in the current report (c) Estimated net cost saviwork. (d) Reduced use of office remote work.	and house appropriations and house appropriations are sources, and the senate the following information: pay status by type of staff from one of the number of FTEs appriated in part 1 to the ployed by the department period. Current fiscal year, the the senate and house are the senate and house are son natural resources, see fiscal agencies the statut were engaged in the senate and house at that were engaged in the senate authorized to work the senate and house are fiscal agencies the statut were engaged in the senate authorized to work the				




AGENCY		Next fiscal year			
AGENCY .	Current fiscal year	EXECUTIVE	HOUSE	SENATE	ENACTED
Expending Available Wor	k Project Authorization	Deleted – unenforceable	No change	No change	Standard boilerplate
possible for the department	part 1 shall, to the extent t, not be expended until all prization available for the t.				
State Administrative Boa	rd Transfers	Deleted – unenforceable	No change	No change	Standard boilerplate
Sec. 218. If the state ad under section 3 of 1921 F funds from an amount appreciation in the members each house, intertransfer f particular department, boar institution.	A 2, MCL 17.3, transfers repriated under part 1, the rrent resolution adopted by elected to and serving in unds within part 1 for the				
Receipt and Retention of	Reports	Deleted	No change	Deleted	Standard boilerplate
Sec. 219. The department appropriations in part 1 sha of all reports funded from Federal and state guideline term retention of records department may electronical unless otherwise require guidelines.	Il receive and retain copies appropriations in part 1. es for short-term and long- shall be followed. The ally retain copies of reports				
Report on Policy Chang Public Acts Affecting Dep	ges Made to Implement partment	Deleted	No change	Deleted	Standard boilerplate
Sec. 220. The department of April 1 on each specific of mplement a public act affect ook effect during the price senate and house appropriate and house subcesources, the joint commules, and the senate and house and the senate and house and the senate and house and the senate	policy change made to ting the department that or calendar year to the riations committees, the committees on natural nittee on administrative				




FISCAL	DEPARTMENT OF NATI	URAL RESOURCES – Boi	ierpiate		
AGENCY		Next fiscal year			
	Current fiscal year	EXECUTIVE	HOUSE	SENATE	ENACTED
Severance Reporting		Deleted	Updates years	Updates years	Standard boilerplate
compensation that is both termination of employmen wages or benefits earne	of the following: and senate appropriations d senate fiscal agencies, by offices, and the state of severance pay for a sty director, or other high- and not later than 14 days ment with the director or e of the director or official ace pay must be included as subdivision. It site that posts any of 6 weeks of wages, on held by the former diving severance pay. It to the house and senate tees on the department mate fiscal agencies, the offices, and the state amount of severance pay ent employees during the over 30, 2021 and the total ent employees that were during the fiscal year				

COVID-19 Vaccine Disclosure	Deleted	No change	Deleted	Standard boilerplate
COVID TO VICONIO DIOGNOCATO	20000	Tro onango	Bolotod	Otandara bonorpiato
Sec. 222. (1) Any department, agency, board,				
commission, or public officer that receives funding				
under part 1 shall not:				
(a) Require as a condition of accessing any facility or				
receiving services that an individual provide proof that				
he or she has received a COVID-19 vaccine except				
as provided by federal law or as a condition of				
receiving federal Medicare or Medicaid funding.				
(b) Produce, develop, issue, or require a COVID-19				
vaccine passport.				
(c) Develop a database or make any existing				
database publicly available to access an individual's				
COVID-19 vaccine status by any person, company, or				
governmental entity.				
(d) Require as a condition of employment that an				
employee or official provide proof that he or she has				
received a COVID-19 vaccine. This subdivision does				
not apply to any hospital, congregate care facility, or				
other medical facility or any hospital, congregate care				
facility, or other medical facility operated by a local				
subdivision that receives federal Medicare or				
Medicaid funding.				
(2) A department, agency, board, commission, or				
public officer may not subject any individual to any				
negative employment consequence, retaliation, or				
retribution because of that individual's COVID-19				
vaccine status.				
(3) Subsection (1) does not prohibit any person,				
department, agency, board, commission, or public				
officer from transmitting proof of an individual's				
COVID-19 vaccine status to any person, company, or				
governmental entity, so long as the individual provides				
affirmative consent.				
(4) If a department, agency, board, commission,				
subdivision, or official or public officer is required to				
establish a vaccine policy due to a federal mandate, it				
must provide exemptions to any COVID-19 vaccine				
policy to the following individuals:				
(a) An individual for whom a physician certifies that a				
COVID-19 vaccine is or may be detrimental to the				
individual's health or is not appropriate.				
(b) An individual who provides a written statement to				
the effect that the requirements of the COVID-19				
vaccine policy cannot be met because of religious				
convictions or other consistently held objection to				
immunization.				



IFISCALI					
AGENCY		Next fiscal year			
	Current fiscal year	EXECUTIVE	HOUSE	SENATE	ENACTED
(5) As used in this section person appointed by the executive department of appointed official of this state.	e governor or another ficial or an elected or				
Game and Fish Protection	n Fund Appropriations	Updates totals	Updates totals	Updates totals	Updates totals
Sec. 223. (1) In addition to part 1, there is appropriate restricted funds up to the department of technology, Game and fish protection fi Michigan state waterways for Park improvement fund	and from the following state following amounts to the management, and budget: Jund				
(2) In addition to the mon- there is appropriated fr restricted funds up to the attorney general: Game and fish protection for Michigan state waterways for	om the following state following amounts to the und\$654,900	Updates totals	Updates totals	Updates totals	Updates totals
(3) In addition to the monthere is appropriated frestricted funds up to the legislative auditor general: Game and fish protection full Michigan state waterways for the months of the mo	om the following state following amounts to the und\$34,800	Updates totals	Updates totals	Updates totals	Updates totals
(4) In addition to the mon- there is appropriated fr restricted funds up to the department of treasury: Game and fish protection for Michigan state waterways to Michigan natural resources	om the following state following amounts to the und	Updates totals	Updates totals	Updates totals	Updates totals



IFI SCAL		<u>'</u>			
AGENCY		Next fiscal year			
	Current fiscal year	EXECUTIVE	HOUSE	SENATE	ENACTED
(5) In addition to the monthere is appropriated for restricted funds to the civiliamount calculated for each of article XI of the state cor (a) Game and fish protection (b) Michigan state waterwa (c) Park improvement fund. (d) Forest development fund. (e) Michigan natural resour (f) Michigan state parks end (g) Nongame wildlife fund.	om the following state il service commission the fund pursuant to section 5 estitution of 1963: on fund. ys fund. d. ces trust fund.	(5) In addition to the amounts appropriated in part 1, available resources from the from the following state restricted funds are appropriated to the civil service commission at the amount calculated for each fund pursuant to section 5 of article XI of the state constitution of 1963: (a) Michigan conservation and recreation legacy fund. (b) Forest development fund. (c) Michigan natural resources trust fund. (d) Michigan state parks endowment fund. (e) Nongame wildlife fund.	Executive	(5) In addition to the money appropriated in part 1, there is appropriated from the following state restricted funds to the civil service commission the amount calculated for each fund pursuant to section 5 of article XI of the state constitution of 1963: (a) Michigan conservation and recreation legacy fund. (b) Forest development fund. (c) Michigan natural resources trust fund. (d) Michigan state parks endowment fund. (e) Nongame wildlife fund.	Executive
Game and Fish Protection	n Trust Fund Transfer	Updates year	Updates year	Updates year	Updates year
Sec. 224. Pursuant to secti resources and environment 451, MCL 324.43703, there game and fish protection to fish protection account of the and recreation legacy fund fiscal year ending September 1.5 per section 2.2 per sec	tal protection act, 1994 PA e is appropriated from the rust fund to the game and the Michigan conservation id, \$6,000,000.00 for the				



FISCAL AGENCY		Next fiscal year			
	Current fiscal year	EXECUTIVE	HOUSE	SENATE	ENACTED
Contracts and Grants t Colleges and Universities	for Local Governments, s, Nonprofits	Deleted	No change	No change	No change
provide grants to local nstitutions of higher organizations to support appropriations in part 1. contracts and grants inclu- contracts and grants for isheries management, for	ent may contract with or I units of government, education, or nonprofit activities authorized by As used in this section, de, but are not limited to, r research, wildlife and est management, invasive ntrol, and natural resource-				
			Remote Working Prohibition Sec. 240. An executive branch department, agency, board, or commission that receives funding under part 1 shall not permit a state employee who was not working remotely, either full-time or part-time, before February 28, 2020 to work remotely, either full-time or part-time, during the current fiscal year.		Standard boilerplate
			Emergency Notification to Legislators Sec. 241. When the department activates the incident management team to protect life or property, within 6 hours the department shall notify the senate and house members within whose district the site is located.		House

AGENCY

FISCAL	DEPARTMENT OF NATURAL RESOURCES - Boilet plate						
AGENCY		Next fiscal year					
	Current fiscal year	EXECUTIVE	HOUSE	SENATE	ENACTED		
DEPARTMENT INITIATIVE	<u> </u>	No change	No change	No change	No change		
Invasive Species Initiative	9						
Sec. 251. From the amounts appropriated in part 1 for invasive species prevention and control, the department shall allocate not less than \$3,600,000.00 for grants for the prevention, detection, eradication, and control of invasive species.							
DEPARTMENT SUPPORT	SERVICES	Updates year	Updates year	Updates year	Updates year		
Land Acquisition Fee Cha	arges						
Sec. 302. The department may charge land acquisition projects appropriated for the fiscal year ending September 30, 2022, and for prior fiscal years, a standard percentage fee to recover actual costs, and may use the revenue derived to support the land acquisition service charges provided for in part 1.							
Land Sale Revenue		No change	No change	No change	No change		
Sec. 303. As appropriated in part 1, the department may charge both application fees and transaction fees related to the exchange or sale of state-owned land or rights in land authorized by part 21 of the natural resources and environmental protection act, 1994 PA 451, MCL 324.2101 to 324.2165. The fees shall be set by the director at a rate that allows the department to recover its costs for providing these services.							




FISCAL	DEFARTMENT OF NATURAL RESOURCES - Boilerplate					
AGENCY		Next fiscal year				
	Current fiscal year	EXECUTIVE	HOUSE	SENATE	ENACTED	
COMMUNICATION AND C	<u>USTOMER SERVICES</u>	Deleted	Updates year	Updates year	Updates year	
Land Transactions						
Sec. 408. By October 21, submit to the senate and subcommittees on natural reland transactions approved to commission in the fiscal yea 2021. For each land transinclude the size of the permunicipality in which the paramount of the transaction, the transaction, and whet purchase, public auction, conveyance.	I house appropriations esources a report on all by the natural resources in ending September 30, action, the report shall earcel, the county and recel is located, the dollar the fund source affected ther the transaction is by					

FI\$CAL	DEPARTMENT OF NATURAL RESOURCES – Boilerplate						
AGENCY		Next fiscal year					
	Current fiscal year	EXECUTIVE	HOUSE	SENATE	ENACTED		
WILDLIFE DIVISION	WILDLIFE DIVISION		No change	No change	No change		
USDA Wildlife Services Deer Harvesting							
Sec. 506. The United States Department of Agriculture, Wildlife Services, is encouraged to harvest all deer during targeted removal required under the enhanced wildlife biosecurity program.							

Antlerless Deer License Discounts	Sec. 507. (1) With the	Concur with Executive but retain	No change	Deleted
7	authority vested in section	Feb. 1 date	i i i i i i i i i i i i i i i i i i i	20.000
Sec. 507. (1) With the authority vested in section	43521 of the natural			
43521 of the natural resources and environmental	resources and environmental			
protection act, 1994 PA 451, MCL 324.43521, the	protection act, 1994 PA 451,			
department may discount the price of antlerless deer	MCL 324.43521, the			
licenses to \$5.00 for deer management units 452 and	department may discount the			
487 to achieve a harvest or management objective for	price of antlerless deer			
that species.	licenses to \$5.00 for deer			
(2) From the funds appropriated in part 1 for wildlife	management units 452 and			
management, up to \$505,000.00 from the general	487 to achieve a harvest or			
fund shall be credited to the game and fish protection	management objective for that			
account to supplant lost revenue that would otherwise	species.			
be collected from full-price antlerless deer licenses	(2) From the funds			
sold for deer management units 452 and 487 pursuant	appropriated in part 1 for			
to the fees set in section 43527a of the natural	wildlife management, up to			
resources and environmental protection act, 1994 PA	\$505,000.00 from the general			
451, MCL 324.43527a, if not for the discount in	fund shall be credited to the			
subsection (1). The state budget director shall	game and fish protection			
authorize the expenditure of these funds only upon	account to supplant lost			
confirmation of the license discount under subsection	revenue that would otherwise			
(1).	be collected from full-price			
(3) The department may terminate the discount in	antlerless deer licenses sold			
subsection (1) once the lost revenue from that	for deer management units			
discount reaches \$505,000.00.	452 and 487 pursuant to the			
(4) If lost revenue from the discount in subsection (1)	fees set in section 43527a of			
does not exceed \$505,000.00 by February 1, the	the natural resources and			
department shall then terminate the discount in	environmental protection act,			
subsection (1) and allocate the remaining funds to the	1994 PA 451, MCL			
deer habitat improvement partnership initiative.	324.43527a, if not for the			
	discount in subsection (1).			
	The state budget director shall			
	authorize the expenditure of these funds only upon			
	confirmation of the license			
	discount under subsection (1).			
	(3) The department may			
	terminate the discount in			
	subsection (1) once the lost			
	revenue from that discount			
	reaches \$505,000.00.			
	(4) Should lost revenue from			
	the discount in subsection (1)			
	not exceed \$505,000.00 by a			
	date to be specified by the			
	department but not before			
	November 15, the department			

November 15, the department shall then terminate the



FI%CAL								
AGENCY		Next fiscal year						
	Current fiscal year	EXECUTIVE	HOUSE	SENATE	ENACTED			
		discount in subsection (1) and allocate the remaining funds to costs associated with testing deer for chronic wasting disease that were harvested outside the areas designated by the department as chronic wasting disease surveillance areas where sample collection sites are available. (5) The department shall implement subsection (4) in a form and manner prescribed by the department.						
FISHERIES DIVISION		Deleted	No change	Deleted	Deleted			
Stream Habitat Improvem								
Sec. 601. (1) From the appropriation in part 1 for aquatic resource mitigation, not more than \$758,000.00 shall be allocated for grants to watershed councils, resource development councils, soil conservation districts, local governmental units, and other nonprofit organizations for stream habitat stabilization and soil erosion control. (2) The fisheries division in the department shall develop priority and cost estimates for all projects recommended for grants under subsection (1).								

FI\$CAL	
AGENCY	

_ _

FISCAI	DEPARTMENT OF NATI	JRAL RESOURCES – Boilerplat	e		
AGENCY		Next fiscal year			
	Current fiscal year	EXECUTIVE	HOUSE	SENATE	ENACTED
Water Control Structure	Certification	Deleted – unenforceable	Deleted	Deleted	Deleted
Sec. 602. As a condition of management appropriation department shall not in process for water control waterways. The department appropriated in part 1 all ror requirements that the either of the following: (a) The department of entire and energy as a condition control act, 33 US (b) The Federal Energy Real a condition of licensing uncontrol uncontrol of USC 791a to 825r.	ons under part 1, the inpede the certification structures on Michigan int shall fund from funds non-water-quality studies department requests of vironment, Great Lakes, tion for issuance of a 401 of the federal water GC 1341.				
FOREST RESOURCES DIVISION Timber Marking Sec. 802. (1) From the funds appropriated in part 1, the department shall provide quarterly reports on the number of acres of state forestland marked or treated for timber harvesting. (2) The department shall complete and deliver these reports, within 45 days after the end of each fiscal quarter, to the senate and house appropriations subcommittees on natural resources and the standing committees of the senate and house with primary responsibility for issues with natural resources. The report must contain the following information: (a) The number of acres prepared in the last quarter and the year to date total. (b) The number of acres sold in the last quarter and the year to date total. (c) The amount of revenue generated by the sale and harvesting of state land in the last quarter and		Sec. 802. From the funds appropriated in part 1, the department shall provide quarterly reports on the number of acres of state forestland prepared for timber harvest to the senate and house appropriations subcommittees on natural resources and the standing committees of the senate and house of representatives with primary responsibility for natural resources issues. The department shall complete and deliver these reports by 45 days after the end of the fiscal quarter.	No change	No change	Executive



Federal	Forest	Fire	Compact	Expenditure
Authoriz	ation		•	-

Current fiscal year

Sec. 803. In addition to the money appropriated in part 1, the department may receive and expend money from federal sources to provide response to wildfires as required by a compact with the federal government. If additional expenditure authorization is required, the department shall notify the state budget office that expenditure under this section is required. The department shall notify the house and senate appropriations subcommittees on natural resources and the house and senate fiscal agencies by November 1 of the expenditures under this section during the fiscal year ending September 30, 2021.

Next fiscal year

	EXECUTIVE	HOUSE	SENATE	ENACTED
O	Sec. 803. In addition to the money appropriated in part 1, the department may receive and expend money from federal sources to provide response to wildfires and hazard incidents as required by a compact with the federal government. If additional expenditure authorization is required, the department shall notify the state budget office that expenditure under this section is required. The department shall notify the house and senate appropriations subcommittees on natural resources and the house and senate fiscal agencies by November 1 of the expenditures under this section during the fiscal year ending September 30, 2022.	Concur with Executive	Concur with Executive	Concur with Executive




AGENCY		Next fiscal year				
	Current fiscal year	EXECUTIVE	HOUSE	SENATE	ENACTED	
Disaster and Emergency	Contingency Fund	No change	No change	No change	No change	
act, 1976 PA 390, MCL 30 (2) Funds appropriated u not be expended unless recommends the expend notifies the house and appropriations. By Dece department shall provide a house fiscal agencies and the use of the disaster and fund during the prior fiscal (3) If Federal Emergence (FEMA) reimbursement is from the disaster and emethe federal revenue shad disaster and emergency of	ated from the disaster and and up to \$800,000.00 to elated to any disaster as emergency management 0.402. Inder subsection (1) shall the state budget director atture and the department senate committees on mber 1 each year, the areport to the senate and the state budget office on demergency contingency approved for costs paid argency contingency fund, and shall be carried funds aster and emergency ose of the fiscal year shall fund and shall be carried					



FID CAL		Next fiscal year		Next fiscal year				
AGENCY	Current fiscal year	EXECUTIVE	HOUSE	SENATE	ENACTED			
W ENFORCEMENT	· · · · · · · · · · · · · · · · · · ·	Deleted	No change	No change	No change			
owmobile Law Enforc	ement Grants							
owmobile law enforcement the department to provide the department to provide the department to provide the department agencies to tural resources and envious 4 451, MCL 32 cluding rules promulgated dinances enacted pursupartment shall constitution forcement hours and to owmobile trails in each coants. Any funds not district to the snowmobile releated under section sources and environment 4 451, MCL 324.82111	riation in part 1 for ent grants shall be used ide grants to county law enforce part 821 of the ronmental protection act, 4.82101 to 324.82161, ed under that part and uant to that part. The ider the number of the number of miles of county in allocating these ibuted to counties revert gistration fee subaccount 82111 of the natural ntal protection act, 1994. Counties shall provide department on the use of er this section.							
e marine safety grant prouse appropriations sult sources and the senate at December 1. The reallowing information for tall amount of revenue gistrations, the amount of tety fund, and the expearine safety fund, in expended for department at gencies, the law enforcer counties. The report stribution methodology u	shall provide a report on ogram to the senate and occumittees on natural and house fiscal agencies eport shall include the the preceding year: the received for watercraft deposited into the marine enditures made from the including the amounts idministration, other state ment division, and grants shall also include the sed by the department to y grants and a list of the	Deleted	No change	No change	No change			



FISCAL		UKAL RESOURCES - Boilerplate				
AGENCY		Next fiscal year				
	Current fiscal year	EXECUTIVE	HOUSE	SENATE	ENACTED	
<u>GRANTS</u>		Updates year	Updates year	Updates year	Updates year	
Federal Mineral Royalt Governmental Units	y Payments to Local					
Sec. 1001. Federal pass-through funds to local institutions and governments that are received in amounts in addition to those included in part 1 for grants to communities - federal oil, gas, and timber payments and that do not require additional state matching funds are appropriated for the purposes intended. By November 30, the department shall report to the senate and house appropriations subcommittees on natural resources, the senate and house fiscal agencies, and the state budget director on all amounts appropriated under this section during the fiscal year ending September 30, 2021.						
CAPITAL OUTLAY		No change	No change	No change	No change	
Capital Outlay Appropriat	tions Carryforward					
Sec. 1103. The appropriations in part 1 for capital outlay shall be carried forward at the end of the fiscal year consistent with section 248 of the management and budget act, 1984 PA 431, MCL 18.1248.						
ONE-TIME APPROPRIATI	<u>ONS</u>	Deleted	Updates year	Updates year	Updates year	
Chronic Wasting Disease Sec. 1201. From the funds chronic wasting disease (12022 deer hunting season, at least 1 CWD check static during any deer season in a in a core CWD area, a CWI core CWD surveillance area.	appropriated in part 1 for CWD) testing, before the the department shall make on or drop station available any county that is included D management zone, or a					



AGENCY		Next fiscal year					
	Current fiscal year	EXECUTIVE	HOUSE	SENATE	ENACTED		
Kalamazoo River Watershed Improvements – Capital Outlay		Deleted	Deleted	Deleted	Deleted		
Sec. 1202. From the funds appropriated in part 1, the department may provide project funds for Kalamazoo River watershed improvements in a form and manner prescribed by the department and in accordance with the Kalamazoo River Supplemental Restoration Plan. In addition to the funds appropriated in part 1, any interest or earnings from the settlement payments from NCR Corporation under the consent decree entered on December 2, 2020, in United States v NCR Corporation, Case No. 1:19-CV-1041 (WD Mich) deposited into the environmental protection fund are appropriated and may be expended for Kalamazoo River watershed improvements.							



FISCAL	DEPARTMENT OF NATURAL RESOURCES - Boilerplate							
AGENCY		Next fiscal year						
	Current fiscal year	EXECUTIVE	HOUSE	SENATE	ENACTED			
				Great Lakes Research Vessel	Senate			
				Sec. 1202. Sec. 1202. (1) From				
				the appropriation in part 1 for Great				
				Lakes vessel modernization, the department shall provide a				
				replacement of the Lake Michigan				
				survey vessel at the end of its				
				expected lifecycle with a modern vessel of a similar size. The				
				replacement should modernize the				
				vessel, increasing efficiency and				
				safety, and reduce the emissions and overall maintenance costs of				
				the vessel. It is the intent of the				
				legislature that the vessel be				
				completed by a Michigan-based vessel manufacturer.				
				(2) The unexpended funds				
				appropriated in part 1 for Great Lakes vessel modernization are				
				designated as a work project				
				appropriation, and any				
				unencumbered or unallotted funds shall not lapse at the end of the				
				fiscal year and shall be available				
				for expenditure for the project				
				under this section until the project has been completed. The following				
				is in compliance with section 451a				
				of the management and budget act, 1984 PA 431, MCL 18.1451a:				
				(a) The purpose of the project is to				
				replace and upgrade the Lake				
				Michigan survey vessel. (b) The project will be				
				accomplished primarily by utilizing				
				contracts with service providers.				
				(c) The total estimated cost of the project is \$4,000,000.00.				
				(d) The tentative completion date is				
				September 30, 2024.				



FISCAL	DEPARTMENT OF NATURAL RESOURCES - Boilerplate						
AGENCY		Next fiscal year					
	Current fiscal year	EXECUTIVE	HOUSE	SENATE	ENACTED		
				Mackinac Island State Park Infrastructure and Maintenance	Deleted		
				Sec. 1203. (1) From the appropriation in part 1 for Mackinac Island State Park infrastructure and maintenance, the department shall allocate \$30,000,000.00 to the Mackinac Island State Park to reduce the park's maintenance and repair backlog and allocate \$5,000,000.00 for the renovation of a scout barracks within the park. (2) The unexpended funds appropriated in part 1 for Mackinac Island State Park infrastructure and maintenance are designated as a work project appropriation, and any unencumbered or unallotted funds shall not lapse at the end of the fiscal year and shall be available for expenditure for projects under this section until the projects have been completed. The following is in compliance with section 451a of the management and budget act, 1984 PA 431, MCL 18.1451a: (a) The purpose of the projects is to reduce the park's maintenance and repair backlog and renovate facilities. (b) The projects will be accomplished primarily by utilizing contracts with service providers. (c) The total estimated cost of all projects is \$35,000,000.00. (d) The tentative completion date is September 30, 2027.			