

## Budget Briefing: State Police

Kent Dell, Fiscal Analyst

January 2017

## **Briefing Topics**

- $\,\circ\,$  Funding Sources
- Appropriation Areas
- Major Budget Topics

#### **Department State Police**

The Department of State Police – also known as the Michigan State Police (MSP) – provides law enforcement and public safety services throughout the state. In addition to the MSP's primary law enforcement, criminal investigation, and traffic safety duties, the department is also responsible for the administration and implementation of state programs, technologies, and services that enhance the capabilities and coordination of federal, state, and local law enforcement criminal justice agencies.

The MSP provides services that include, but are not limited to:

- Patrol of major state highways
- Records and information management and sharing
- Criminal investigations and forensic science services
- Special services, such as aviation, dive teams, SWAT, and bomb squads
- Coordination of disaster relief and homeland security efforts
- Commercial vehicle regulation and enforcement, and school bus inspections
- Establishment and upholding of law enforcement standards, and provision of grants to local law enforcement agencies

#### **Key Budget Terms**

**Fiscal Year:** The state's fiscal year (FY) runs from October to September. FY 2016-17 is October 1, 2016 through September 30, 2017.

**Appropriation:** Authority to expend funds. An appropriation is not a mandate to spend. Constitutionally, state funds cannot be expended without an appropriation by the Legislature.

**Line Item:** Specific appropriation amount in a budget bill which establishes spending authorization for a particular program or function.

**Boilerplate:** Specific language sections in a budget bill which direct, limit, or restrict line item expenditures, express legislative intent, and/or require reports.

**Lapse:** Appropriated amounts that are unspent or unobligated at the end of a fiscal year. Appropriations are automatically terminated at the end of a fiscal year unless designated as a multi-year work project under a statutory process. Lapsed funds are available for expenditure in the subsequent fiscal year.

Note: Unless otherwise indicated, historical budget figures in this presentation have <u>not</u> been adjusted for inflation.

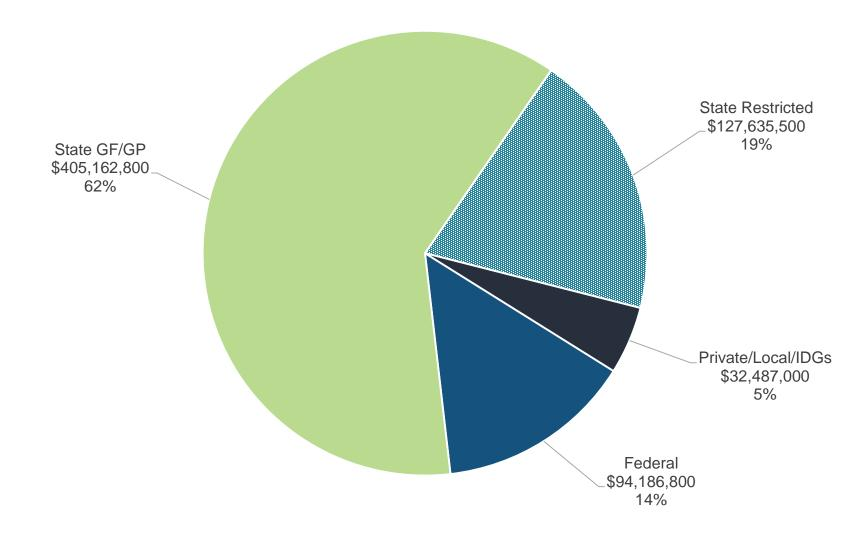
# **Funding Sources**

## FY 2016-17 MSP Budget

Fund Source	Funding	Description
Gross Appropriations	\$659,472,100	Total spending authority from all revenue sources
Interdepartmental Grants (IDG) Revenue	26,580,400	Funds received by one state department from another state department, usually for services provided
Adjusted Gross Appropriations	\$632,891,700	Gross appropriations excluding IDGs; avoids double counting when adding appropriation amounts across budget areas
Federal Revenue	94,186,800	Federal grant or matching revenue; generally dedicated to specific programs or purposes
Local Revenue	5,828,500	Revenue received from local units of government for state services
Private Revenue	78,100	Revenue from individuals and private entities, including payments for services, grants, and other contributions
State Restricted Revenue	127,635,500	State revenue restricted by the State Constitution, state statute, or outside restriction that is available only for specified purposes; includes most fee revenue
State General Fund/General Purpose (GF/GP) Revenue	\$405,162,800	Unrestricted revenue from taxes and other sources available to fund basic state programs and other purposes determined by the Legislature

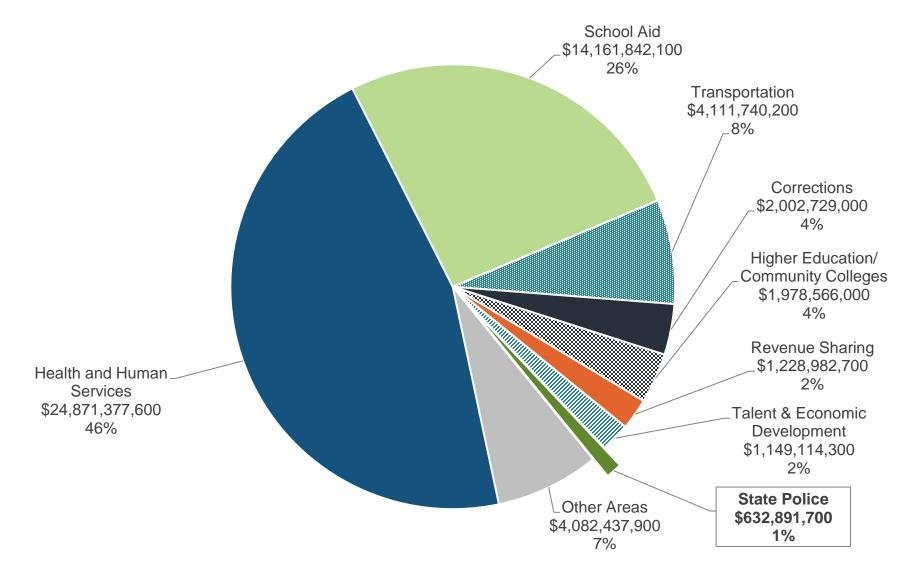
#### FY 2016-17 Fund Sources

Approximately 61% of the **\$659 million** MSP budget consists of discretionary GF/GP funds.



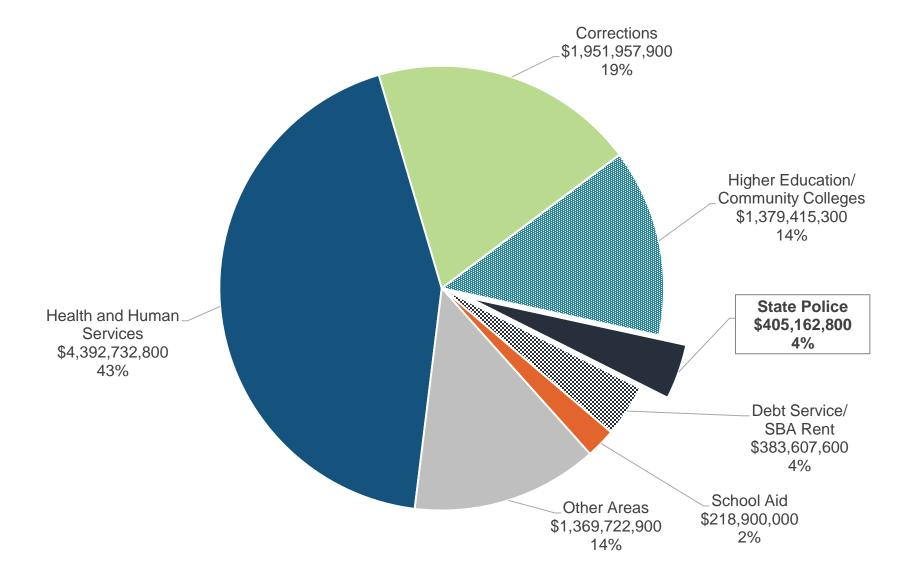
#### **MSP Share of Total State Budget**

The MSP budget represents approximately 1% of the **\$54.2 billion** state budget (adjusted gross) for FY 2016-17.



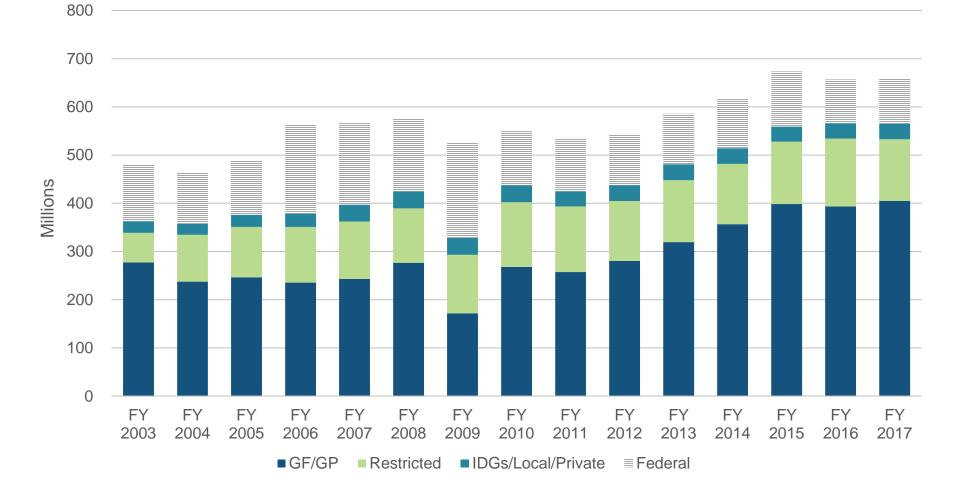
#### **MSP Share of Total GF/GP Budget**

The MSP budget represents approximately 4% of the **\$10.1 billion** state GF/GP budget appropriations for FY 2016-17.



#### **MSP Funding History**

Funding for State Police has grown by approximately 38% since FY 2002-03. Increases in FY 2012-13, 2013-14, and 2014-15 are largely due to Trooper Recruit Schools undertaken to offset promotions and separations and rebuild strength, as well as one-time disaster assistance in FY 2014-15 in response to flash-flooding in the Detroit area.



# **Appropriation Areas**

#### **MSP Appropriation Areas**

**Executive Direction and Departmental Services:** Unclassified personnel, fleet costs, lease obligations and state-owned property costs, management and accounting staff, executive protection, and various administrative sections.

**Law Enforcement Services:** Biometric and forensic science services, the Criminal Justice Information Center, the staff and operations of the state 9-1-1 administration, community service and grants to local criminal justice agencies, the Michigan Youth Leadership Academy, and the Training Division, which provides training to personnel across the department.

**Michigan Commission on Law Enforcement Standards (MCOLES):** Development of training curricula and law enforcement standards, issuance and revocation of law enforcement licensure, the Public Safety Officers Benefit Program, and partial reimbursement of the costs to local law enforcement agencies to train employed officer candidates.

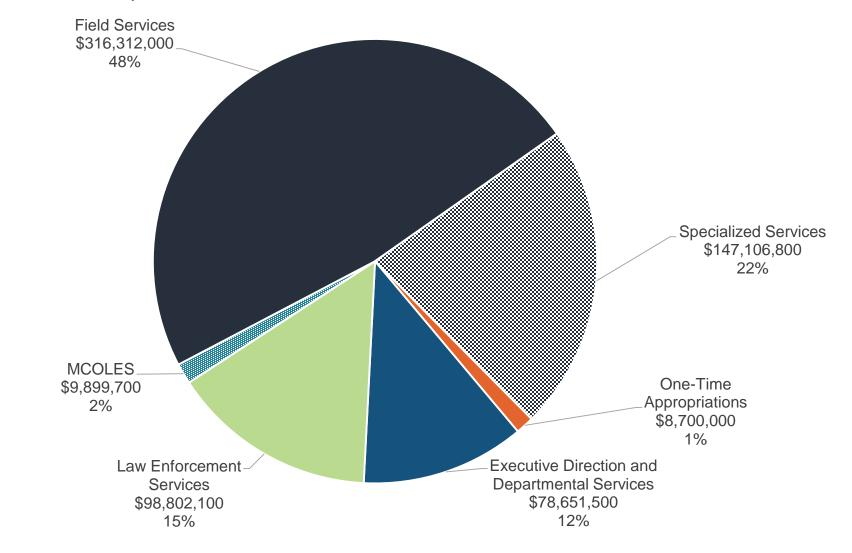
**Field Services:** Officers and enlisted personnel, law enforcement operations of the seven MSP districts and their associated posts, casino gaming oversight and tobacco tax fraud enforcement, and the Secure Cities Partnership, which provides MSP services to select, distressed cities.

**Specialized Services:** Grants to local law enforcement agencies to patrol secondary roads, commercial vehicle regulation and enforcement, the State Emergency Operations Center and other disaster-related training and response operations, highway safety planning, the Michigan Intelligence Operations Center, and the Special Operations Division, which oversees and operations MSP special service teams (e.g., aviation and SWAT).

**One-Time Appropriations:** The FY 2016-17 budget includes one-time funding for Trooper Recruit School, sexual assault prevention grants to colleges and universities, implementation of an advanced 9-1-1 system, providing traffic control services to Michigan International Speedway, and school safety grants to public and private K-12 schools.

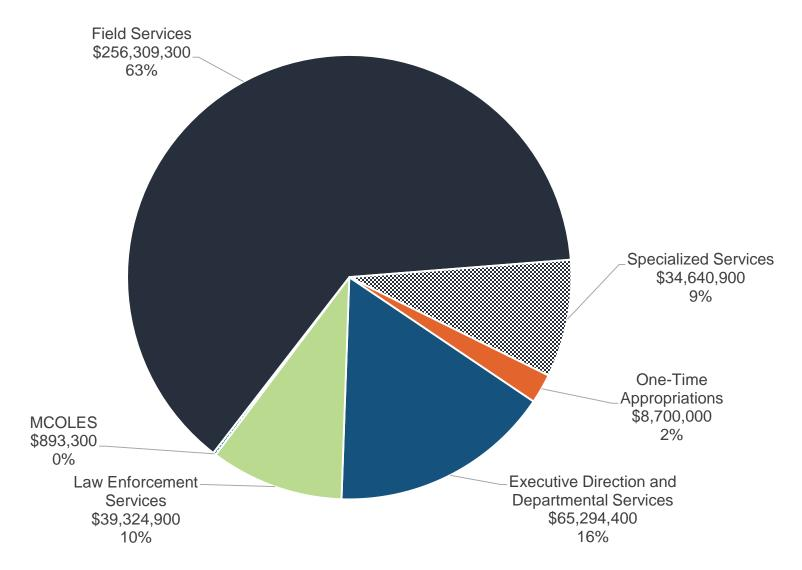
#### FY 2016-17 Gross Appropriations

Approximately 48% of the **\$659 million** MSP budget consists of the Field Services appropriation unit, which includes the general law enforcement and criminal investigation operations of the department.



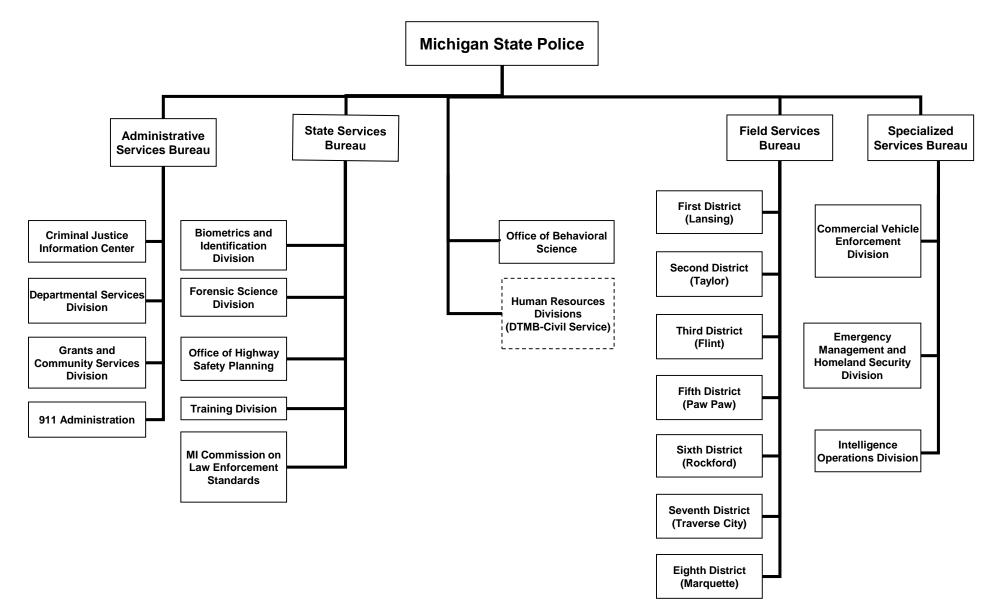
#### FY 2016-17 GF/GP Appropriations

GF/GP funds (totaling **\$405.2 million**) are also more heavily concentrated in Field Services, which accounts for 63% of the total GF/GP appropriations to the MSP budget.



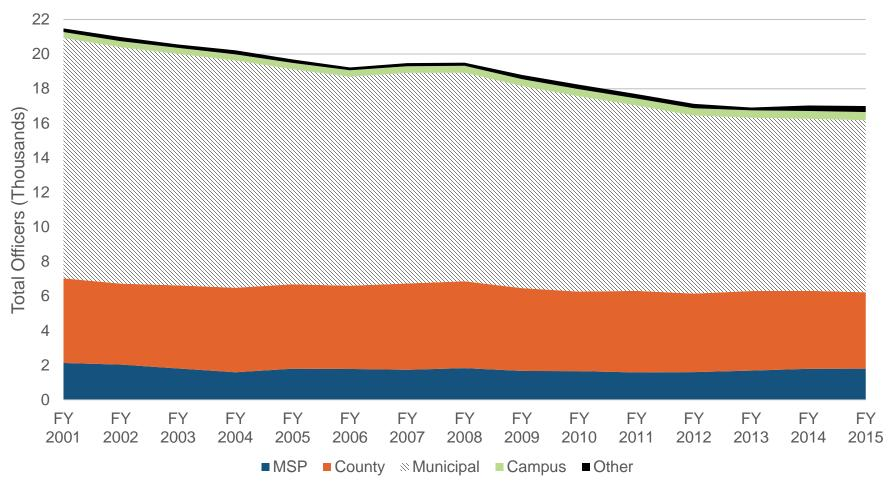
# **Major Budget Topics**

### **State Police Organization**



#### Law Enforcement Strength

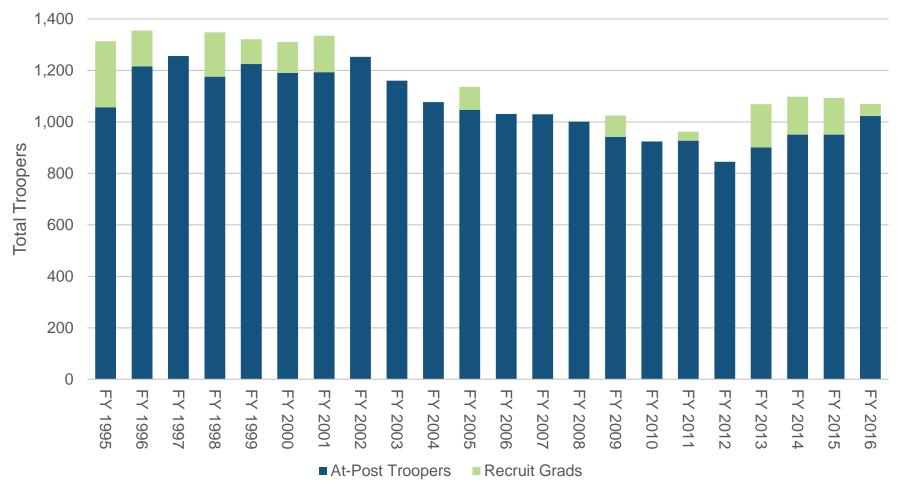
Total law enforcement strength in Michigan has decreased by approximately 21% between FY 2000-01 and FY 2014-15. County sheriff strength has remained relatively stable over the same period, only decreasing by approximately 10%.



Source: FBI Uniform Crime Reporting Statistics

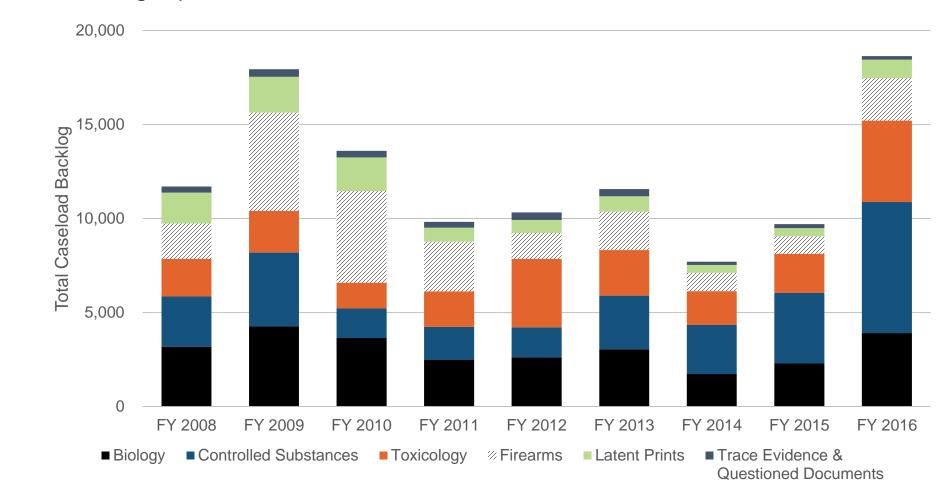
#### **At-Post (Patrol) Troopers and Recruits**

Total MSP Trooper strength has decreased by approximately 3% between the end of FY 1994-95 and the end of FY 2015-16. As of the end of FY 2015-16, the MSP has 1,023 Troopers at-post with an additional 99 new graduates joining the ranks as of January 2017. Another Trooper Recruit School graduates in February 2017.



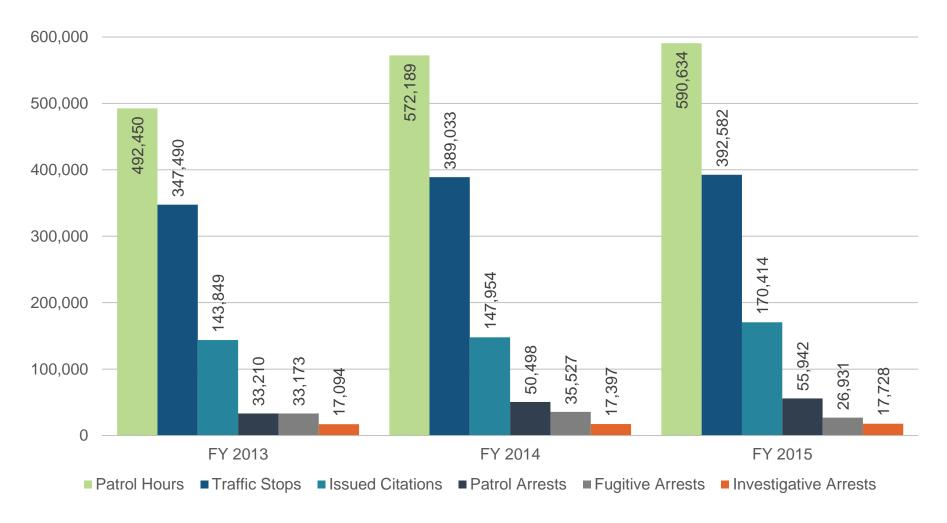
#### **Forensics Caseload Backlog**

Total backlogs in the forensics caseloads have decreased by 17% between the end of FY 2007-08 and the end of FY 2014-15. The substantial increase in case backlog at the end of FY 2015-16 is due to firearms, toxicology, and biology cases substantively exceeding expected caseload intake.



#### **Statewide Patrols and Arrests**

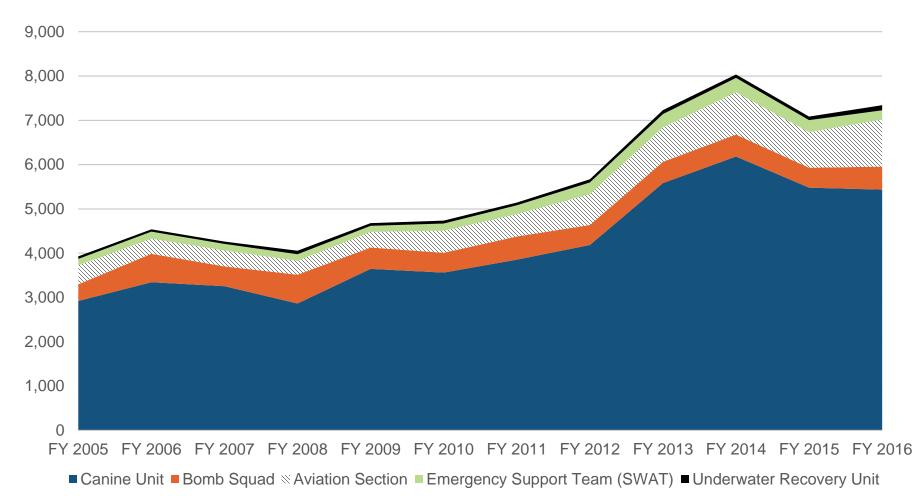
Statewide patrol hours have increased by approximately 20% between the end of FY 2012-13 and the end of FY 2014-15, while patrol arrests have increased by approximately 68%.



House Fiscal Agency

### **Local Requests for Specialized Services**

Total local requests for MSP specialized services teams have increased by 87% between the end of FY 2004-05 and the end of FY 2015-16. Requests for canine units makes up the vast majority of requests, with approximately 5,500 and 5,400 requests for support in FY 2014-15 and FY 2015-16, respectively.



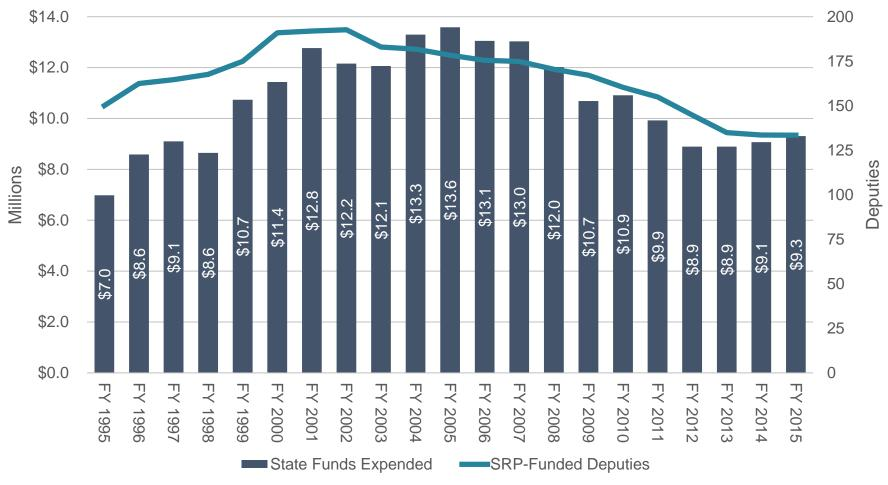
#### **Commercial Vehicle Enforcement**

Total weight checks of commercial vehicles operating on Michigan roads has increased by approximately 50% between the end of FY 2008-09 and the end of FY 2014-15, with total commercial vehicle inspections decreasing by approximately 30% and the number of citations issued increasing by approximately 53% during the same period.



#### **Secondary Road Patrol**

Grants to county sheriffs to support patrols of state secondary roads peaked in in FY 2004-05 with \$13.6 million restricted expended, and total funded deputies peaked in 2001-02 with 193 supported. Between FY 2004-05 and FY 2014-15, total expenditures have declined by 31% while total deputies have declined by 25%.

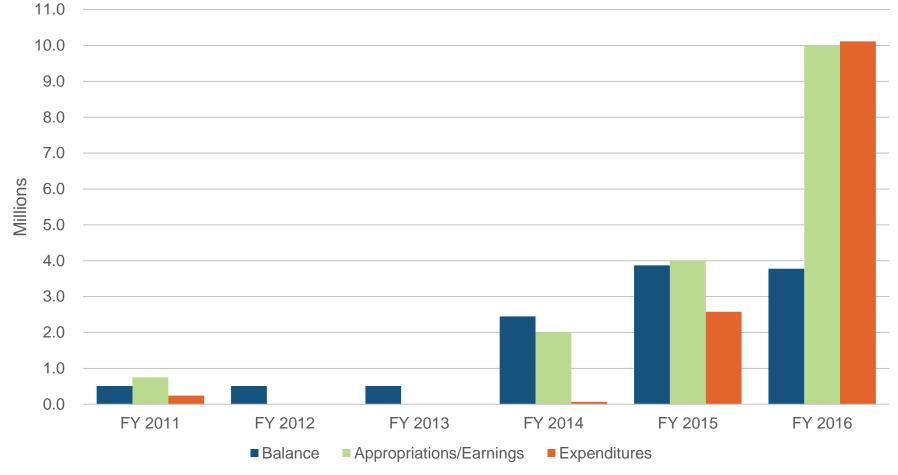


Source: SRP Annual Report

January 2017

### **Disaster and Emergency Contingency Fund**

The Disaster and Emergency Contingency Fund (DECF) is a reserve fund utilized during a declared state disaster or emergency to respond to, and mitigate the effects of, a disaster or emergency. The DECF was depleted during the early months of FY 2015-16 during the Flint water emergency. The statutory cap was raised from \$4.5 to \$10.0 million and \$10.0 million GF/GP was deposited into the fund in FY 2015-16. The most recent expenditure occurred in July of FY 2015-16; \$5.0 million was expended from the fund in response to severe storms and flooding in the U.P.



House Fiscal Agency

#### FY 2016-17 One-Time Appropriations

**Trooper Recruit School:** \$3.2 million GF/GP to support the one-time training costs of graduating 65 new State Police Troopers.

**Sexual Assault Prevention and Education Initiative:** \$500,000 GF/GP to provide competitive grants to institutions of higher learning in order to assist in implementing methods of preventing on and off-campus sexual assault.

**Advanced 9-1-1:** \$2.2 million GF/GP to purchase and implement a statewide advanced 9-1-1 system, administered by the State Police, which allows for voluntarily-provided supplemental health and safety information to be accessed by first responders in the event of an emergency.

**Michigan International Speedway Traffic Control:** \$800,000 GF/GP to support the costs of providing traffic control services to Michigan International Speedway during major sporting and entertainment events.

**School Safety Initiative:** \$2.0 million GF/GP to provide competitive grants to K-12 schools, both public and private, to assist in the purchase of private consulting, technology, or equipment in order to achieve greater levels of security for students and staff.

# For more information about the State Police budget:

#### **HFA Resources**

http://www.house.mi.gov/hfa/StatePolice.asp

#### **Contact Information**

Kent Dell, MPP

**Fiscal Analyst** 

kdell@house.mi.gov

(517) 373-8080