

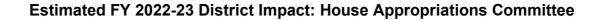


AGENCY							Additional		
		Est. Per-	Est. FY	Est. Total		Est. Sec. 22e	Special	Est. Sec. 61c	
		Pupil	2022-23		Est. Sec. 22d	Rural	•		
District		•					Education	Equipment	Est Total
District	District Names	Foundation	Foundation	•	Rural Districts	•	Reimbursement	Upgrades	Est. Total
Code County	District Name	Increase	Allowance	Change*	Change**	Payment	Change	Change	Change
1010 ALCONA	Alcona Community Schools	\$300	\$9,000	\$202,071	\$1,942	\$164,455	\$39,433	\$0 \$0	\$407,900
2010 ALGER	AuTrain-Onota Public Schools	\$300	\$9,000	\$9,807	\$270	\$7,773	\$621	\$0	\$18,471
2020 ALGER	Burt Township School District	\$300	\$10,898	\$8,862	\$32,721	\$7,063	\$958	\$0	\$49,605
2070 ALGER	Munising Public Schools	\$300	\$9,000	\$179,448	\$1,630	\$148,643	\$75,101	\$0	\$404,821
2080 ALGER	Superior Central School District	\$300	\$9,000	\$103,695	\$1,508	\$83,942	\$37,199	\$0	\$226,344
3030 ALLEGAN	Allegan Public Schools	\$300	\$9,000	\$623,907	\$0	\$407,764	\$240,801	\$0	\$1,272,472
3050 ALLEGAN	Fennville Public Schools	\$300	\$9,000	\$377,808	\$0	\$242,651	\$82,433	\$0	\$702,892
3440 ALLEGAN	Glenn Public School District	\$300	\$9,000	\$12,489	(\$640)	\$9,881	\$2,084	\$0	\$23,814
3100 ALLEGAN	Hamilton Community Schools	\$300	\$9,000	\$845,100	\$0	\$0	\$312,583	\$0	\$1,157,683
3070 ALLEGAN	Hopkins Public Schools	\$300	\$9,000	\$454,053	\$0	\$217,995	\$78,084	\$0	\$750,132
3900 ALLEGAN	Innocademy Allegan Campus	\$300	\$9,000	\$22,026	\$0	\$0	\$9,219	\$0	\$31,245
3060 ALLEGAN	Martin Public Schools	\$300	\$9,000	\$173,160	\$245	\$140,499	\$42,870	\$0	\$356,775
3020 ALLEGAN	Otsego Public Schools	\$300	\$9,000	\$689,211	\$0	\$0	\$176,768	\$0	\$865,979
3902 ALLEGAN	Outlook Academy	\$300	\$9,000	\$10,431	\$0	\$0	\$9,856	\$0	\$20,287
3010 ALLEGAN	Plainwell Community Schools	\$300	\$9,000	\$786,747	\$0	\$0	\$230,606	\$0	\$1,017,353
3080 ALLEGAN	Saugatuck Public Schools	\$300	\$9,051	\$247,602	\$0	\$0	\$48,994	\$0	\$296,596
3040 ALLEGAN	Wayland Union Schools	\$300	\$9,000	\$849,432	\$0	\$0	\$211,801	\$0	\$1,061,233
4010 ALPENA	Alpena Public Schools	\$300	\$9,000	\$1,045,257	\$7,564	\$862,774	\$316,252	\$535,714	\$2,767,561
5010 ANTRIM	Alba Public Schools	\$300	\$9,000	\$30,615	\$22	\$24,380	\$4,644	\$0	\$59,661
5040 ANTRIM	Bellaire Public Schools	\$300	\$9,000	\$94,020	\$357	\$74,997	\$21,050	\$0	\$190,424
5035 ANTRIM	Central Lake Public Schools	\$300	\$9,000	\$79,623	\$615	\$63,877	\$15,971	\$0	\$160,086
5060 ANTRIM	Elk Rapids Schools	\$300	\$9,000	\$354,450	\$1,135	\$286,477	\$75,136	\$0	\$717,197
5065 ANTRIM	Ellsworth Community School	\$300	\$9,000	\$69,516	\$609	\$55,997	\$18,905	\$0 \$0	\$145,027
5070 ANTRIM	Mancelona Public Schools	\$300	\$9,000	\$246,924	\$1,483	\$198,680	\$45,630	\$0 \$0	\$492,716
6020 ARENAC	Au Gres-Sims School District	\$300	\$9,000	\$127,893	\$1,623	\$102,294	\$20,630	\$0 \$0	\$252,440
6050 ARENAC		\$300		\$464,523					•
	Standish-Sterling Community Schools		\$9,000		\$7,194	\$369,078	\$70,192	\$0 \$0	\$910,987
7010 BARAGA	Arvon Township School District	\$300	\$9,000	\$3,642	\$72	\$2,881	\$0 \$20,044	\$0 \$0	\$6,595
7020 BARAGA	Baraga Area Schools	\$300	\$9,000	\$100,047	\$1,022	\$80,672	\$30,241	\$0 \$0	\$211,982
7040 BARAGA	L'Anse Area Schools	\$300	\$9,000	\$165,630	\$573	\$134,110	\$36,343	\$0 \$0	\$336,656
8010 BARRY	Delton Kellogg Schools	\$300	\$9,000	\$325,533	\$1,340	\$270,273	\$119,073	\$0	\$716,219
8030 BARRY	Hastings Area School District	\$300	\$9,000	\$730,959	\$0	\$478,552	\$185,890	\$0	\$1,395,401
8050 BARRY	Thornapple Kellogg School District	\$300	\$9,000	\$911,799	\$0	\$0	\$293,421	\$0	\$1,205,220
9030 BAY	Bangor Township Schools	\$300	\$9,000	\$750,201	\$0	\$0	\$157,046	\$0	\$907,247
9903 BAY	Bay City Academy	\$300	\$9,000	\$153,978	\$0	\$0	\$14,819	\$0	\$168,797
9010 BAY	Bay City School District	\$300	\$9,000	\$1,905,624	\$0	\$0	\$624,376	\$0	\$2,530,000
9901 BAY	Bay-Arenac Community High School	\$300	\$9,000	\$58,362	\$0	\$0	\$6,886	\$0	\$65,248
9050 BAY	Essexville-Hampton Public Schools	\$300	\$9,000	\$442,827	\$0	\$0	\$78,609	\$0	\$521,436
9090 BAY	Pinconning Area Schools	\$300	\$9,000	\$345,519	\$2,178	\$275,597	\$65,694	\$0	\$688,988
9902 BAY	State Street Academy	\$300	\$9,000	\$64,425	\$0	\$0	\$5,212	\$0	\$69,637
10015 BENZIE	Benzie County Central Schools	\$300	\$9,000	\$382,362	\$1,922	\$307,733	\$98,284	\$0	\$790,301
10025 BENZIE	Frankfort-Elberta Area Schools	\$300	\$9,000	\$145,449	\$748	\$116,525	\$28,177	\$0	\$290,899
11010 BERRIEN	Benton Harbor Area Schools	\$300	\$9,000	\$441,102	\$0	\$0	\$205,424	\$0	\$646,526
11903 BERRIEN	Benton Harbor Charter School Academy	\$300	\$9,000	\$144,249	\$0	\$0	\$12,726	\$0	\$156,975
11240 BERRIEN	Berrien Springs Public Schools	\$300	\$9,000	\$1,158,564	\$0	\$0	\$310,913	\$0	\$1,469,477
11210 BERRIEN	Brandywine Community Schools	\$300	\$9,000	\$384,717	\$0	\$0	\$91,980	\$0	\$476,697
11900 BERRIEN	Bridge Academy of Southwest Michigan	\$300	\$9,000	\$21,399	\$0	\$0	\$0	\$0	\$21,399
11340 BERRIEN	Bridgman Public Schools	\$300	\$9,056	\$242,388	\$0	\$0	\$112,665	\$0	\$355,053
11310 BERRIEN	Buchanan Community Schools	\$300	\$9,000	\$437,490	\$0	\$0	\$111,837	\$0	\$549,327
11330 BERRIEN	Coloma Community Schools	\$300	\$9,000	\$351,276	\$0	\$0	\$85,966	\$0	\$437,242
11901 BERRIEN	Countryside Academy	\$300	\$9,000	\$219,666	\$0	\$0	\$24,130	\$0	\$243,796
11250 BERRIEN	Eau Claire Public Schools	\$300	\$9,000	\$214,470	\$0	\$136,611	\$26,022	\$0	\$377,103
11670 BERRIEN	Hagar Township S/D #6	\$300	\$9,000	\$23,859	\$0	\$0	\$2,274	\$0	\$26,133
11030 BERRIEN	Lakeshore School District (Berrien)	\$300	\$9,000	\$797,406	\$0	\$0	\$179,095	\$0	\$976,501
11904 BERRIEN	Mildred C. Wells Preparatory Academy	\$300	\$9,000	\$63,282	\$0	\$0 \$0	\$8,082	\$0	\$71,364
11001 DEIWIEN	illiance of trong respectatory reducing	ψοσο	Ψυ,υυυ	ψ00,202	ΨΟ	ΨΟ	ΨΟ,ΟΟΣ	ΨΟ	Ψ11,004

Est. Sec. 51f

^{*} Est.Total Foundation Payment Change does not account for changes in enrollment.

^{**} Decreases in Sec. 22d are due to changes in enrollment.

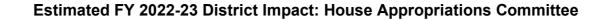




FISCAL							Est. Sec. 51f		
AGENCY							Additional		
		Est. Per-	Est. FY	Est. Total	5 .	Est. Sec. 22e	Special	Est. Sec. 61c	
District		Pupil	2022-23		Est. Sec. 22d	Rural	Education	Equipment	Fat Tatal
District Code County	District Name	Foundation	Foundation Allowance	•	Rural Districts	-	Reimbursement	Upgrades Change	Est. Total
11200 BERRIEN	New Buffalo Area Schools	Increase \$300	\$10,835	Change* \$151,179	Change** \$0	Payment \$0	Change \$57,408	Change \$0	Change \$208,587
11300 BERRIEN	Niles Community Schools	\$300	\$9,000	\$967,857	\$0 \$0	\$0 \$0	\$445,508	\$0 \$0	\$1,413,365
11033 BERRIEN	River Valley School District	\$300	\$9,000	\$147,279	(\$93)	\$119,022	\$66,131	\$0 \$0	\$332,339
11830 BERRIEN	Sodus Township S/D #5	\$300	\$9,000	\$22,467	\$0	\$0	\$4,907	\$0 \$0	\$27,374
11020 BERRIEN	St. Joseph Public Schools	\$300	\$9,000	\$858,834	\$0	\$0	\$163,802	\$0	\$1,022,636
11320 BERRIEN	Watervliet School District	\$300	\$9,000	\$452,070	\$0	\$0	\$105,778	\$0	\$557,848
12020 BRANCH	Bronson Community School District	\$300	\$9,000	\$291,807	\$1,031	\$230,864	\$0	\$0	\$523,702
12010 BRANCH	Coldwater Community Schools	\$300	\$9,000	\$829,131	\$0	\$393,582	\$0	\$0	\$1,222,713
12901 BRANCH	Pansophia Academy	\$300	\$9,000	\$116,235	\$0	\$0	\$3,196	\$0	\$119,431
12040 BRANCH	Quincy Community Schools	\$300	\$9,000	\$336,693	\$0	\$213,101	\$0	\$0	\$549,794
13135 BRANCH	Union City Community Schools	\$300	\$9,000	\$282,867	\$1,567	\$235,544	\$93,616	\$0	\$613,594
13901 CALHOUN	Arbor Academy	\$300	\$9,000	\$65,112	\$0	\$0	\$5,360	\$0	\$70,472
13050 CALHOUN	Athens Area Schools	\$300	\$9,000	\$148,125	\$1,027	\$119,079	\$28,345	\$0	\$296,576
13904 CALHOUN	Battle Creek Area Learning Center	\$300	\$9,000	\$47,295	\$0	\$0	\$11,979	\$0	\$59,274
13900 CALHOUN	Battle Creek Montessori Academy	\$300	\$9,000	\$50,595	\$0	\$0	\$6,476	\$0	\$57,071
13020 CALHOUN	Battle Creek Public Schools	\$300	\$9,000	\$1,119,654	\$0	\$0	\$428,314	\$0	\$1,547,968
13902 CALHOUN	Endeavor Charter Academy	\$300	\$9,000	\$173,757	\$0	\$0	\$24,875	\$0	\$198,632
13070 CALHOUN	Harper Creek Community Schools	\$300	\$9,000	\$805,131	\$0	\$0	\$189,963	\$0	\$995,094
13080 CALHOUN	Homer Community School District	\$300	\$9,000	\$264,597	\$25,201	\$220,817	\$93,023	\$0	\$603,638
13090 CALHOUN	Lakeview Sch. District (Calhoun)	\$300	\$9,000	\$1,149,009	\$0 (\$2,444)	\$0	\$275,070	\$0 \$0	\$1,424,079
13095 CALHOUN	Mar Lee School District	\$300 \$300	\$9,000	\$99,486	(\$3,411)	\$80,788	\$27,004	\$0 \$0	\$203,867
13903 CALHOUN 13110 CALHOUN	Marshall Academy Marshall Public Schools	\$300 \$300	\$9,000 \$9,000	\$90,279	\$0 \$0	\$0 \$360.951	\$5,156 \$253,529	\$0 \$0	\$95,435 \$4,360,330
13120 CALHOUN	Pennfield Schools	\$300	\$9,000	\$745,959 \$588,060	\$0 \$0	\$369,851 \$0	\$253,529 \$153,845	\$0 \$0	\$1,369,339 \$741,905
13130 CALHOUN	Tekonsha Community Schools	\$300	\$9,000	\$63,030	\$114	\$51,616	\$22,524	\$0 \$0	\$137,284
14010 CASS	Cassopolis Public Schools	\$300	\$9,000	\$256,956	\$860	\$206,303	\$63,432	\$0 \$0	\$527,552
14020 CASS	Dowagiac Union School District	\$300	\$9,000	\$596,751	\$0	\$292,807	\$139,836	\$0 \$0	\$1,029,394
14030 CASS	Edwardsburg Public Schools	\$300	\$9,000	\$772,386	\$0	\$0	\$92,913	\$0	\$865,299
14050 CASS	Marcellus Community Schools	\$300	\$9,000	\$226,419	\$1,589	\$180,684	\$26,124	\$0	\$434,816
15010 CHARLEVOIX	Beaver Island Community School	\$300	\$11,104	\$17,484	\$10,428	\$14,086	\$14,159	\$0	\$56,158
15020 CHARLEVOIX	Boyne City Public Schools	\$300	\$9,000	\$380,160	\$0	\$246,213	\$85,117	\$0	\$711,490
15030 CHARLEVOIX	Boyne Falls Public School District	\$300	\$9,000	\$53,496	\$56	\$43,306	\$10,695	\$0	\$107,553
15902 CHARLEVOIX	Charlevoix Montessori Academy for the Arts	\$300	\$9,000	\$11,151	\$0	\$0	\$2,817	\$0	\$13,968
15050 CHARLEVOIX	Charlevoix Public Schools	\$300	\$9,000	\$234,309	\$744	\$188,676	\$81,600	\$0	\$505,329
15901 CHARLEVOIX	Concord Academy - Boyne	\$300	\$9,000	\$34,785	\$0	\$0	\$3,615	\$0	\$38,400
15060 CHARLEVOIX	East Jordan Public Schools	\$300	\$9,000	\$219,243	\$679	\$176,289	\$60,299	\$0	\$456,509
16015 CHEBOYGAN	Cheboygan Area Schools	\$300	\$9,000	\$442,773	\$647	\$357,063	\$91,883	\$535,714	\$1,428,080
16050 CHEBOYGAN	Inland Lakes Schools	\$300	\$9,000	\$195,552	\$2,954	\$156,067	\$35,701	\$0	\$390,274
16100 CHEBOYGAN	Wolverine Community School District	\$300	\$9,000	\$75,000	\$279	\$60,457	\$15,052	\$0	\$150,788
17140 CHIPPEWA	Brimley Area Schools	\$300	\$9,000	\$149,295	\$369	\$119,485	\$39,094	\$0	\$308,243
17050 CHIPPEWA	DeTour Area Schools	\$300	\$9,791	\$22,653	\$13,251	\$18,000	\$15,007	\$0	\$68,911
17903 CHIPPEWA	DeTour Arts and Technology Academy	\$300	\$9,000	\$17,631	\$0 *0	\$0 #0	\$0	\$0 \$0	\$17,631 \$404,600
17901 CHIPPEWA	Joseph K. Lumsden Bahweting Anishnabe Academy	\$300	\$9,000	\$173,847	\$0 \$0	\$0 \$0	\$7,755	\$0 \$0	\$181,602
17900 CHIPPEWA 17902 CHIPPEWA	Lake Superior Academy	\$300	\$9,000	\$25,512	\$0 \$0	\$0 \$0	\$1,186 \$7,507	\$0 \$0	\$26,698
17902 CHIPPEWA	Ojibwe Charter School Pickford Public Schools	\$300 \$300	\$9,000 \$9,000	\$43,293 \$136,383	\$0 \$982	\$109,314	\$7,597 \$26,394	\$0 \$0	\$50,890 \$273,073
17110 CHIPPEWA	Rudyard Area Schools	\$300	\$9,000	\$184,383	\$1,386	\$109,314 \$147,909	\$22,393	\$0 \$0	\$356,071
17010 CHIPPEWA	Sault Ste. Marie Area Schools	\$300	\$9,000	\$543,822	\$1,831	\$456,846	\$131,270	\$0 \$0	\$1,133,768
17160 CHIPPEWA	Whitefish Township Schools	\$300	\$11,772	\$10,842	\$14,151	\$8,922	\$7,176	\$0 \$0	\$1,133,700 \$41,091
18010 CLARE	Clare Public Schools	\$300	\$9,000	\$456,270	\$0	\$293,737	\$77,847	\$0 \$0	\$827,854
18020 CLARE	Farwell Area Schools	\$300	\$9,000	\$291,492	\$3,216	\$239,325	\$60,112	\$0	\$594,145
18060 CLARE	Harrison Community Schools	\$300	\$9,000	\$371,037	\$4,008	\$304,183	\$89,188	\$0	\$768,415
19100 CLINTON	Bath Community Schools	\$300	\$9,000	\$293,553	\$0	\$0	\$60,194	\$0	\$353,747
19010 CLINTON	DeWitt Public Schools	\$300	\$9,000	\$914,331	\$0	\$0	\$219,662	\$0	\$1,133,993
		¥ -	, - ,	,,	Ŧ-	+ -	,	Ť -	. ,,

^{*} Est.Total Foundation Payment Change does not account for changes in enrollment.

^{**} Decreases in Sec. 22d are due to changes in enrollment.

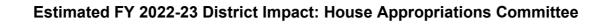




FISCAL			I				Est. Sec. 51f		
AGENCY			>.				Additional		
		Est. Per- Pupil	Est. FY 2022-23	Est. Total	Est. Sec. 22d	Est. Sec. 22e Rural	Special	Est. Sec. 61c	
District		Foundation	Foundation		Rural Districts		Education Reimbursement	Equipment Upgrades	Est. Total
Code County	District Name	Increase	Allowance	Change*	Change**	Payment	Change	Change	Change
19070 CLINTON	Fowler Public Schools	\$300	\$9,000	\$146,751	\$687	\$117,569	\$17,092	\$0	\$282,099
19900 CLINTON	Michigan International Prep School	\$300	\$9,000	\$358,923	\$0	\$0	\$16,186	\$0	\$375,109
19120 CLINTON	Ovid-Elsie Area Schools	\$300	\$9,000	\$402,591	\$1,125	\$327,730	\$96,931	\$0	\$828,377
19125 CLINTON	Pewamo-Westphalia Community Schools	\$300	\$9,000	\$210,633	\$1,274	\$167,706	\$45,466	\$0	\$425,080
19140 CLINTON	St. Johns Public Schools	\$300	\$9,000	\$751,893	\$0	\$490,410	\$167,527	\$0	\$1,409,830
20015 CRAWFORD	Crawford AuSable Schools	\$300	\$9,000	\$490,044	\$4,155	\$392,340	\$85,510	\$0	\$972,049
21065 DELTA	Big Bay De Noc School District	\$300	\$9,000	\$50,112	\$190	\$40,655	\$7,986	\$0	\$98,943
21010 DELTA	Escanaba Area Public Schools	\$300	\$9,000	\$609,819	\$0	\$398,464	\$201,814	\$0	\$1,210,097
21025 DELTA	Gladstone Area Schools	\$300	\$9,000	\$442,911	\$0	\$215,191	\$95,046	\$0	\$753,148
21135 DELTA	Mid Peninsula School District	\$300	\$9,000	\$52,401	(\$240)	\$42,314	\$4,065	\$0	\$98,540
21060 DELTA	Rapid River Public Schools	\$300	\$9,000	\$86,922	\$687	\$69,934	\$14,286	\$0	\$171,829
22030 DICKINSON	Breitung Township School District	\$300	\$9,000	\$580,554	\$0 \$0	\$0 \$0	\$129,645	\$0 \$0	\$710,199
22010 DICKINSON 22045 DICKINSON	Iron Mountain Public Schools North Dickinson County Schools	\$300 \$300	\$9,000 \$9,000	\$227,607 \$75,174	\$0 \$430	\$0 \$60,623	\$59,001 \$12,119	\$0 \$0	\$286,608 \$448.246
22045 DICKINSON 22025 DICKINSON	Norway-Vulcan Area Schools	\$300	\$9,000	\$183,405	\$430 \$1,567	\$149,986	\$36,612	\$0 \$0	\$148,346 \$371,570
23010 EATON	Bellevue Community Schools	\$300	\$9,000	\$165,303	\$1,307 \$347	\$138,876	\$44,038	\$0 \$0	\$348,564
23030 EATON	Charlotte Public Schools	\$300	\$9,000	\$697,413	\$0	\$337,590	\$190,213	\$0 \$0	\$1,225,216
23050 EATON	Eaton Rapids Public Schools	\$300	\$9,000	\$582,312	\$0	\$283,716	\$222,576	\$0	\$1,088,604
23060 EATON	Grand Ledge Public Schools	\$300	\$9,000	\$1,430,487	\$0	\$0	\$168,051	\$0	\$1,598,538
23903 EATON	Insight School of Michigan	\$300	\$9,000	\$209,880	\$0	\$0	\$32,133	\$0	\$242,013
23901 EATON	Island City Academy	\$300	\$9,000	\$62,070	\$0	\$0	\$8,961	\$0	\$71,031
23065 EATON	Maple Valley Schools	\$300	\$9,000	\$273,774	\$2,508	\$223,255	\$57,573	\$0	\$557,110
23080 EATON	Olivet Community Schools	\$300	\$9,000	\$372,573	\$0	\$241,476	\$94,828	\$0	\$708,877
23490 EATON	Oneida Township S/D #3	\$300	\$11,514	\$13,125	\$0	\$6,240	\$0	\$0	\$19,365
23090 EATON	Potterville Public Schools	\$300	\$9,000	\$229,350	\$0	\$0	\$54,712	\$0	\$284,062
23902 EATON	Relevant Academy of Eaton County	\$300	\$9,000	\$16,944	\$0	\$0	\$1,581	\$0	\$18,525
33215 EATON	Waverly Community Schools	\$300	\$9,384	\$798,873	\$0	\$0	\$588,108	\$0	\$1,386,981
24030 EMMET	Alanson Public Schools	\$300	\$9,000	\$67,695	\$847	\$55,838	\$20,141	\$0	\$144,521
24901 EMMET	Concord Academy - Petoskey	\$300	\$9,000	\$45,975	\$0	\$0	\$5,401	\$0	\$51,376
24020 EMMET	Harbor Springs School District	\$300	\$9,188	\$209,901	\$770	\$167,424	\$36,662	\$0	\$414,757
16070 EMMET	Mackinaw City Public Schools	\$300	\$9,000	\$40,023	(\$15)	\$32,075	\$14,325	\$0 \$0	\$86,408
24040 EMMET	Pellston Public Schools	\$300	\$9,000	\$141,138 \$745,557	\$1,678	\$113,136	\$28,974	\$0 \$0	\$284,926
24070 EMMET 25130 GENESEE	Public Schools of Petoskey Atherton Community Schools	\$300 \$300	\$9,000 \$9,000	\$745,557 \$210,162	\$0 \$0	\$481,488	\$224,113 \$69,531	\$0 \$0	\$1,451,158 \$279,693
25240 GENESEE	Beecher Community School District	\$300	\$9,000	\$188,160	\$0 \$0	\$0 \$0	\$62,847	\$0 \$0	\$279,693 \$251,007
25060 GENESEE	Bendle Public Schools	\$300	\$9,000	\$306,666	\$0 \$0	\$0 \$0	\$76,196	\$0 \$0	\$382,862
25230 GENESEE	Bentley Community School District	\$300	\$9,000	\$226,218	\$0	\$0	\$35,869	\$0 \$0	\$262,087
25909 GENESEE	Burton Glen Charter Academy	\$300	\$9,000	\$206,106	\$0	\$0	\$24,571	\$0	\$230,677
25080 GENESEE	Carman-Ainsworth Community Schools	\$300	\$9,000	\$1,065,291	\$0	\$0	\$447,144	\$0	\$1,512,435
25150 GENESEE	Clio Area School District	\$300	\$9,000	\$810,906	\$0	\$0	\$145,419	\$0	\$956,325
25140 GENESEE	Davison Community Schools	\$300	\$9,000	\$1,655,250	\$0	\$0	\$335,830	\$0	\$1,991,080
25916 GENESEE	Eagle's Nest Academy	\$300	\$9,000	\$49,620	\$0	\$0	\$3,885	\$0	\$53,505
25100 GENESEE	Fenton Area Public Schools	\$300	\$9,000	\$909,312	\$0	\$0	\$377,825	\$0	\$1,287,137
25918 GENESEE	Flex High School of Michigan	\$300	\$9,000	\$104,202	\$0	\$0	\$22,604	\$0	\$126,806
25919 GENESEE	Flint Cultural Center Academy	\$300	\$9,000	\$157,635	\$0	\$0	\$16,124	\$0	\$173,759
25010 GENESEE	Flint, School District of the City of	\$300	\$9,000	\$834,201	\$0	\$0	\$658,617	\$0	\$1,492,818
25120 GENESEE	Flushing Community Schools	\$300	\$9,000	\$1,189,260	\$0	\$0	\$391,389	\$0	\$1,580,649
25070 GENESEE	Genesee School District	\$300	\$9,000	\$215,409	\$0	\$0 \$0	\$42,084	\$0 \$0	\$257,493
25900 GENESEE	Genesee STEM Academy	\$300	\$9,000	\$75,171	\$0 \$0	\$0 \$0	\$1,432	\$0 \$0	\$76,603
25050 GENESEE	Goodrich Area Schools	\$300	\$9,000	\$567,807 \$100,306	\$0 \$0	\$0 \$0	\$118,496 \$10,252	\$0 \$0	\$686,303 \$440,450
25903 GENESEE	Grand Blanc Academy	\$300 \$300	\$9,000	\$100,206	\$0 \$0	\$0 \$0	\$19,253 \$679,619	\$0 \$0	\$119,459 \$2,007,620
25030 GENESEE 25914 GENESEE	Grand Blanc Community Schools Greater Heights Academy	\$300 \$300	\$9,000 \$9,000	\$2,329,011 \$61,377	\$0 \$0	\$0 \$0	\$678,618 \$8,057	\$0 \$0	\$3,007,629 \$69,434
25914 GENESEE 25905 GENESEE	International Academy of Flint	\$300	\$9,000	\$268,851	\$0 \$0	\$0 \$0	\$32,230	\$0 \$0	\$69,434 \$301,081
20300 GENESEE	international Academy Of Fillit	φ300	φ9,000	φ200,001	φυ	φυ	φυΖ,Ζυ	φυ	φου 1,00 Ι

^{*} Est.Total Foundation Payment Change does not account for changes in enrollment.

^{**} Decreases in Sec. 22d are due to changes in enrollment.






l	AGENCY							Additional		
	7.02.10.		Est. Per-	Est. FY	Est. Total		Est. Sec. 22e	Special	Est. Sec. 61c	
				2022-23		Est. Sec. 22d		•		
	District		Pupil				Rural	Education	Equipment	Est. Total
	District	District Name	Foundation	Foundation	•	Rural Districts	•	Reimbursement	Upgrades	
-	Code County	District Name	Increase	Allowance	Change*	Change**	Payment	Change	Change	Change
	25110 GENESEE	Kearsley Community School District	\$300	\$9,000	\$805,833	\$0	\$0	\$258,845	\$0	\$1,064,678
	25200 GENESEE	Lake Fenton Community Schools	\$300	\$9,000	\$598,410	\$0	\$0	\$149,999	\$0	\$748,409
	25280 GENESEE	LakeVille Community School District	\$300	\$9,000	\$309,495	\$0	\$197,593	\$83,902	\$0	\$590,990
	25907 GENESEE	Linden Charter Academy	\$300	\$9,000	\$243,951	\$0	\$0	\$39,889	\$0	\$283,840
	25250 GENESEE	Linden Community Schools	\$300	\$9,000	\$707,847	\$0	\$0	\$301,067	\$0	\$1,008,914
	25911 GENESEE	Madison Academy	\$300	\$9,000	\$279,894	\$0	\$0	\$15,724	\$0	\$295,618
	25260 GENESEE	Montrose Community Schools	\$300	\$9,000	\$421,158	\$0	\$0	\$100,709	\$0	\$521,867
	25040 GENESEE	Mt. Morris Consolidated Schools	\$300	\$9,000	\$458,478	\$0	\$0	\$142,815	\$0	\$601,293
	25904 GENESEE	Northridge Academy	\$300	\$9,000	\$52,266	\$0	\$0	\$7,494	\$0	\$59,760
	25910 GENESEE	Richfield Public School Academy	\$300	\$9,000	\$182,733	\$0	\$0	\$29,162	\$0	\$211,895
	25180 GENESEE	Swartz Creek Community Schools	\$300	\$9,000	\$1,046,190	\$0	\$0	\$319,470	\$0	\$1,365,660
	25912 GENESEE	The New Standard Academy	\$300	\$9,000	\$223,581	\$0	\$0	\$10,517	\$0	\$234,098
	25915 GENESEE	WAY Academy - Flint	\$300	\$9,000	\$24,597	\$0	\$0	\$3,662	\$0	\$28,259
	25210 GENESEE	Westwood Heights Schools	\$300	\$9,000	\$511,623	\$0	\$0	\$88,767	\$0	\$600,390
	25902 GENESEE	Woodland Park Academy	\$300	\$9,000	\$80,469	\$0	\$0	\$16,461	\$0	\$96,930
	26010 GLADWIN	Beaverton Schools	\$300	\$9,000	\$283,137	\$2,337	\$234,844	\$52,026	\$0	\$572,345
	26040 GLADWIN	Gladwin Community Schools	\$300	\$9,000	\$487,659	\$5,651	\$397,374	\$57,011	\$0	\$947,696
	27010 GOGEBIC	Bessemer Area School District	\$300	\$9,000	\$113,544	\$862	\$93,381	\$27,429	\$0	\$235,216
	27020 GOGEBIC	Ironwood Area Schools of Gogebic County	\$300	\$9,000	\$218,784	\$2,361	\$177,283	\$61,877	\$0	\$460,305
	27070 GOGEBIC	Wakefield-Marenisco School District	\$300	\$9,000	\$76,668	(\$15)	\$62,403	\$17,252	\$0	\$156,308
	27080 GOGEBIC	Watersmeet Township School District	\$300	\$9,000	\$39,351	\$280	\$33,269	\$19,140	\$0	\$92,040
	28902 GRAND TRAVERSE	Grand Traverse Academy	\$300	\$9,000	\$230,742	\$0	\$0	\$25,851	\$0	\$256,593
	28090 GRAND TRAVERSE	Kingsley Area Schools	\$300	\$9,000	\$451,365	\$0	\$291,039	\$101,216	\$ 0	\$843,620
	28900 GRAND TRAVERSE	Old Mission Peninsula School	\$300	\$9,000	\$52,509	\$0	\$0	\$5,513	\$0	\$58,022
	28904 GRAND TRAVERSE	The Greenspire School	\$300	\$9,000	\$49,086	\$0	\$0	\$9,345	\$0	\$58,431
	28010 GRAND TRAVERSE	Traverse City Area Public Schools	\$300	\$9,000	\$2,637,993	\$22,080	\$0 \$0	\$595,131	\$0	\$3,255,204
	28901 GRAND TRAVERSE	Woodland School	\$300	\$9,000	\$55,920	\$0	\$0 \$0	\$9,239	\$0 \$0	\$65,159
	29010 GRATIOT	Alma Public Schools	\$300	\$9,000	\$544,362	\$0 \$0	\$266,452	\$162,441	\$0 \$0	\$973,255
	29020 GRATIOT		\$300		\$67,332	•	\$54,908	\$5,784	\$0 \$0	
		Ashley Community Schools		\$9,000 \$9,000		(\$488)			\$0 \$0	\$127,535 \$363.457
	29040 GRATIOT	Breckenridge Community Schools	\$300 \$300		\$176,805 \$163,557	\$1,382	\$142,645	\$41,325	•	\$362,157 \$342,700
	29050 GRATIOT	Fulton Schools	\$300 \$300	\$9,000	\$163,557	\$1,108	\$133,028	\$45,097	\$0 \$0	\$342,790 \$607.247
	29060 GRATIOT	Ithaca Public Schools	\$300	\$9,000	\$287,748	\$254	\$233,574	\$85,740	\$0 \$0	\$607,317 \$540,573
	29100 GRATIOT	St. Louis Public Schools	\$300	\$9,000	\$282,183	\$0 *0.70	\$181,906	\$46,484	\$0 \$0	\$510,573
	30010 HILLSDALE	Camden-Frontier School	\$300	\$9,000	\$145,794	\$973	\$116,257	\$21,185	\$0 \$0	\$284,209
	30020 HILLSDALE	Hillsdale Community Schools	\$300	\$9,000	\$376,572	\$0	\$182,343	\$56,441	\$0 \$0	\$615,356
	30901 HILLSDALE	Hillsdale Preparatory School	\$300	\$9,000	\$18,612	\$0	\$0	\$1,501	\$0	\$20,113
	30030 HILLSDALE	Jonesville Community Schools	\$300	\$9,000	\$380,046	\$0	\$182,670	\$55,907	\$0	\$618,623
	30040 HILLSDALE	Litchfield Community Schools	\$300	\$9,000	\$75,708	\$89	\$59,944	\$11,983	\$0	\$147,725
	30050 HILLSDALE	North Adams-Jerome Public Schools	\$300	\$9,000	\$110,259	\$262	\$89,204	\$13,661	\$0	\$213,386
	30060 HILLSDALE	Pittsford Area Schools	\$300	\$9,000	\$103,398	(\$91)	\$83,263	\$13,534	\$0	\$200,104
	30070 HILLSDALE	Reading Community Schools	\$300	\$9,000	\$208,839	\$2,229	\$168,568	\$39,708	\$0	\$419,343
	30080 HILLSDALE	Waldron Area Schools	\$300	\$9,000	\$68,265	(\$226)	\$55,062	\$8,819	\$0	\$131,920
	30902 HILLSDALE	Will Carleton Charter School Academy	\$300	\$9,000	\$72,447	\$0	\$0	\$10,072	\$0	\$82,519
	31020 HOUGHTON	Adams Township School District	\$300	\$9,000	\$134,940	(\$217)	\$107,636	\$17,748	\$0	\$260,107
	31050 HOUGHTON	Chassell Township School District	\$300	\$9,000	\$64,968	(\$269)	\$51,984	\$8,565	\$0	\$125,247
	31900 HOUGHTON	Copper Island Academy	\$300	\$9,000	\$86,223	\$0	\$0	\$0	\$0	\$86,223
	31100 HOUGHTON	Dollar Bay-Tamarack City Area K-12 School	\$300	\$9,000	\$93,039	\$8,471	\$74,225	\$8,641	\$0	\$184,376
	31070 HOUGHTON	Elm River Township School District	\$300	\$9,000	\$2,091	\$106	\$1,654	\$0	\$0	\$3,851
	31010 HOUGHTON	Hancock Public Schools	\$300	\$9,000	\$191,049	\$0	\$122,807	\$34,180	\$0	\$348,036
	31110 HOUGHTON	Houghton-Portage Township School District	\$300	\$9,000	\$419,940	\$0	\$267,487	\$67,849	\$0	\$755,276
	31130 HOUGHTON	Lake Linden-Hubbell School District	\$300	\$9,000	\$113,391	\$912	\$90,982	\$25,246	\$0	\$230,531
	31030 HOUGHTON	Public Schools of Calumet, Laurium & Keweenaw	\$300	\$9,000	\$448,467	(\$104)	\$357,752	\$87,579	\$0	\$893,694
	31140 HOUGHTON	Stanton Township Public Schools	\$300	\$9,000	\$57,660	\$1,433	\$45,618	\$0	\$0	\$104,711
	32010 HURON	Bad Axe Public Schools	\$300	\$9,000	\$252,357	\$949	\$207,960	\$81,505	\$0	\$542,771
					•		,	,	•	•

^{*} Est.Total Foundation Payment Change does not account for changes in enrollment.

Est. Sec. 51f

^{**} Decreases in Sec. 22d are due to changes in enrollment.

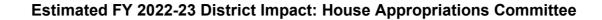




FISCAL			I				Est. Sec. 51f		
AGENCY		Est. Per-		Cat Tatal		Fat Can 22a	Additional	Fat Saa 61a	
		Est. Per- Pupil	Est. FY 2022-23	Est. Total	Est. Sec. 22d	Est. Sec. 22e Rural	Special Education	Est. Sec. 61c Equipment	
District		Foundation	Foundation		Rural Districts		Reimbursement	Upgrades	Est. Total
Code County	District Name	Increase	Allowance	Change*	Change**	Payment	Change	Change	Change
32030 HURÓN	Caseville Public Schools	\$300	\$9,000	\$69,639	\$0	\$0	\$23,860	\$0	\$93,499
32040 HURON	Church School District	\$300	\$9,000	\$5,130	\$126	\$4,106	\$1,546	\$0	\$10,908
32260 HURON	Colfax Township S/D #1F	\$300	\$9,565	\$5,643	\$0	\$4,464	\$0	\$0	\$10,108
32050 HURON	Elkton-Pigeon-Bay Port Laker Schools	\$300	\$9,000	\$283,938	\$3,502	\$231,956	\$74,575	\$0	\$593,971
32060 HURON	Harbor Beach Community Schools	\$300	\$9,000	\$142,626	(\$185)	\$115,286	\$43,205	\$0	\$300,932
32080 HURON	North Huron School District	\$300	\$9,000	\$100,536	\$475	\$81,248	\$39,380	\$0	\$221,639
32090 HURON	Owendale-Gagetown Area School District	\$300	\$9,000	\$47,880	\$438	\$38,830	\$11,325	\$0	\$98,473
32610 HURON	Sigel Township S/D #3F	\$300	\$9,000	\$10,356	\$317	\$8,215	\$1,437	\$0	\$20,325
32620 HURON	Sigel Township S/D #4F	\$300	\$9,000	\$9,330	\$225	\$7,381	\$0	\$0	\$16,936
32170 HURON	Ubly Community Schools	\$300	\$9,000	\$194,742	\$3,482	\$155,602	\$42,767	\$0 \$0	\$396,592
32650 HURON	Verona Township S/D #1F	\$300	\$9,000	\$8,514	\$211	\$6,850	\$1,616 \$10,607	\$0 \$0	\$17,191
33915 INGHAM 33901 INGHAM	Blended Learning Academies Credit Recovery High School Cole Academy	\$300 \$300	\$9,000	\$46,428 \$113,601	\$0 \$0	\$0 \$0	\$10,607 \$19,259	\$0 \$0	\$57,035 \$133.860
33040 INGHAM	Dansville Schools	\$300	\$9,000 \$9,000	\$230,670	\$1,813	\$185,930	\$42,808	\$0 \$0	\$132,860 \$461,221
33010 INGHAM	East Lansing School District	\$300	\$9,000	\$1,067,340	\$1,013 \$0	\$165,930 \$0	\$456,501	\$0 \$0	\$1,523,841
33914 INGHAM	Great Lakes Learning Academy	\$300	\$9,000	\$227,208	\$0 \$0	\$0 \$0	\$20,283	\$0 \$0	\$1,323,641 \$247,491
33060 INGHAM	Haslett Public Schools	\$300	\$9,000	\$750,006	\$0	\$0 \$0	\$348,643	\$0 \$0	\$1,098,649
33070 INGHAM	Holt Public Schools	\$300	\$9,000	\$1,475,808	\$0	\$0	\$696,466	\$0	\$2,172,274
33910 INGHAM	Lansing Charter Academy	\$300	\$9,000	\$125,706	\$0	\$0	\$34,896	\$0	\$160,602
33020 INGHAM	Lansing Public School District	\$300	\$9,000	\$2,905,884	\$0	\$0	\$1,867,254	\$0	\$4,773,138
33100 INGHAM	Leslie Public Schools	\$300	\$9,000	\$322,131	\$0	\$206,483	\$112,430	\$0	\$641,044
23900 INGHAM	LifeTech Academy	\$300	\$9,000	\$116,979	\$0	\$0	\$8,732	\$ 0	\$125, ₇₁₁
33130 INGHAM	Mason Public Schools (Ingham)	\$300	\$9,000	\$950,790	\$0	\$0	\$302,136	\$0	\$1,252,926
33911 INGHAM	Michigan Connections Academy	\$300	\$9,000	\$497,070	\$0	\$0	\$81,288	\$0	\$578,358
33904 INGHAM	Mid-Michigan Leadership Academy	\$300	\$9,000	\$128,442	\$0	\$0	\$21,209	\$0	\$149,651
33913 INGHAM	NexTech High School of Lansing	\$300	\$9,000	\$22,362	\$0	\$0	\$8,001	\$0	\$30,363
33170 INGHAM	Okemos Public Schools	\$300	\$9,000	\$1,323,588	\$0	\$0	\$608,300	\$0	\$1,931,888
33200 INGHAM	Stockbridge Community Schools	\$300	\$9,000	\$339,222	\$15,874	\$273,287	\$99,406	\$0	\$727,789
33220 INGHAM	Webberville Community Schools	\$300	\$9,000	\$116,262	\$0	\$75,584	\$38,737	\$0	\$230,583
33906 INGHAM	White Pine Academy	\$300	\$9,000	\$12,384	\$0	\$0	\$416	\$0	\$12,800
33230 INGHAM	Williamston Community Schools	\$300	\$9,000	\$560,613	\$0	\$0	\$181,787	\$0	\$742,400
33909 INGHAM	Windemere Park Charter Academy	\$300	\$9,000	\$169,608	\$0	\$0	\$29,331	\$0	\$198,939
34080 IONIA	Belding Area School District	\$300	\$9,000	\$514,017	\$0	\$249,734	\$145,933	\$0	\$909,684
34140 IONIA	Berlin Township S/D #3	\$300	\$9,000	\$3,015	\$75	\$2,385	\$0	\$0	\$5,475
34340 IONIA	Easton Township S/D #6	\$300	\$9,000	\$7,470	\$141	\$5,910	\$0	\$0 \$0	\$13,521
34010 IONIA	Ionia Public Schools	\$300	\$9,000	\$821,490	\$0 \$101	\$0 \$4.370	\$277,002	\$0 \$0	\$1,098,492
34360 IONIA 34090 IONIA	Ionia Township S/D #2 Lakewood Public Schools	\$300 \$300	\$9,000 \$9,000	\$5,397 \$490,341	\$191 \$4,551	\$4,270 \$395,791	\$0 \$117,559	\$0 \$0	\$9,858 \$1,008,242
34110 IONIA	Portland Public Schools	\$300	\$9,000	\$628,824	\$4,551 \$0	\$302,729	\$117,339 \$163,750	\$0 \$0	\$1,005,242 \$1,095,303
34120 IONIA	Saranac Community Schools	\$300	\$9,000	\$245,355	\$0 \$0	\$164,680	\$57,089	\$0 \$0	\$467,124
35902 IOSCO	Alternative Educational Academy of Iosco County	\$300	\$9,000	\$37,626	\$0	\$0	\$14,359	\$0 \$0	\$51,985
35020 IOSCO	Hale Area Schools	\$300	\$9,000	\$96,315	\$464	\$77,000	\$26,492	\$0	\$200,271
35010 IOSCO	Oscoda Area Schools	\$300	\$9,000	\$350,073	\$4,165	\$279,622	\$76,314	\$0	\$710,174
35030 IOSCO	Tawas Area Schools	\$300	\$9,000	\$345,624	\$2,198	\$273,987	\$71,755	\$0	\$693,564
35040 IOSCO	Whittemore-Prescott Area Schools	\$300	\$9,000	\$203,295	\$1,271	\$168,247	\$61,866	\$0	\$434,679
36015 IRON	Forest Park School District	\$300	\$9,000	\$135,984	\$1,243	\$108,621	\$27,720	\$0	\$273,568
36025 IRON	West Iron County Public Schools	\$300	\$9,000	\$255,138	\$3,197	\$205,440	\$83,979	\$0	\$547,753
37040 ISABELLA	Beal City Public Schools	\$300	\$9,000	\$193,176	\$0	\$123,756	\$29,136	\$0	\$346,068
37900 ISABELLA	Flextech High School Shepherd	\$300	\$9,000	\$20,751	\$0	\$0	\$3,089	\$0	\$23,840
37010 ISABELLA	Mt. Pleasant City School District	\$300	\$9,000	\$1,020,045	\$0	\$0	\$503,960	\$0	\$1,524,005
37901 ISABELLA	Renaissance Public School Academy	\$300	\$9,000	\$122,199	\$0	\$0	\$21,174	\$0	\$143,373
37060 ISABELLA	Shepherd Public Schools	\$300	\$9,000	\$502,431	\$0	\$245,993	\$103,730	\$0	\$852,154
38040 JACKSON	Columbia School District	\$300	\$9,000	\$453,558	\$0	\$219,654	\$92,900	\$0	\$766,112
38080 JACKSON	Concord Community Schools	\$300	\$9,000	\$184,434	\$399	\$150,876	\$49,725	\$0	\$385,434

^{*} Est.Total Foundation Payment Change does not account for changes in enrollment.

^{**} Decreases in Sec. 22d are due to changes in enrollment.






FISCAL			I				Est. Sec. 51f		
AGENCY							Additional		
		Est. Per-	Est. FY	Est. Total	5 .	Est. Sec. 22e	Special	Est. Sec. 61c	
District		Pupil	2022-23		Est. Sec. 22d	Rural	Education	Equipment	Cat Tatal
District Code County	District Name	Foundation	Foundation Allowance	•	Rural Districts	•	Reimbursement	Upgrades Change	Est. Total
38901 JACKSON	Da Vinci Institute	Increase \$300	\$9,000	Change* \$123,258	Change** \$0	Payment \$0	Change \$20,399	Silver \$0	Change \$143,657
38090 JACKSON	East Jackson Community Schools	\$300	\$9,000	\$232,029	\$0 \$0	\$0 \$0	\$20,399 \$111,311	\$0 \$0	\$343,340
38904 JACKSON	Francis Street Primary School	\$300	\$9,000	\$15,303	\$0 \$0	\$0 \$0	\$111,511	\$0 \$0	\$15,303
38050 JACKSON	Grass Lake Community Schools	\$300	\$9,000	\$386,934	\$0 \$0	\$0 \$0	\$63,598	\$0 \$0	\$450,532
38100 JACKSON	Hanover-Horton School District	\$300	\$9,000	\$318,285	\$0	\$152,593	\$58,123	\$0	\$529,001
38900 JACKSON	Jackson Preparatory & Early College	\$300	\$9,000	\$87,930	\$0	\$0	\$4,982	\$0	\$92,912
38170 JACKSON	Jackson Public Schools	\$300	\$9,000	\$1,319,274	\$0	\$0	\$483,329	\$0	\$1,802,603
38120 JACKSON	Michigan Center School District	\$300	\$9,000	\$399,840	\$0	\$0	\$138,584	\$ 0	\$538,424
38130 JACKSON	Napoleon Community Schools	\$300	\$9,000	\$370,131	\$0	\$0	\$92,694	\$0	\$462,825
38140 JACKSON	Northwest Community Schools	\$300	\$9,000	\$1,072,698	\$0	\$0	\$237,888	\$0	\$1,310,586
38902 JACKSON	Paragon Charter Academy	\$300	\$9,000	\$182,685	\$0	\$0	\$21,707	\$0	\$204,392
38150 JACKSON	Springport Public Schools	\$300	\$9,000	\$284,103	\$554	\$230,494	\$75,209	\$0	\$590,360
38020 JACKSON	Vandercook Lake Public Schools	\$300	\$9,000	\$197,796	\$0	\$0	\$78,541	\$0	\$276,337
38010 JACKSON	Western School District	\$300	\$9,000	\$811,083	\$0	\$0	\$233,955	\$0	\$1,045,038
39909 KALAMAZOO	Augusta Academy	\$300	\$9,000	\$8,745	\$0	\$0	\$162	\$0	\$8,907
39020 KALAMAZOO	Climax-Scotts Community Schools	\$300	\$9,000	\$164,475	(\$6,415)	\$131,532	\$32,318	\$0	\$321,911
39030 KALAMAZOO	Comstock Public Schools	\$300	\$9,000	\$527,028	\$0	\$0	\$189,958	\$0	\$716,986
39907 KALAMAZOO	Forest Academy	\$300	\$9,000	\$16,587	\$ 0	\$0	\$8,350	\$0	\$24,937
39050 KALAMAZOO	Galesburg-Augusta Community Schools	\$300	\$9,000	\$265,593	\$0 \$0	\$129,270	\$157,551	\$0 \$0	\$552,414
39065 KALAMAZOO	Gull Lake Community Schools	\$300	\$9,000	\$1,100,733	\$0 \$0	\$0 \$0	\$267,579	\$0 \$0	\$1,368,312 \$26,424
39911 KALAMAZOO 39010 KALAMAZOO	Kalamazoo Covenant Academy Kalamazoo Public Schools	\$300 \$300	\$9,000 \$9,000	\$24,843 \$2,596,467	\$0 \$0	\$0 \$0	\$11,278 \$1,422,094	\$0 \$0	\$36,121 \$5,020,451
39903 KALAMAZOO	Oakland Academy	\$300 \$300	\$9,000	\$3,586,467 \$52,785	\$0 \$0	\$0 \$0	\$1,433,984 \$5,729	\$0 \$0	\$5,020,451 \$58,514
39905 KALAMAZOO	Paramount Charter Academy	\$300	\$9,000	\$140,952	\$0 \$0	\$0 \$0	\$46,975	\$0 \$0	\$36,514 \$187,927
39130 KALAMAZOO	Parchment School District	\$300	\$9,000	\$483,246	\$0 \$0	\$0 \$0	\$141,549	\$0 \$0	\$624,795
39140 KALAMAZOO	Portage Public Schools	\$300	\$9,000	\$2,562,606	\$0	\$0 \$0	\$752,781	\$0 \$0	\$3,315,387
39160 KALAMAZOO	Schoolcraft Community Schools	\$300	\$9,000	\$310,128	\$0	\$0	\$77,294	\$0	\$387,422
39170 KALAMAZOO	Vicksburg Community Schools	\$300	\$9,000	\$786,366	\$0	\$0	\$191,385	\$0	\$977,751
39906 KALAMAZOO	Youth Advancement Academy	\$300	\$9,000	\$7,053	\$0	\$0	\$4,198	\$0	\$11,251
40060 KALKASKA	Excelsior Township S/D #1	\$300	\$9,000	\$16,353	\$429	\$12,938	\$0	\$0	\$29,720
40020 KALKASKA	Forest Area Community Schools	\$300	\$9,000	\$142,686	\$105	\$115,343	\$25,859	\$0	\$283,993
40040 KALKASKA	Kalkaska Public Schools	\$300	\$9,000	\$412,662	\$3,173	\$336,853	\$139,729	\$0	\$892,418
41908 KENT	Byron Center Charter School	\$300	\$9,000	\$49,899	\$0	\$0	\$15,366	\$0	\$65,265
41040 KENT	Byron Center Public Schools	\$300	\$9,000	\$1,335,411	\$0	\$0	\$239,542	\$0	\$1,574,953
41050 KENT	Caledonia Community Schools	\$300	\$9,000	\$1,407,855	\$0	\$0	\$404,962	\$0	\$1,812,817
41070 KENT	Cedar Springs Public Schools	\$300	\$9,000	\$956,520	\$0	\$0	\$396,715	\$0	\$1,353,235
41920 KENT	Chandler Woods Charter Academy	\$300	\$9,000	\$217,983	\$0	\$0	\$27,370	\$0	\$245,353
41080 KENT	Comstock Park Public Schools	\$300	\$9,000	\$536,364	\$0	\$0	\$175,580	\$0	\$711,944
41900 KENT	Covenant House Academy Grand Rapids	\$300	\$9,000	\$60,606	\$0	\$0	\$0	\$0	\$60,606
41918 KENT	Creative Technologies Academy	\$300	\$9,000	\$88,350	\$0	\$0	\$19,816	\$0	\$108,166
41916 KENT	Cross Creek Charter Academy	\$300	\$9,000	\$235,476	\$0 \$0	\$0 *0	\$26,434	\$0 \$0	\$261,910
41090 KENT	East Grand Rapids Public Schools	\$300	\$9,000	\$859,701	\$0 \$0	\$0 \$0	\$180,851	\$0 \$0	\$1,040,552
41905 KENT 41110 KENT	Excel Charter Academy Forest Hills Public Schools	\$300 \$300	\$9,000	\$238,383	\$0 \$0	\$0 \$0	\$35,254 \$769,200	\$0 \$0	\$273,637 \$2,470,909
41110 KENT 41120 KENT	Godfrey-Lee Public Schools	\$300 \$300	\$9,000 \$9,000	\$2,702,589 \$488,607	\$0 \$0	\$0 \$0	\$768,309 \$169,364	\$0 \$0	\$3,470,898 \$657,971
41020 KENT	Godwin Heights Public Schools	\$300	\$9,000	\$557,655	\$0 \$0	\$0 \$0	\$232,966	\$0 \$0	\$790,621
41921 KENT	Grand Rapids Child Discovery Center	\$300	\$9,000	\$81,705	\$0 \$0	\$0 \$0	\$13,100	\$0 \$0	\$94,805
41010 KENT	Grand Rapids Public Schools	\$300	\$9,000	\$4,088,517	\$0 \$0	\$0 \$0	\$2,139,378	\$0 \$0	\$6,227,895
41930 KENT	Grand River Preparatory High School	\$300	\$9,000	\$178,740	\$0	\$0 \$0	\$7,443	\$0 \$0	\$186,183
41130 KENT	Grandville Public Schools	\$300	\$9,000	\$1,648,791	\$0	\$0	\$423,463	\$0	\$2,072,254
41926 KENT	Hope Academy of West Michigan	\$300	\$9,000	\$109,323	\$0	\$0	\$15,017	\$0	\$124,340
41140 KENT	Kelloggsville Public Schools	\$300	\$9,000	\$659,373	\$0	\$0	\$151,637	\$0	\$811,010
41145 KENT	Kenowa Hills Public Schools	\$300	\$9,000	\$921,225	\$0	\$0	\$308,512	\$0	\$1,229,737
41150 KENT	Kent City Community Schools	\$300	\$9,000	\$380,964	\$0	\$184,029	\$106,755	\$0	\$671,748
	•		'	•		•	•		•

^{*} Est.Total Foundation Payment Change does not account for changes in enrollment.

^{**} Decreases in Sec. 22d are due to changes in enrollment.






FISCAL			ĺ				Est. Sec. 51f		
AGENCY		E.t D.	F.4 F./	F.A. T.4.1		F-4 0 00-	Additional	F. t. O 04	
		Est. Per-	Est. FY	Est. Total	Fat San 22d	Est. Sec. 22e	Special	Est. Sec. 61c	
District		Pupil Foundation	2022-23 Foundation		Est. Sec. 22d Rural Districts	Rural Transportation	Education Reimbursement	Equipment	Est. Total
Code County	District Name	Increase	Allowance	Change*	Change**	Payment	Change	Upgrades Change	Change
41160 KENT	Kentwood Public Schools	\$300	\$9,000	\$2,665,293	\$0	\$0	\$1,084,487	\$0	\$3,749,780
41914 KENT	Knapp Charter Academy	\$300	\$9,000	\$197,277	\$0	\$0	\$27,419	\$0	\$224,696
41922 KENT	Lighthouse Academy	\$300	\$9,000	\$90,771	\$0	\$0	\$15,024	\$0	\$105,795
41170 KENT	Lowell Area Schools	\$300	\$9,000	\$1,032,402	\$0	\$0	\$272,652	\$0	\$1,305,054
41901 KENT	New Branches Charter Academy	\$300	\$9,000	\$111,024	\$0	\$0	\$19,329	\$0	\$130,353
41929 KENT	NexTech High School	\$300	\$9,000	\$28,410	\$0	\$0	\$1,992	\$0	\$30,402
41025 KENT	Northview Public Schools	\$300	\$9,000	\$909,285	\$0	\$0	\$219,816	\$0	\$1,129,101
41931 KENT	PrepNet Virtual Academy	\$300	\$9,000	\$414,870	\$0	\$0	\$0	\$0	\$414,870
41919 KENT	Ridge Park Charter Academy	\$300	\$9,000	\$154,827	\$0	\$0	\$23,853	\$0	\$178,680
41928 KENT	River City Scholars Charter Academy	\$300	\$9,000	\$96,465	\$0	\$0	\$27,921	\$0	\$124,386
41210 KENT	Rockford Public Schools	\$300	\$9,000	\$2,295,702	\$0	\$0	\$614,256	\$0	\$2,909,958
41240 KENT	Sparta Area Schools	\$300	\$9,000	\$716,583	\$0	\$0	\$269,992	\$0	\$986,575
41910 KENT	Vanguard Charter Academy	\$300	\$9,000	\$236,541	\$0	\$0	\$25,760	\$0	\$262,301
41909 KENT	Vista Charter Academy	\$300	\$9,000	\$169,764	\$0	\$0	\$26,721	\$0	\$196,485
41915 KENT	Walker Charter Academy	\$300	\$9,000	\$208,893	\$0	\$0	\$27,713	\$0	\$236,606
41923 KENT	Wellspring Preparatory High School	\$300	\$9,000	\$99,459	\$0 \$0	\$0	\$12,270	\$0 \$0	\$111,729 \$255,827
41904 KENT 41924 KENT	West MI Academy of Environmental Science	\$300	\$9,000	\$228,303	\$0 \$0	\$0 \$0	\$27,534 \$11,803	\$0 \$0	\$255,837
41917 KENT	West Michigan Aviation Academy William C. Abney Academy	\$300 \$300	\$9,000 \$9,000	\$186,111 \$98,550	\$0 \$0	\$0 \$0	\$11,803 \$27,635	\$0 \$0	\$197,914 \$126,185
41026 KENT	Wyoming Public Schools	\$300	\$9,000	\$1,104,243	\$0 \$0	\$0 \$0	\$488,329	\$0 \$0	\$1,592,572
42030 KEWEENAW	Grant Township S/D #2	\$300	\$13,237	\$3,483	\$170	\$2,756	\$400,329 \$0	\$0 \$0	\$6,409
43040 LAKE	Baldwin Community Schools	\$300	\$9,000	\$144,003	\$2,469	\$117,420	\$41,150	\$0 \$0	\$305,042
44020 LAPEER	Almont Community Schools	\$300	\$9,000	\$404,988	ψ <u>2,</u> 403	\$0	\$89,642	\$0 \$0	\$494,630
44901 LAPEER	Chatfield School	\$300	\$9,000	\$145,863	\$0	\$0	\$18,461	\$0	\$164,324
44050 LAPEER	Dryden Community Schools	\$300	\$9,000	\$136,500	\$0	\$87,835	\$35,150	\$0	\$259,485
44060 LAPEER	Imlay City Community Schools	\$300	\$9,000	\$552,144	\$0	\$265,644	\$149,836	\$0	\$967,624
44010 LAPEER	Lapeer Community Schools	\$300	\$9,000	\$1,302,477	\$0	\$0	\$552,840	\$0	\$1,855,317
44090 LAPEER	North Branch Area Schools	\$300	\$9,000	\$716,754	\$0	\$343,847	\$208,185	\$0	\$1,268,786
45010 LEELANAU	Glen Lake Community Schools	\$300	\$9,000	\$198,558	\$946	\$158,576	\$52,427	\$0	\$410,507
45901 LEELANAU	Leelanau Montessori Public School Academy	\$300	\$9,000	\$18,261	\$0	\$0	\$2,245	\$0	\$20,506
45020 LEELANAU	Leland Public School District	\$300	\$9,000	\$141,768	\$2,297	\$113,131	\$23,429	\$0	\$280,625
45040 LEELANAU	Northport Public School District	\$300	\$9,799	\$40,656	\$270	\$32,324	\$9,481	\$0	\$82,731
45050 LEELANAU	Suttons Bay Public Schools	\$300	\$9,000	\$166,662	\$0	\$106,310	\$43,778	\$0	\$316,750
46020 LENAWEE	Addison Community Schools	\$300	\$9,000	\$207,990	\$159	\$167,986	\$74,309	\$0	\$450,444
46010 LENAWEE	Adrian Public Schools	\$300	\$9,000	\$797,421	\$0	\$0	\$233,971	\$0	\$1,031,392
46040 LENAWEE	Blissfield Community Schools	\$300	\$9,000	\$341,163	\$1,180	\$270,937	\$62,060	\$0	\$675,340
46050 LENAWEE	Britton Deerfield Schools	\$300	\$9,000	\$122,904	(\$324)	\$98,688	\$30,616	\$0	\$251,884
46060 LENAWEE	Clinton Community Schools	\$300	\$9,000	\$385,452	\$0 \$0	\$0	\$72,030	\$0	\$457,482
46080 LENAWEE	Hudson Area Schools	\$300	\$9,000	\$374,415	\$0 \$0	\$239,898	\$73,288	\$0 \$0	\$687,601
46090 LENAWEE 46100 LENAWEE	Madison School District (Lenawee) Morenci Area Schools	\$300 \$300	\$9,000 \$9,000	\$487,734	\$0 (\$243)	\$0 \$133,049	\$113,822 \$37,184	\$0 \$0	\$601,556
46110 LENAWEE	Onsted Community Schools	\$300	\$9,000	\$166,290 \$369,672	(\$243) \$0	\$239,738	\$85,669	\$0 \$0	\$336,280 \$695,079
46130 LENAWEE	Sand Creek Community Schools	\$300	\$9,000	\$309,072 \$221,478	\$217	\$239,736 \$180,312	\$40,395	\$0 \$0	\$442,402
46140 LENAWEE	Tecumseh Public Schools	\$300	\$9,000	\$732,363	\$2 17 \$0	\$100,312 \$0	\$190,276	\$0 \$0	\$922,639
47010 LIVINGSTON	Brighton Area Schools	\$300	\$9,000	\$2,689,797	\$0 \$0	\$0 \$0	\$571,336	\$0 \$0	\$3,261,133
47902 LIVINGSTON	Charyl Stockwell Academy	\$300	\$9,000	\$330,627	\$0	\$0	\$126,980	\$0	\$457,607
47903 LIVINGSTON	FlexTech High School	\$300	\$9,000	\$61,545	\$ 0	\$0	\$13,524	\$0	\$75,069
47030 LIVINGSTON	Fowlerville Community Schools	\$300	\$9,000	\$751,779	\$0	\$0	\$230,179	\$0	\$981,958
47060 LIVINGSTON	Hartland Consolidated Schools	\$300	\$9,000	\$1,525,980	\$0	\$0	\$413,923	\$0	\$1,939,903
47070 LIVINGSTON	Howell Public Schools	\$300	\$9,000	\$2,019,204	\$0	\$0	\$714,787	\$0	\$2,733,991
47901 LIVINGSTON	Kensington Woods Schools	\$300	\$9,000	\$37,572	\$0	\$0	\$5,306	\$0	\$42,878
47900 LIVINGSTON	Light of the World Academy	\$300	\$9,000	\$64,506	\$0	\$0	\$17,017	\$0	\$81,523
47080 LIVINGSTON	Pinckney Community Schools	\$300	\$9,000	\$639,540	\$0	\$0	\$222,040	\$0	\$861,580
48040 LUCE	Tahquamenon Area Schools	\$300	\$9,000	\$161,151	\$1,229	\$132,750	\$59,954	\$0	\$355,084

^{*} Est.Total Foundation Payment Change does not account for changes in enrollment.

^{**} Decreases in Sec. 22d are due to changes in enrollment.






Part	FISCAL			I				Est. Sec. 51f		
Public Note	AGENCY									
Debate Debate Poutdating						-		•		
Cost Contry Distor Name Distor Name Change Chan	District									Cat Tatal
48000 MACRIMAC Enguine Community Schools \$300 \$16,387 \$1,203 \$36 \$852 \$50 \$20,2891 48005 MACRIMAC Enguine Community Schools \$300 \$30,000 \$16,388 \$777 \$18,301,125 \$30 \$220,6894 48004 MACRIMAC Enguine Community Schools \$300 \$30,000 \$16,388 \$777 \$18,301,125 \$30 \$122,560 48005 MACRIMAC Morni Township School Delatet \$300 \$30,000 \$17,776 \$41,046 \$10,535 \$11,035 48006 MACRIMAC Morni Township School Delatet \$300 \$30,000 \$137,076 48006 MACRIMAC Tirst Laker Academy \$300 \$30,000 \$137,076 48006 MACRIMAC Tirst Laker Academy \$300 \$30,000 \$202,021 58006 MACRIMAC Tirst Laker Academy \$400 \$300 \$202,021 58006 MACRIMAC Tirst Laker Academy \$400 \$300 \$30,000 \$202,021 58006 MACRIMAC Tirst Laker Academy \$400 \$300 \$30,000 \$202,021 58006 MACRIMAC Tirst Laker Academy \$400 \$300 \$30,000 \$202,021 58006 MACRIMAC Tirst Laker Academy \$400 \$300 \$30,000 \$202,021 58006 MACRIMAC Tirst Laker Academy \$400 \$300 \$30,000 \$202,021 58006 MACRIMAC Tirst Laker Academy \$400 \$300 \$30,000 \$3		District Name			•		•			
4905 MACKINAC Engletine Connoticated Shools \$300 \$300.00 \$385,508 \$342 \$77.719 \$301,525 \$30 \$303,586 \$4000 MACKINAC Les Chines Community Strotos \$300 \$312,100 \$314,148 \$37.738 \$30,000 \$315,500 \$310,500										
				· ·		•		-	•	
4911 MACRIMAC Macrima Fundis School Blitch 500 512,078 57,486 58,987 513,586 50 544,779		<u> </u>								•
4000 MACNICHAC St. grame rans Schools \$300 \$30.00 \$31.239 \$791 \$20.4864 \$310.288 \$0 \$20.000 \$20.0000 \$30.00000 \$30.0000 \$30.0000 \$30.0000 \$30.0000 \$30.0000 \$30.0000 \$30.00		·								
Sept MACCINME Arademy Sa00 \$9,000 \$26,000 \$33,000		·								
5991 MACOMB						• •				•
		•								
		•								
S0010 MACOMB Center Line Public Schools \$300 \$10,334 \$71,407 \$0 \$0 \$308,002 \$30,005 \$309,000 \$10,023,955 \$000	50905 MACOMB	Arts Academy in the Woods	\$300		\$84,978		\$0	\$30,954		
	50918 MACOMB	Center Line Preparatory Academy	\$300	\$9,000	\$176,922	\$0	\$0	\$21,941	\$0	\$198,863
	50010 MACOMB	Center Line Public Schools	\$300	\$10,334	\$714,927	\$0	\$0	\$309,024	\$0	\$1,023,951
59002 MACOMB Estprinte Community Schools \$300 \$9,000 \$60,000 \$60,000 \$0.000 \$50,	50080 MACOMB	Chippewa Valley Schools	\$300	\$9,000	\$4,183,668	\$0	\$0	\$1,535,885	\$0	\$5,719,553
50020 MACOMB		•								•
82915 MACOMB Eaton Academy \$300 \$90,000 \$88,164 \$0 \$16,869 \$0 \$105,024 50090 MACOMB Fizzgerial Public Schools \$300 \$90,000 \$59,751 \$0 \$0 \$575,225 \$0 \$18,872,296 \$34,872,986 \$31,872,986 \$375,225 \$0 \$18,872,986 \$30 \$90,000 \$22,4787 \$0 \$0 \$575,225 \$0 \$18,872,996 \$22,105 \$0 <td></td> <td>· · · · · · · · · · · · · · · · · · ·</td> <td></td> <td></td> <td></td> <td>\$0</td> <td></td> <td></td> <td>\$0</td> <td></td>		· · · · · · · · · · · · · · · · · · ·				\$0			\$0	
50000 MACOMB Fitzgerald Public Schools \$300 \$300,0 \$300,0 \$300,0 \$312,0 \$00.0 \$354,208 \$00.0 \$345,028 \$00.0 \$		·								•
		•								
69922 MACOMB Great Oaks Academy \$300 \$9,000 \$224,878 \$0 \$0 \$224,078 \$0 \$226,078 \$0 \$226,078 \$0 \$226,078 \$0 \$000 \$17,394 \$0 \$000,674 \$0000 \$000 \$000 \$000 \$000 \$0000 \$000 \$0000 \$0000 \$0000 \$0000										•
		· · · · · · · · · · · · · · · · · · ·	•						•	•
50143 MACOMB		•								
50140 MACOMB		,								
5990 MACOMB Macomb Macsson Academy \$300 \$9,000 \$7,211 \$0 \$0 \$11,6564 \$0 \$15,554 \$0 \$15,554 \$0 \$10,000 \$0 \$0 \$0 \$0 \$11,897 \$0 \$83,108 \$0,000 \$7,211 \$0 \$0 \$0 \$11,897 \$0 \$83,108 \$0,000 \$202,880 \$0 \$0 \$31,8925 \$0 \$234,874 \$0,000 \$202,880 \$0 \$0 \$31,8925 \$0 \$234,874 \$0,000 \$202,880 \$0 \$0 \$24,884 \$0 \$252,840 \$0 \$0 \$24,884 \$0 \$252,840 \$0 \$0 \$0 \$24,884 \$0 \$252,840 \$0 \$0 \$0 \$24,884 \$0 \$252,840 \$0 \$0 \$0 \$24,884 \$0 \$252,840 \$0 \$0 \$0 \$24,884 \$0 \$252,840 \$0 \$0 \$0 \$0 \$0 \$0 \$0		,								
50914 MACOMB Macomb Montessori Academy \$300 \$9,000 \$71,211 \$0 \$0 \$11,897 \$0 \$234,786 \$0906 MACOMB Michigan Mathematics and Science Academy \$300 \$9,000 \$227,756 \$30 \$0 \$24,884 \$0 \$224,640 \$0160 MACOMB Michigan Mathematics and Science Academy \$300 \$9,000 \$227,756 \$0 \$0 \$24,884 \$0 \$262,640 \$0160 MACOMB Michigan Mathematics and Science Academy \$300 \$9,000 \$227,756 \$0 \$0 \$21,892 \$0 \$341,807 \$0008 MACOMB Michigan Mathematics and Science Academy \$300 \$9,000 \$227,325 \$0 \$0 \$0 \$21,692 \$0 \$3443,017 \$0008 MACOMB Michigan Mathematics and Science Academy \$300 \$9,000 \$417,846 \$0 \$0 \$111,949 \$0 \$529,795 \$0913 MACOMB Now Haven Community Schools \$300 \$9,000 \$417,846 \$0 \$0 \$0 \$111,949 \$0 \$529,795 \$0913 MACOMB Now International Academy \$300 \$9,000 \$417,846 \$0 \$0 \$0 \$34,404 \$0 \$0 \$500,400 \$0014 \$0008 \$0000 \$0008 \$0008 \$0008 \$0009 \$0008 \$0009										
50906 MACOMB Merritt Academy \$300 \$9,000 \$202,860 \$0 \$0 \$31,925 \$0 \$224,785 803924 MACOMB Michigan Mathematics and Science Academy \$300 \$9,000 \$227,725 \$0 \$0 \$0 \$21,692 \$0 \$226,260 80160 MACOMB Mount Clemens Community School District \$300 \$9,000 \$227,325 \$0 \$0 \$0 \$215,692 \$0 \$3443,017 80300 MACOMB Mic Clemens Montlessori Academy \$300 \$9,000 \$66,342 \$0 \$0 \$0 \$111,999 \$0 \$529,783 8043,017 \$0,000		•								
63924 MACOMB Michigan Mathematics and Science Academy \$300 \$9,000 \$237,756 \$0 \$0 \$24,884 \$0 \$262,640 \$0 \$14,801 \$0 \$24,884 \$0 \$24,841 \$0 \$0 \$24,844 \$0 \$43,017 \$000 \$0 \$27,732.52 \$0 \$0 \$16,421 \$0 \$82,763 \$0 \$16,421 \$0 \$82,763 \$0 \$16,421 \$0 \$82,763 \$0 \$10,742 \$0 \$82,763 \$0 \$10,421 \$0 \$82,763 \$0 \$10,421 \$0 \$82,763 \$0 \$10,421 \$0 \$82,763 \$0 \$11,149 \$0 \$82,763 \$0 \$10,142 \$0 \$42,408 \$0 \$0 \$11,149 \$0 \$82,763 \$0 \$11,147 \$0 \$42,408 \$0 \$0 \$11,149 \$0 \$22,795 \$0 \$11,141 \$0 \$0 \$33,632 \$0 \$11,114 \$0 \$0 \$0 \$0 \$0 \$0 \$0 \$0		· · · · · · · · · · · · · · · · · · ·					•			
		· · · · · · · · · · · · · · · · · · ·					· · · · · · · · · · · · · · · · · · ·			
50908 MACOMB Mt. Clemens Montessori Academy \$300 \$9,000 \$66,342 \$0 \$0 \$16,421 \$0 \$82,763 50170 MACOMB New Haven Community Schools \$300 \$9,000 \$417,846 \$0 \$0 \$111,949 \$0 \$529,795 50913 MACOMB Noor International Academy \$300 \$9,000 \$193,011 \$0 \$0 \$41,014 \$0 \$46,512 50912 MACOMB Prevail Academy \$300 \$9,000 \$151,176 \$0 \$0 \$38,522 \$0 \$221,633 50915 MACOMB Reach Charter Academy \$300 \$9,000 \$454,899 \$0 \$0 \$86,029 \$0 \$500,928 \$500,928 \$500,928 \$50 \$50,928,893 \$0 \$50,928,893 \$0 \$50,928,893 \$0 \$50,928,893 \$0 \$50,928,893 \$0 \$50,928,893 \$0 \$50,928,893 \$0 \$50,928,893 \$50,928,893 \$0 \$50,928,893 \$0 \$50,928,893 \$0 \$50,928,893 \$0 \$50,928,893 \$0 <td></td> <td>, ,</td> <td></td> <td></td> <td></td> <td></td> <td></td> <td></td> <td></td> <td>•</td>		, ,								•
Solit MACOMB New Haven Community Schools \$300 \$9,000 \$417,846 \$0 \$0 \$111,949 \$0 \$523,795		· · · · · · · · · · · · · · · · · · ·								
50913 MACOMB Noor International Academy \$300 \$9,000 \$42,408 \$0 \$4,104 \$0 \$46,512 50909 MACOMB Prevail Academy \$300 \$9,000 \$193,011 \$0 \$0 \$38,522 \$0 \$231,533 50912 MACOMB Reach Charter Academy \$300 \$9,000 \$151,176 \$0 \$0 \$86,029 \$0 \$180,170 50915 MACOMB Richmond Community Schools \$300 \$9,000 \$444,899 \$0 \$0 \$86,029 \$0 \$540,928 50915 MACOMB Rising Stars Academy \$300 \$9,000 \$0 \$0 \$0 \$83,383 \$0 \$33,833 \$0 \$33,833 \$0 \$33,833 \$0 \$33,833 \$0 \$30,900 \$0 \$0 \$0 \$0 \$60,928 \$0 \$0 \$442,892 \$0 \$1,996,199 \$0 \$0 \$442,892 \$0 \$1,996,199 \$0 \$0 \$442,892 \$0 \$1,602,404 \$0 \$0 \$416,842,892 \$0 <		· · · · · · · · · · · · · · · · · · ·								
60090 MACOMB Prevail Academy \$300 \$9,000 \$193,011 \$0 \$0 \$38,622 \$0 \$231,533 50912 MACOMB Reach Charter Academy \$300 \$9,000 \$151,176 \$0 \$0 \$28,994 \$0 \$180,002 50916 MACOMB Richmond Community Schools \$300 \$9,000 \$454,899 \$0 \$0 \$86,029 \$0 \$540,928 50916 MACOMB Rising Stars Academy \$300 \$9,000 \$0 \$0 \$33,833 \$0 \$33,833 \$0 \$33,833 \$0 \$33,833 \$0 \$33,833 \$0 \$33,833 \$0 \$33,833 \$0 \$33,833 \$0 \$33,833 \$0 \$33,833 \$0 \$33,833 \$0 \$33,833 \$0 \$33,833 \$0 \$33,833 \$0 \$33,833 \$0 \$33,833 \$0 \$33,833 \$0 \$33,833 \$0 \$33,833 \$0 \$342,892 \$0 \$0 \$0 \$0 \$0 \$0 \$0 \$0 \$0										
50912 MACOMB Reach Charter Ácademy \$300 \$9,000 \$151,176 \$0 \$0 \$28,994 \$0 \$180,170 50180 MACOMB Richmond Community Schools \$300 \$9,000 \$454,899 \$0 \$0 \$66,029 \$0 \$549,928 50915 MACOMB Rising Stars Academy \$300 \$9,000 \$0 \$0 \$0 \$33,833 \$0 \$33,833 50190 MACOMB Romeo Community Schools \$300 \$9,000 \$1,553,307 \$0 \$0 \$442,892 \$0 \$1,996,199 50200 MACOMB Roseville Community Schools \$300 \$9,000 \$1,193,208 \$0 \$0 \$46,832 \$0 \$160,2040 50210 MACOMB South Lake Schools \$300 \$9,000 \$7,524,444 \$0 \$0 \$2,694,698 \$0 \$10,219,142 50220 MACOMB Varien Consolidated Schools \$300 \$9,000 \$524,058 \$0 \$0 \$42,694,698 \$0 \$10,219,142 50220 MACOMB Warren Consolidated Schools \$300 <t< td=""><td></td><td>· · · · · · · · · · · · · · · · · · ·</td><td></td><td></td><td></td><td></td><td>•</td><td></td><td></td><td></td></t<>		· · · · · · · · · · · · · · · · · · ·					•			
50180 MACOMB Richmond Community Schools \$300 \$9,000 \$454,899 \$0 \$86,029 \$0 \$540,928 50915 MACOMB Rising Stars Academyy \$300 \$9,000 \$0 \$0 \$0 \$33,333 \$0 \$33,833 50190 MACOMB Romeo Community Schools \$300 \$9,000 \$1,553,307 \$0 \$0 \$442,892 \$0 \$1,996,199 5030 MACOMB Roseville Community Schools \$300 \$9,000 \$1,193,208 \$0 \$0 \$408,832 \$0 \$16,02,040 50210 MACOMB Osuth Lake Schools \$300 \$9,000 \$7,524,444 \$0 \$0 \$16,622 \$0 \$634,166 50210 MACOMB Ulica Community Schools \$300 \$9,000 \$7,524,444 \$0 \$0 \$1,621,466 \$10,211,42 \$10,22,074 \$0 \$10,21,416 \$10,21,41 \$10,20 \$10,21,41 \$10,20 \$10,21,41 \$10,20 \$10,21,41 \$10,20 \$10,20 \$10,20 \$10,20 \$10,20 \$10,20 \$10,20 \$10,20 <td></td> <td>· · · · · · · · · · · · · · · · · · ·</td> <td></td> <td></td> <td></td> <td></td> <td></td> <td></td> <td></td> <td></td>		· · · · · · · · · · · · · · · · · · ·								
50915 MACOMB Rising Stars Academy \$300 \$9,000 \$0 \$0 \$33,833 \$0 \$33,833 50190 MACOMB Romeo Community Schools \$300 \$9,000 \$1,553,307 \$0 \$0 \$442,892 \$0 \$1,996,199 50030 MACOMB Roseville Community Schools \$300 \$9,000 \$1,193,208 \$0 \$0 \$408,832 \$0 \$1,996,199 50200 MACOMB South Lake Schools \$300 \$9,000 \$7,524,444 \$0 \$0 \$2,694,698 \$0 \$10,219,142 50220 MACOMB Utica Community Schools \$300 \$9,000 \$7,524,444 \$0 \$0 \$2,694,698 \$0 \$10,219,142 50220 MACOMB Van Dyke Public Schools \$300 \$9,000 \$524,058 \$0 \$0 \$2,694,698 \$0 \$10,219,142 50220 MACOMB Warren Consolidated Schools \$300 \$9,000 \$524,058 \$0 \$0 \$0 \$422,074 \$0 \$946,132 50230 MACOMB Warren Consolidated Schools \$300		· · · · · · · · · · · · · · · · · · ·								
50190 MACOMB Romeo Community Schools \$300 \$9,000 \$1,553,307 \$0 \$0 \$442,892 \$0 \$1,996,199 50030 MACOMB Roseville Community Schools \$300 \$9,000 \$1,193,208 \$0 \$0 \$408,832 \$0 \$1,602,040 50210 MACOMB South Lake Schools \$300 \$9,705 \$457,704 \$0 \$0 \$176,462 \$0 \$634,166 50210 MACOMB Utica Community Schools \$300 \$9,000 \$7,524,444 \$0 \$0 \$2,694,698 \$0 \$10,219,142 50220 MACOMB Van Dyke Public Schools \$300 \$9,000 \$524,058 \$0 \$0 \$422,074 \$0 \$946,132 50220 MACOMB Warren Consolidated Schools \$300 \$9,337 \$3,600,102 \$0 \$0 \$1,853,869 \$0 \$54,337,991 50240 MACOMB Warren Woods Public Schools \$300 \$9,469 \$852,660 \$0 \$0 \$0 \$0 \$604,667 \$0 \$1,457,327 \$1000 MNISTEE Ber L		·								
50030 MACOMB Roseville Community Schools \$300 \$9,000 \$1,193,208 \$0 \$0 \$408,832 \$0 \$1,602,040 50200 MACOMB South Lake Schools \$300 \$9,705 \$457,704 \$0 \$0 \$176,462 \$0 \$634,166 50210 MACOMB Utica Community Schools \$300 \$9,000 \$7,524,444 \$0 \$0 \$2,694,698 \$0 \$1,91,142 50220 MACOMB Van Dyke Public Schools \$300 \$9,000 \$7,524,444 \$0 \$0 \$2,694,698 \$0 \$1,91,142 50220 MACOMB Warren Consolidated Schools \$300 \$9,000 \$3,600,102 \$0 \$0 \$1,833,689 \$0 \$5,433,791 50240 MACOMB Warren Woods Public Schools \$300 \$9,837 \$3,600,102 \$0 \$0 \$1,833,689 \$0 \$5,433,791 51020 MANISTEE Bear Lake Schools \$300 \$9,000 \$81,672 \$0 \$0 \$11,600 \$0 \$176,277 51903 MANISTEE Kaleva Norman Dickson School District		· · · · · · · · · · · · · · · · · · ·								
50200 MACOMB South Lake Schools \$300 \$9,705 \$457,704 \$0 \$0 \$176,462 \$0 \$634,166 50210 MACOMB Utica Community Schools \$300 \$9,000 \$7,524,444 \$0 \$0 \$2,694,698 \$0 \$10,219,142 50220 MACOMB Van Dyke Public Schools \$300 \$9,000 \$524,058 \$0 \$0 \$422,074 \$0 \$946,132 50230 MACOMB Warren Consolidated Schools \$300 \$9,837 \$3,600,102 \$0 \$0 \$1,833,689 \$0 \$5,433,791 50240 MACOMB Warren Woods Public Schools \$300 \$9,837 \$3,600,102 \$0 \$0 \$604,667 \$0 \$1,457,327 51020 MANISTEE Bear Lake Schools \$300 \$9,000 \$18,672 \$0 \$0 \$3,766 \$0 \$176,277 51045 MANISTEE Kaleva Norman Dickson School District \$300 \$9,000 \$163,245 \$1,521 \$130,168 \$28,240 \$0 \$22,438 51070 MANISTEE Manistee Area Public Schools		· · · · · · · · · · · · · · · · · · ·								
50220 MACOMB Van Dyke Public Schools \$9,000 \$524,058 \$0 \$0 \$422,074 \$0 \$946,132 50230 MACOMB Warren Consolidated Schools \$300 \$9,837 \$3,600,102 \$0 \$0 \$1,833,689 \$0 \$5,433,791 50240 MACOMB Warren Woods Public Schools \$300 \$9,846 \$852,660 \$0 \$0 \$604,667 \$0 \$1,476,227 51020 MANISTEE Bear Lake Schools \$300 \$9,000 \$99,995 \$1,163 \$72,569 \$11,600 \$0 \$1,476,227 51903 MANISTEE Casman Alternative Academy \$300 \$9,000 \$18,672 \$0 \$0 \$3,766 \$0 \$22,438 51045 MANISTEE Kaleva Norman Dickson School District \$300 \$9,000 \$163,245 \$1,521 \$130,168 \$28,240 \$0 \$323,174 51070 MANISTEE Manistee Area Public Schools \$300 \$9,000 \$350,463 \$0 \$170,161 \$79,787 \$0 \$600,411 51905 MANISTEE Michigan Great Lakes Virtual Academy	50200 MACOMB	·	\$300							
50230 MACOMB Warren Consolidated Schools \$300 \$9,837 \$3,600,102 \$0 \$0 \$1,833,689 \$0 \$5,433,791 50240 MACOMB Warren Woods Public Schools \$300 \$9,469 \$852,660 \$0 \$0 \$604,667 \$0 \$1,457,327 51020 MANISTEE Bear Lake Schools \$300 \$9,000 \$90,945 \$1,163 \$72,569 \$11,600 \$0 \$176,277 51903 MANISTEE Casman Alternative Academy \$300 \$9,000 \$18,672 \$0 \$0 \$3,766 \$0 \$22,438 51045 MANISTEE Kaleva Norman Dickson School District \$300 \$9,000 \$163,245 \$1,521 \$130,168 \$28,240 \$0 \$323,174 51070 MANISTEE Manistee Area Public Schools \$300 \$9,000 \$350,463 \$0 \$170,161 \$79,787 \$0 \$600,411 51905 MANISTEE Michigan Great Lakes Virtual Academy \$300 \$9,000 \$10,591,44 \$0 \$132,643 \$0 \$1,137,787 \$0 \$2040 MARQUETTE Gwinn Area Comm	50210 MACOMB	Utica Community Schools	\$300	\$9,000	\$7,524,444	\$0	\$0	\$2,694,698	\$0	\$10,219,142
50240 MACOMB Warren Woods Public Schools \$300 \$9,469 \$852,660 \$0 \$0 \$604,667 \$0 \$1,457,327 51020 MANISTEE Bear Lake Schools \$300 \$9,000 \$90,945 \$1,163 \$72,569 \$11,600 \$0 \$176,277 51903 MANISTEE Casman Alternative Academy \$300 \$9,000 \$18,672 \$0 \$0 \$3,766 \$0 \$22,438 51045 MANISTEE Kaleva Norman Dickson School District \$300 \$9,000 \$163,245 \$1,521 \$130,168 \$28,240 \$0 \$323,174 51070 MANISTEE Manistee Area Public Schools \$300 \$9,000 \$160,245 \$1,521 \$130,168 \$28,240 \$0 \$323,174 51070 MANISTEE Manistee Area Public Schools \$300 \$9,000 \$1,005,144 \$0 \$132,643 \$0 \$1,137,787 51060 MANISTEE Michigan Great Lakes Virtual Academy \$300 \$9,000 \$10,05,144 \$0 \$0 \$132,643 \$0 \$1,137,787 51060 MARQUETTE Gwinn Area	50220 MACOMB	Van Dyke Public Schools	\$300	\$9,000	\$524,058	\$0	\$0	\$422,074	\$0	\$946,132
51020 MANISTEE Bear Lake Schools \$300 \$9,000 \$90,945 \$1,163 \$72,569 \$11,600 \$0 \$176,277 51903 MANISTEE Casman Alternative Academy \$300 \$9,000 \$18,672 \$0 \$0 \$3,766 \$0 \$22,438 51045 MANISTEE Kaleva Norman Dickson School District \$300 \$9,000 \$163,245 \$1,521 \$130,168 \$28,240 \$0 \$323,174 51070 MANISTEE Manistee Area Public Schools \$300 \$9,000 \$350,463 \$0 \$170,161 \$79,787 \$0 \$600,411 51905 MANISTEE Michigan Great Lakes Virtual Academy \$300 \$9,000 \$1,005,144 \$0 \$0 \$132,643 \$0 \$1,137,787 51060 MANISTEE Onekama Consolidated Schools \$300 \$9,000 \$105,981 \$1,892 \$84,737 \$28,397 \$0 \$221,008 52040 MARQUETTE Gwinn Area Community Schools \$300 \$9,000 \$187,662 \$0 \$0 \$111,725 \$0 \$299,387 52170 MARQUETTE	50230 MACOMB	Warren Consolidated Schools	\$300	\$9,837	\$3,600,102	\$0	\$0	\$1,833,689	\$0	\$5,433,791
51903 MANISTEE Casman Alternative Academy \$300 \$9,000 \$18,672 \$0 \$0 \$3,766 \$0 \$22,438 51045 MANISTEE Kaleva Norman Dickson School District \$300 \$9,000 \$163,245 \$1,521 \$130,168 \$28,240 \$0 \$323,174 51070 MANISTEE Manistee Area Public Schools \$300 \$9,000 \$350,463 \$0 \$170,161 \$79,787 \$0 \$600,411 51905 MANISTEE Michigan Great Lakes Virtual Academy \$300 \$9,000 \$1,005,144 \$0 \$0 \$132,643 \$0 \$1,137,787 51060 MANISTEE Onekama Consolidated Schools \$300 \$9,000 \$105,981 \$1,892 \$84,737 \$28,397 \$0 \$221,008 52040 MARQUETTE Gwinn Area Community Schools \$300 \$9,000 \$301,002 \$4,035 \$250,122 \$108,958 \$0 \$299,387 52170 MARQUETTE Marquette Area Public Schools \$300 \$9,000 \$946,305 \$0 \$0 \$1,481,543	50240 MACOMB	Warren Woods Public Schools	\$300	\$9,469	\$852,660	\$0	\$0	\$604,667	\$0	\$1,457,327
51045 MANISTEE Kaleva Norman Dickson School District \$300 \$9,000 \$163,245 \$1,521 \$130,168 \$28,240 \$0 \$323,174 51070 MANISTEE Manistee Area Public Schools \$300 \$9,000 \$350,463 \$0 \$170,161 \$79,787 \$0 \$600,411 51905 MANISTEE Michigan Great Lakes Virtual Academy \$300 \$9,000 \$1,005,144 \$0 \$0 \$132,643 \$0 \$1,137,787 51060 MANISTEE Onekama Consolidated Schools \$300 \$9,000 \$105,981 \$1,892 \$84,737 \$28,397 \$0 \$221,008 52040 MARQUETTE Gwinn Area Community Schools \$300 \$9,000 \$301,002 \$4,035 \$250,122 \$108,958 \$0 \$664,117 52180 MARQUETTE Ishpeming Public School District No. 1 \$300 \$9,000 \$187,662 \$0 \$0 \$11,725 \$0 \$299,387 52170 MARQUETTE Marquette Area Public Schools \$300 \$9,000 \$946,305 \$0 \$0 \$1,481,543	51020 MANISTEE	Bear Lake Schools	\$300	\$9,000	\$90,945	\$1,163	\$72,569	\$11,600	\$0	\$176,277
51070 MANISTEE Manistee Area Public Schools \$300 \$9,000 \$350,463 \$0 \$170,161 \$79,787 \$0 \$600,411 51905 MANISTEE Michigan Great Lakes Virtual Academy \$300 \$9,000 \$1,005,144 \$0 \$0 \$132,643 \$0 \$1,337,787 51060 MANISTEE Onekama Consolidated Schools \$300 \$9,000 \$105,981 \$1,892 \$84,737 \$28,397 \$0 \$221,008 52040 MARQUETTE Gwinn Area Community Schools \$300 \$9,000 \$301,002 \$4,035 \$250,122 \$108,958 \$0 \$664,117 52180 MARQUETTE Ishpeming Public School District No. 1 \$300 \$9,000 \$187,662 \$0 \$0 \$111,725 \$0 \$299,387 52170 MARQUETTE Marquette Area Public Schools \$300 \$9,000 \$946,305 \$0 \$0 \$1,481,543	51903 MANISTEE	Casman Alternative Academy	\$300	\$9,000	\$18,672	\$0	\$0	\$3,766	\$0	\$22,438
51905 MANISTEE Michigan Great Lakes Virtual Academy \$300 \$9,000 \$1,005,144 \$0 \$0 \$132,643 \$0 \$1,137,787 51060 MANISTEE Onekama Consolidated Schools \$300 \$9,000 \$105,981 \$1,892 \$84,737 \$28,397 \$0 \$221,008 52040 MARQUETTE Gwinn Area Community Schools \$300 \$9,000 \$301,002 \$4,035 \$250,122 \$108,958 \$0 \$664,117 52180 MARQUETTE Ishpeming Public School District No. 1 \$300 \$9,000 \$187,662 \$0 \$0 \$111,725 \$0 \$299,387 52170 MARQUETTE Marquette Area Public Schools \$300 \$9,000 \$946,305 \$0 \$0 \$1,481,543						\$1,521				
51060 MANISTEE Onekama Consolidated Schools \$300 \$9,000 \$105,981 \$1,892 \$84,737 \$28,397 \$0 \$221,008 52040 MARQUETTE Gwinn Area Community Schools \$300 \$9,000 \$301,002 \$4,035 \$250,122 \$108,958 \$0 \$664,117 52180 MARQUETTE Ishpeming Public School District No. 1 \$300 \$9,000 \$187,662 \$0 \$0 \$111,725 \$0 \$299,387 52170 MARQUETTE Marquette Area Public Schools \$300 \$9,000 \$946,305 \$0 \$0 \$535,238 \$0 \$1,481,543										
52040 MARQUETTE Gwinn Area Community Schools \$300 \$9,000 \$301,002 \$4,035 \$250,122 \$108,958 \$0 \$664,117 52180 MARQUETTE Ishpeming Public School District No. 1 \$300 \$9,000 \$187,662 \$0 \$0 \$111,725 \$0 \$299,387 52170 MARQUETTE Marquette Area Public Schools \$300 \$9,000 \$946,305 \$0 \$0 \$535,238 \$0 \$1,481,543		· · · · · · · · · · · · · · · · · · ·								
52180 MARQUETTE Ishpeming Public School District No. 1 \$300 \$9,000 \$187,662 \$0 \$111,725 \$0 \$299,387 52170 MARQUETTE Marquette Area Public Schools \$300 \$9,000 \$946,305 \$0 \$0 \$535,238 \$0 \$1,481,543										
52170 MARQUETTE Marquette Area Public Schools \$300 \$9,000 \$946,305 \$0 \$535,238 \$0 \$1,481,543		· · · · · · · · · · · · · · · · · · ·								
		•								•
52090 MARQUETTE Negaunee Public Schools \$300 \$9,000 \$439,482 \$0 \$292,002 \$213,680 \$0 \$945,164		·					•			
·		•								
52015 MARQUETTE NICE Community School District \$300 \$9,000 \$335,106 \$2,440 \$273,693 \$151,091 \$0 \$762,330	52015 MAKQUETTE	NICE COMMUNITY SCHOOL DISTRICT	\$300	\$9,000	\$335,106	\$2,440	\$273,693	\$151,091	\$0	\$/62,33U

^{*} Est.Total Foundation Payment Change does not account for changes in enrollment.

^{**} Decreases in Sec. 22d are due to changes in enrollment.





FISCAL							Est. Sec. 51f		
AGENCY		5 / 5	E (E)(- . -		5 1 0 00	Additional	E 1 0 01	
		Est. Per-	Est. FY	Est. Total		Est. Sec. 22e	Special	Est. Sec. 61c	
District		Pupil Foundation	2022-23 Foundation		Est. Sec. 22d Rural Districts	Rural	Education Reimbursement	Equipment Upgrades	Est. Total
Code County	District Name	Increase	Allowance	Change*	Change**	Payment	Change	Change	Change
52901 MARQUETTE	North Star Montessori Academy	\$300	\$9,000	\$59,682	\$0	\$0	\$12,597	\$0	\$72,279
52100 MARQUETTE	Powell Township Schools	\$300	\$9,000	\$9,999	\$37	\$8,015	\$7,460	\$0	\$25,511
52110 MARQUETTE	Republic-Michigamme Schools	\$300	\$9,300	\$25,827	(\$230)	\$20,649	\$10,268	\$0	\$56, 5 15
52160 MARQUETTE	Wells Township School District	\$300	\$9,672	\$5,181	\$189	\$4,146	\$34	\$0	\$9,551
53901 MASON	Gateway To Success Academy	\$300	\$9,000	\$30,678	\$0	\$0	\$5,734	\$0	\$36,412
53040 MASON	Ludington Area School District	\$300	\$9,000	\$595,722	\$0	\$0	\$141,339	\$0	\$737,061
53010 MASON	Mason County Central Schools	\$300	\$9,000	\$362,526	\$1,294	\$294,435	\$65,206	\$0	\$723,460
53020 MASON	Mason County Eastern Schools	\$300	\$9,000	\$120,027	\$493	\$96,282	\$13,521	\$0	\$230,323
54010 MECOSTA	Big Rapids Public Schools	\$300	\$9,000	\$673,254	\$0	\$329,138	\$131,964	\$0	\$1,134,356
54025 MECOSTA	Chippewa Hills School District	\$300	\$9,000	\$535,395	\$4,910	\$446,557	\$146,385	\$0	\$1,133,247
54901 MECOSTA	Crossroads Charter Academy	\$300	\$9,000	\$79,629	\$0	\$0	\$16,787	\$0	\$96,416
54040 MECOSTA	Morley Stanwood Community Schools	\$300	\$9,000	\$311,709	\$895	\$251,069	\$128,055	\$0	\$691,729
21090 MENOMINEE	Bark River-Harris School District	\$300	\$9,000	\$217,044	\$2,697	\$174,383	\$40,157	\$0 \$0	\$434,281 \$467,267
55010 MENOMINEE	Carney-Nadeau Public Schools	\$300	\$9,000	\$81,936	\$627	\$66,611	\$18,193	\$0 \$0	\$167,367 \$740,436
55100 MENOMINEE 55901 MENOMINEE	Menominee Area Public Schools Nah Tah Wahsh Public School Academy	\$300 \$300	\$9,000 \$9,000	\$339,894 \$55,389	\$0 \$0	\$218,770	\$151,762 \$0	\$0 \$0	\$710,426 \$55,380
55115 MENOMINEE	North Central Area Schools	\$300 \$300	\$9,000	\$99,606	\$508	\$0 \$79,774	\$21,985	\$0 \$0	\$55,389 \$201,873
55120 MENOMINEE	Stephenson Area Public Schools	\$300	\$9,000	\$139,050	\$524	\$110,973	\$20,874	\$0 \$0	\$201,873 \$271,422
55900 MENOMINEE	Uplift Michigan Academy	\$300	\$9,000	\$199,539	\$0	\$0	\$23,851	\$0 \$0	\$223,390
56903 MIDLAND	Academic and Career Education Academy	\$300	\$9,000	\$33,612	\$0	\$0	\$1,462	\$0	\$35,074
56020 MIDLAND	Bullock Creek School District	\$300	\$9,000	\$494,127	\$0	\$0	\$183,882	\$0	\$678,009
56030 MIDLAND	Coleman Community Schools	\$300	\$9,000	\$174,639	(\$36)	\$141,916	\$58,548	\$0	\$375,068
56050 MIDLAND	Meridian Public Schools	\$300	\$9,000	\$385,110	\$0	\$251,393	\$116,273	\$0	\$752,776
56010 MIDLAND	Midland Public Schools	\$300	\$9,122	\$2,152,284	\$0	\$0	\$1,010,506	\$0	\$3,162,790
56901 MIDLAND	Windover High School	\$300	\$9,000	\$31,212	\$0	\$0	\$2,290	\$0	\$33,502
57020 MISSAUKEE	Lake City Area School District	\$300	\$9,000	\$339,288	\$599	\$271,604	\$60,695	\$0	\$672,186
57030 MISSAUKEE	McBain Rural Agricultural Schools	\$300	\$9,000	\$299,238	\$2,745	\$242,803	\$57,937	\$0	\$602,723
58020 MONROE	Airport Community Schools	\$300	\$9,000	\$837,648	\$0	\$0	\$217,920	\$0	\$1,055,568
58030 MONROE	Bedford Public Schools	\$300	\$9,000	\$1,192,452	\$0	\$0	\$243,762	\$0	\$1,436,214
58050 MONROE	Dundee Community Schools	\$300	\$9,000	\$543,915	\$0	\$0	\$48,694	\$0	\$592,609
58070 MONROE	Ida Public School District	\$300	\$9,000	\$437,997	\$0	\$0	\$78,262	\$0	\$516,259
58080 MONROE	Jefferson Schools (Monroe)	\$300	\$12,011	\$391,131	\$0	\$0	\$135,450	\$0	\$526,581
58090 MONROE	Mason Consolidated Schools (Monroe)	\$300	\$9,000	\$302,751	\$0	\$0	\$73,670	\$0	\$376,421
58010 MONROE	Monroe Public Schools	\$300	\$9,000	\$1,395,645	\$0 \$0	\$0 \$0	\$324,131	\$0 \$0	\$1,719,776 \$20,706
58901 MONROE 58100 MONROE	New Bedford Academy Summerfield Schools	\$300 \$300	\$9,000 \$9,000	\$22,995 \$179,610	\$0 \$0	\$0 \$114 580	\$5,711 \$32,737	\$0 \$0	\$28,706 \$336,936
58902 MONROE	Triumph Academy	\$300 \$300	\$9,000	\$237,804	\$0 \$0	\$114,589 \$0	\$32,737 \$31,787	\$0 \$0	\$326,936 \$269,591
58110 MONROE	Whiteford Agricultural School District of the Counties of Lenawee and Monroe	\$300	\$9,000	\$232,878	\$0 \$0	\$110,877	\$48,857	\$0 \$0	\$392,612
59020 MONTCALM	Carson City-Crystal Area Schools	\$300	\$9,000	\$232,302	\$906	\$188,681	\$60,381	\$0 \$0	\$482,270
59125 MONTCALM	Central Montcalm Public Schools	\$300	\$9,000	\$415,134	\$1,166	\$333,300	\$103,812	\$0	\$853,412
41911 MONTCALM	Flat River Academy	\$300	\$9,000	\$40,899	\$0	\$0	\$6,851	\$0	\$47,750
59070 MONTCALM	Greenville Public Schools	\$300	\$9,000	\$1,055,682	\$0	\$0	\$341,516	\$0	\$1,397,198
59090 MONTCALM	Lakeview Community Schools (Montcalm)	\$300	\$9,000	\$302,946	\$3,190	\$244,547	\$96,054	\$0	\$646,737
59045 MONTCALM	Montabella Community Schools	\$300	\$9,000	\$223,809	\$1,600	\$178,700	\$77,778	\$0	\$481,887
59900 MONTCALM	Success Virtual Learning Centers of Michigan	\$300	\$9,000	\$470,292	\$0	\$0	\$59,708	\$0	\$530,000
59080 MONTCALM	Tri County Area Schools	\$300	\$9,000	\$505,023	\$0	\$329,467	\$253,411	\$0	\$1,087,901
59150 MONTCALM	Vestaburg Community Schools	\$300	\$9,000	\$265,605	\$0	\$172,047	\$89,788	\$0	\$527,440
60010 MONTMORENCY	Atlanta Community Schools	\$300	\$9,000	\$72,987	(\$410)	\$58,964	\$12,443	\$0	\$143,984
60020 MONTMORENCY	Hillman Community Schools	\$300	\$9,000	\$121,128	\$567	\$99,282	\$22,581	\$0	\$243,558
61080 MUSKEGON	Fruitport Community Schools	\$300	\$9,000	\$774,504	\$0	\$0	\$351,672	\$0	\$1,126,176
61120 MUSKEGON	Holton Public Schools	\$300	\$9,000	\$239,046	\$1,487	\$193,767	\$79,169	\$0	\$513,469
61060 MUSKEGON	Mona Shores Public School District	\$300	\$9,000	\$1,116,843	\$0 #0	\$0	\$418,102	\$0 \$0	\$1,534,945
61180 MUSKEGON	Montague Area Public Schools	\$300	\$9,000	\$396,705	\$0 \$0	\$259,641	\$156,217	\$0 \$0	\$812,563
61906 MUSKEGON	Muskegon Covenant Academy	\$300	\$9,000	\$32,649	\$0	\$0	\$4,737	\$0	\$37,386

^{*} Est.Total Foundation Payment Change does not account for changes in enrollment.

^{**} Decreases in Sec. 22d are due to changes in enrollment.



Estimated FY 2022-23 District Impact: House Appropriations Committee

FISCAL			ĺ				Est. Sec. 51f		
AGENCY		Est Des	F.4. F.V	F.4 T.4.1		F.t. 0 00.	Additional	F.t. 0 04.	
		Est. Per-	Est. FY	Est. Total		Est. Sec. 22e	Special	Est. Sec. 61c	
District		Pupil Foundation	2022-23 Foundation		Est. Sec. 22d Rural Districts	Rural	Education Reimbursement	Equipment Upgrades	Est. Total
Code County	District Name	Increase	Allowance	Change*	Change**	Payment	Change	Change	Change
61905 MUSKEGON	Muskegon Heights Public School Academy System	\$300	\$9,000	\$188,460	\$0	\$0	\$56,126	\$0	\$244,586
61900 MUSKEGON	Muskegon Montessori Academy for Environmental Change	\$300	\$9,000	\$48,108	\$0	\$0	\$8,100	\$0	\$56,208
61010 MUSKEGON	Muskegon, Public Schools of the City of	\$300	\$9,000	\$974,661	\$0	\$0	\$402,202	\$0	\$1,376,863
61230 MUSKEGON	North Muskegon Public Schools	\$300	\$9,000	\$280,713	\$0	\$0	\$101,930	\$0	\$382,643
61065 MUSKEGON	Oakridge Public Schools	\$300	\$9,000	\$563,262	\$0	\$0	\$164,272	\$0	\$727,534
61190 MUSKEGON	Orchard View Schools	\$300	\$9,000	\$655,608	\$0	\$0	\$225,494	\$0	\$881,102
61210 MUSKEGON	Ravenna Public Schools	\$300	\$9,000	\$311,469	\$0	\$201,448	\$83,597	\$0	\$596,514
61220 MUSKEGON	Reeths-Puffer Schools	\$300	\$9,000	\$1,020,339	\$0	\$0	\$444,781	\$0	\$1,465,120
61904 MUSKEGON	Three Oaks Public School Academy	\$300	\$9,000	\$110,073	\$0	\$0	\$25,968	\$0	\$136,041
61902 MUSKEGON	Timberland Academy	\$300	\$9,000	\$179,601	\$0	\$0	\$38,098	\$0	\$217,699
61240 MUSKEGON	Whitehall District Schools	\$300	\$9,000	\$586,704	\$0	\$0	\$199,440	\$0	\$786,144
62470 NEWAYGO	Big Jackson School District	\$300	\$9,000	\$6,453	\$268	\$5,108	\$234	\$0	\$12,063
62040 NEWAYGO	Fremont Public School District	\$300	\$9,000	\$581,202	\$0	\$382,015	\$178,573	\$0	\$1,141,790
62050 NEWAYGO	Grant Public School District	\$300	\$9,000	\$479,445	\$0	\$317,791	\$128,757	\$0 \$0	\$925,993
62060 NEWAYGO	Hesperia Community Schools	\$300	\$9,000	\$255,957	\$2,834	\$212,116	\$74,314	\$0 \$0	\$545,221
62070 NEWAYGO	Newaygo Public School District	\$300	\$9,000	\$456,582	\$0 (\$204)	\$222,569	\$88,445	\$0 \$0	\$767,596
62090 NEWAYGO 63901 OAKLAND	White Cloud Public Schools	\$300 \$300	\$9,000 \$9,000	\$253,308 \$99,975	(\$301)	\$212,375	\$88,837 \$2,380	\$0 \$0	\$554,219 \$102.255
63915 OAKLAND	AGBU Alex-Marie Manoogian School Arts and Technology Academy of Pontiac	\$300 \$300	\$9,000	\$224,832	\$0 \$0	\$0 \$0	\$2,360 \$20,128	\$0 \$0	\$102,355 \$244,960
63070 OAKLAND	Avondale School District	\$300	\$9,000	\$1,480,278	\$0 \$0	\$0 \$0	\$411,612	\$0 \$0	\$1,891,890
63050 OAKLAND	Berkley School District	\$300	\$9,000	\$1,800,438	\$0 \$0	\$0 \$0	\$612,741	\$0 \$0	\$2,413,179
63010 OAKLAND	Birmingham Public Schools	\$300	\$12,755	\$2,081,610	\$0 \$0	\$0	\$1,695,193	\$0 \$0	\$3,776,803
63080 OAKLAND	Bloomfield Hills Schools	\$300	\$12,835	\$1,497,012	\$0	\$0	\$1,614,011	\$0	\$3,111,023
63917 OAKLAND	Bradford Academy	\$300	\$9,000	\$298,899	\$0	\$0	\$66,990	\$0	\$365,889
63180 OAKLAND	Brandon School District in the Counties of Oakland and Lapeer	\$300	\$9,000	\$623,553	\$0	\$0	\$180,002	\$0	\$803,555
63190 OAKLAND	Clarkston Community School District	\$300	\$9,000	\$2,797,344	\$0	\$0	\$1,112,763	\$0	\$3,910,107
63270 OAKLAND	Clawson Public Schools	\$300	\$9,000	\$371,793	\$0	\$0	\$244,981	\$0	\$616,774
63921 OAKLAND	Crescent Academy	\$300	\$9,000	\$203,151	\$0	\$0	\$38,934	\$0	\$242,085
63910 OAKLAND	Dr. Joseph F. Pollack Academic Center of Excellence	\$300	\$9,000	\$200,796	\$0	\$0	\$37,093	\$0	\$237,889
63200 OAKLAND	Farmington Public School District	\$300	\$10,876	\$2,543,529	\$0	\$0	\$1,831,129	\$0	\$4,374,658
63926 OAKLAND	Faxon Academy	\$300	\$9,000	\$18,210	\$0	\$0	\$4,244	\$0	\$22,454
63020 OAKLAND	Ferndale Public Schools	\$300	\$9,000	\$848,064	\$0	\$0	\$320,741	\$0	\$1,168,805
63923 OAKLAND	Four Corners Montessori Academy	\$300	\$9,000	\$96,711	\$0	\$0	\$17,707	\$0	\$114,418
63907 OAKLAND	Great Lakes Academy	\$300	\$9,000	\$60,507	\$0	\$0	\$28,192	\$0	\$88,699
63130 OAKLAND	Hazel Park, School District of the City of	\$300	\$9,000	\$827,658	\$0	\$0	\$910,719	\$0	\$1,738,377
63911 OAKLAND	Holly Academy	\$300	\$9,000	\$183,618	\$0 \$0	\$0	\$42,775	\$0 \$0	\$226,393
63210 OAKLAND 63220 OAKLAND	Holly Area School District	\$300	\$9,000	\$899,388	\$0 \$0	\$0 \$0	\$443,558	\$0 \$0	\$1,342,946 \$3,340,354
63938 OAKLAND	Huron Valley Schools Keys Grace Academy	\$300 \$300	\$9,000 \$9,000	\$2,287,182 \$136,179	\$0 \$0	\$0 \$0	\$1,053,069 \$13,412	\$0 \$0	\$3,340,251 \$149,591
63934 OAKLAND	Kingsbury Country Day School	\$300 \$300	\$9,000	\$105,555	\$0 \$0	\$0 \$0	\$6,471	\$0 \$0	\$149,591 \$112,026
63230 OAKLAND	Lake Orion Community Schools	\$300	\$9,000	\$2,038,311	\$0 \$0	\$0 \$0	\$1,074,701	\$0 \$0	\$3,113,012
63280 OAKLAND	Lamphere Public Schools	\$300	\$11,260	\$636,354	\$0 \$0	\$0 \$0	\$532,711	\$0 \$0	\$1,169,065
63918 OAKLAND	Laurus Academy	\$300	\$9,000	\$235,827	\$0	\$0	\$23,090	\$0	\$258,917
63920 OAKLAND	Life Skills Center of Pontiac	\$300	\$9,000	\$12,300	\$0	\$0	\$6,041	\$0	\$18,341
63939 OAKLAND	Lighthouse Connections Academy	\$300	\$9,000	\$887,805	\$0	\$0	\$67,745	\$0	\$955,550
63140 OAKLAND	Madison District Public Schools	\$300	\$9,000	\$259,134	\$0	\$0	\$166,857	\$0	\$425,991
41925 OAKLAND	Michigan Virtual Charter Academy	\$300	\$9,000	\$842,151	\$0	\$0	\$198,103	\$0	\$1,040,254
63928 OAKLAND	Momentum Academy	\$300	\$9,000	\$64,734	\$0	\$0	\$9,067	\$0	\$73,801
63100 OAKLAND	Novi Community School District	\$300	\$9,310	\$1,940,766	\$0	\$0	\$623,985	\$0	\$2,564,751
63250 OAKLAND	Oak Park, School District of the City of	\$300	\$9,000	\$1,034,853	\$0	\$0	\$554,404	\$0	\$1,589,257
63900 OAKLAND	Oakland County Academy of Media & Technology	\$300	\$9,000	\$47,607	\$0	\$0	\$3,285	\$0	\$50,892
63931 OAKLAND	Oakland FlexTech High School	\$300	\$9,000	\$52,857	\$0	\$0	\$8,575	\$0	\$61,432
63909 OAKLAND	Oakside Prep Academy	\$300	\$9,000	\$282,678	\$0	\$0	\$32,533	\$0	\$315,211
63110 OAKLAND	Oxford Community Schools	\$300	\$9,000	\$2,043,675	\$0	\$0	\$757,636	\$0	\$2,801,311

^{*} Est.Total Foundation Payment Change does not account for changes in enrollment.

^{**} Decreases in Sec. 22d are due to changes in enrollment.






FISCAL			I				Est. Sec. 51f		
AGENCY			5 (5)			-	Additional	5 . 0 . 0.	
		Est. Per-	Est. FY	Est. Total	Fat Can 22d	Est. Sec. 22e	Special	Est. Sec. 61c	
District		Pupil Foundation	2022-23 Foundation		Est. Sec. 22d Rural Districts	Rural	Education Reimbursement	Equipment	Est. Total
Code County	District Name	Increase	Allowance	Change*	Change**	Payment	Change	Upgrades Change	Change
63906 OAKLAND	Pontiac Academy for Excellence	\$300	\$9,000	\$157,530	\$0	\$0	\$46,615	\$0	\$204,145
63030 OAKLAND	Pontiac City School District	\$300	\$9,000	\$966,054	\$0	\$0	\$783,392	\$0 \$0	\$1,749,446
63260 OAKLAND	Rochester Community School District	\$300	\$9,000	\$4,358,325	\$0	\$0	\$2,135,878	\$0	\$6,494,203
63040 OAKLAND	Royal Oak Schools	\$300	\$9,589	\$1,427,868	\$0	\$0	\$972,911	\$0	\$2,400,779
63240 OAKLAND	South Lyon Community Schools	\$300	\$9,000	\$2,479,506	\$0	\$0	\$755,549	\$0	\$3,235,055
63060 OAKLAND	Southfield Public School District	\$300	\$11,802	\$1,359,552	\$0	\$0	\$1,306,081	\$0	\$2,665,633
63150 OAKLAND	Troy School District	\$300	\$9,786	\$3,561,306	\$0	\$0	\$1,578,875	\$0	\$5,140,181
63290 OAKLAND	Walled Lake Consolidated Schools	\$300	\$9,146	\$3,437,772	\$0	\$0	\$2,089,122	\$0	\$5,526,894
63913 OAKLAND	Walton Charter Academy	\$300	\$9,000	\$248,328	\$0	\$0	\$27,110	\$0	\$275,438
63929 OAKLAND	Waterford Montessori Academy	\$300	\$9,000	\$120,180	\$0	\$0	\$16,320	\$0	\$136,500
63300 OAKLAND	Waterford School District	\$300	\$9,000	\$2,044,317	\$0	\$0	\$1,426,401	\$0	\$3,470,718
63160 OAKLAND	West Bloomfield School District	\$300	\$9,627	\$1,394,721	\$0	\$0	\$768,026	\$0	\$2,162,747
64040 OCEANA	Hart Public School District	\$300	\$9,000	\$394,632	(\$13,068)	\$317,495	\$72,627	\$0	\$771,686
64070 OCEANA	Pentwater Public School District	\$300	\$9,000	\$64,608	(\$36)	\$52,162	\$20,526	\$0	\$137,259
64080 OCEANA	Shelby Public Schools	\$300	\$9,000	\$336,744	\$2,179	\$272,022	\$79,579	\$0	\$690,524
64090 OCEANA	Walkerville Public Schools	\$300	\$9,000	\$87,156	\$912	\$71,531	\$14,799	\$0	\$174,398
65900 OGEMAW	Alternative Educational Academy of Ogemaw County	\$300	\$9,000	\$36,741	\$0	\$0	\$10,960	\$0	\$47,701
65045 OGEMAW	West Branch-Rose City Area Schools	\$300	\$9,000	\$569,571	\$4,837	\$453,511	\$58,549	\$0	\$1,086,468
66045 ONTONAGON	Ewen-Trout Creek Consolidated School District	\$300	\$9,000	\$52,686	\$270	\$41,782	\$24,040	\$0	\$118,778
66050 ONTONAGON	Ontonagon Area School District	\$300	\$9,000	\$81,201	\$63	\$65,723	\$11,610	\$0	\$158,598 \$507,500
67020 OSCEOLA	Evart Public Schools	\$300	\$9,000	\$259,377	\$3,241	\$215,622	\$49,321	\$0 \$0	\$527,560 \$377,200
67050 OSCEOLA	Marion Public Schools	\$300	\$9,000	\$137,574	\$689	\$111,151	\$27,972	\$0 \$0	\$277,386 \$634,386
67055 OSCEOLA	Pine River Area Schools	\$300	\$9,000	\$306,849	\$2,802	\$248,057	\$73,578	\$0 \$0	\$631,286 \$830,033
67060 OSCEOLA 68030 OSCODA	Reed City Area Public Schools Fairview Area School District	\$300 \$300	\$9,000 \$9,000	\$401,067 \$85,977	\$2,236 \$106	\$321,212 \$68,897	\$96,408	\$0 \$0	\$820,923 \$466,770
68010 OSCODA	Mio-AuSable Schools	\$300 \$300	\$9,000	\$145,278	\$106 \$814	\$117,669	\$11,790 \$30,608	\$0 \$0	\$166,770 \$294,369
69020 OTSEGO	Gaylord Community Schools	\$300	\$9,000	\$814,068	\$7,709	\$528,892	\$238,735	\$0 \$0	\$1,589,404
69030 OTSEGO	Johannesburg-Lewiston Area Schools	\$300	\$9,000	\$211,542	\$2,027	\$169,054	\$30,974	\$0 \$0	\$413,598
69040 OTSEGO	Vanderbilt Area Schools	\$300	\$9,000	\$28,167	\$444	\$22,391	\$5,853	\$0 \$0	\$56,856
70040 OTTAWA	Allendale Public Schools	\$300	\$9,000	\$804,444	\$0	\$0	\$249,992	\$0	\$1,054,436
70904 OTTAWA	Black River Public School	\$300	\$9,000	\$267,627	\$0	\$0	\$82,010	\$0	\$349,637
70120 OTTAWA	Coopersville Area Public School District	\$300	\$9,000	\$719,523	\$0	\$0	\$255,416	\$0	\$974,939
70906 OTTAWA	Eagle Crest Charter Academy	\$300	\$9,000	\$192,945	\$0	\$0	\$21,244	\$0	\$214,189
70010 OTTAWA	Grand Haven Area Public Schools	\$300	\$9,000	\$1,599,585	\$0	\$0	\$977,391	\$0	\$2,576,976
70020 OTTAWA	Holland City School District	\$300	\$9,000	\$863,805	\$0	\$0	\$589,963	\$0	\$1,453,768
70190 OTTAWA	Hudsonville Public School District	\$300	\$9,000	\$2,064,243	\$0	\$0	\$848,779	\$0	\$2,913,022
70909 OTTAWA	ICademy Global	\$300	\$9,000	\$88,893	\$0	\$0	\$22,299	\$0	\$111,192
70908 OTTAWA	Innocademy	\$300	\$9,000	\$80,976	\$0	\$0	\$22,313	\$0	\$103,289
70175 OTTAWA	Jenison Public Schools	\$300	\$9,000	\$1,619,826	\$0	\$0	\$738,054	\$0	\$2,357,880
70300 OTTAWA	Spring Lake Public Schools	\$300	\$9,000	\$689,043	\$0	\$0	\$323,184	\$0	\$1,012,227
70905 OTTAWA	Vanderbilt Charter Academy	\$300	\$9,000	\$133,689	\$0	\$0	\$18,933	\$0	\$152,622
70901 OTTAWA	Walden Green Montessori	\$300	\$9,000	\$67,602	\$0	\$0	\$7,644	\$0	\$75,246
70902 OTTAWA	West MI Academy of Arts and Academics	\$300	\$9,000	\$123,525	\$0	\$0	\$16,862	\$0	\$140,387
70070 OTTAWA	West Ottawa Public School District	\$300	\$9,000	\$1,922,817	\$0	\$0	\$617,739	\$0	\$2,540,556
70350 OTTAWA	Zeeland Public Schools	\$300	\$9,000	\$1,824,876	\$0	\$0	\$671,502	\$0	\$2,496,378
71050 PRESQUE ISLE	Onaway Area Community School District	\$300	\$9,000	\$172,968	\$2,457	\$137,675	\$31,513	\$0	\$344,613
71060 PRESQUE ISLE	Posen Consolidated School District No. 9	\$300	\$9,000	\$60,489	\$186	\$48,760	\$6,848	\$0	\$116,284
71902 PRESQUE ISLE	Presque Isle Academy	\$300	\$9,000	\$8,910	\$0	\$0	\$0	\$0 \$0	\$8,910
71080 PRESQUE ISLE	Rogers City Area Schools	\$300	\$9,000	\$139,971	\$284	\$112,552	\$44,318	\$0 \$0	\$297,125
72901 ROSCOMMON	Charlton Heston Academy	\$300	\$9,000	\$204,915	\$0 \$3.506	\$0 \$280.304	\$6,996 \$73,433	\$0 \$0	\$211,911 \$736,047
72020 ROSCOMMON	Houghton Lake Community Schools	\$300 \$300	\$9,000	\$359,715	\$3,506 \$1,284	\$289,394 \$107.847	\$73,433 \$54,001	\$0 \$0	\$726,047 \$406,280
72010 ROSCOMMON 73170 SAGINAW	Roscommon Area Public Schools Birch Run Area Schools	\$300 \$300	\$9,000	\$242,958 \$532,074	\$1,384 \$0	\$197,847 \$0	\$54,091 \$104,467	\$0 \$0	\$496,280 \$636,541
			\$9,000		\$0 \$0	\$0 \$0	\$104,467 \$04,380	\$0 \$0	\$636,541 \$527,937
73180 SAGINAW	Bridgeport-Spaulding Community School District	\$300	\$9,000	\$433,548	\$0	\$0	\$94,389	\$0	\$527,937

^{*} Est.Total Foundation Payment Change does not account for changes in enrollment.

^{**} Decreases in Sec. 22d are due to changes in enrollment.






H\$CAL			I				Est. Sec. 51f		
AGENCY			5 (5)			5 / 0	Additional	5 1 0 01	
		Est. Per-	Est. FY	Est. Total	F-4 0 - 004	Est. Sec. 22e	Special	Est. Sec. 61c	
District		Pupil	2022-23 Foundation		Est. Sec. 22d	Rural	Education	Equipment	Est. Total
District Code County	District Name	Foundation Increase	Allowance	Change*	Rural Districts Change**	Payment	Reimbursement Change	Upgrades Change	Change
73030 SAGINAW	Carrollton Public Schools	\$300	\$9,000	\$688,710	\$0	\$0	\$126,955	Stratige \$0	\$815,665
73110 SAGINAW	Chesaning Union Schools	\$300	\$9,000	\$422,175	\$2,028	\$342,127	\$53,966	\$0	\$820,296
73909 SAGINAW	Francis Reh PSA	\$300	\$9,000	\$140,676	ψ2,020 \$0	\$0	\$22,995	\$0 \$0	\$163,671
73190 SAGINAW	Frankenmuth School District	\$300	\$9,000	\$400,860	\$0	\$193,096	\$35,294	\$0	\$629,250
73200 SAGINAW	Freeland Community School District	\$300	\$9,000	\$600,375	\$0	\$0	\$106,486	\$0	\$706,861
73210 SAGINAW	Hemlock Public School District	\$300	\$9,000	\$344,115	\$0	\$225,108	\$53,487	\$0	\$622,710
73912 SAGINAW	International Academy of Saginaw	\$300	\$9,000	\$20,217	\$0	\$0	\$838	\$0	\$21,055
73230 SAGINAW	Merrill Community Schools	\$300	\$9,000	\$145,110	(\$489)	\$117,187	\$19,571	\$0	\$281,379
73910 SAGINAW	North Saginaw Charter Academy	\$300	\$9,000	\$176,928	\$0	\$0	\$18,796	\$0	\$195,724
73900 SAGINAW	Saginaw Covenant Academy	\$300	\$9,000	\$23,247	\$0	\$0	\$7,679	\$0	\$30,926
73908 SAGINAW	Saginaw Preparatory Academy	\$300	\$9,000	\$78,978	\$0	\$0	\$9,853	\$0	\$88,831
73040 SAGINAW	Saginaw Township Community Schools	\$300	\$9,000	\$1,307,481	\$0	\$0	\$351,702	\$0	\$1,659,183
73010 SAGINAW	Saginaw, School District of the City of	\$300	\$9,000	\$1,389,078	\$0	\$0	\$367,038	\$0	\$1,756,116
73240 SAGINAW	St. Charles Community Schools	\$300	\$9,000	\$231,096	\$0	\$148,723	\$41,132	\$0	\$420,951
73255 SAGINAW	Swan Valley School District	\$300	\$9,000	\$541,809	\$0	\$0	\$63,695	\$0	\$605,504
73901 SAGINAW	The Woodley Leadership Academy	\$300	\$9,000	\$59,079	\$0	\$0	\$8,609	\$0	\$67,688
76060 SANILAC	Brown City Community Schools	\$300	\$9,000	\$209,028	\$692	\$167,303	\$48,148	\$0	\$425,171
76070 SANILAC	Carsonville-Port Sanilac School District	\$300	\$9,000	\$113,256	\$340	\$90,574	\$13,379	\$0	\$217,548
76080 SANILAC	Croswell-Lexington Community Schools	\$300	\$9,000	\$567,591	\$0	\$369,948	\$89,916	\$0	\$1,027,455
76090 SANILAC	Deckerville Community School District	\$300	\$9,000	\$169,842	\$1,602	\$137,554	\$38,798	\$0	\$347,795
76140 SANILAC	Marlette Community Schools	\$300	\$9,000	\$214,197	\$1,624	\$172,980	\$48,229	\$0	\$437,030
76180 SANILAC	Peck Community School District	\$300	\$9,000	\$106,011	\$453	\$85,302	\$15,917	\$0	\$207,683
76210 SANILAC	Sandusky Community School District	\$300	\$9,000	\$294,507	\$2,708	\$240,484	\$60,903	\$0	\$598,601
77010 SCHOOLCRAFT	Manistique Area Schools	\$300	\$9,000	\$229,653	\$1,852	\$185,868	\$35,761	\$0	\$453,134
78020 SHIAWASSEE	Byron Area Schools	\$300	\$9,000	\$193,581	(\$566)	\$154,745	\$36,265	\$0	\$384,025
78100 SHIAWASSEE	Corunna Public Schools	\$300	\$9,000	\$468,111	\$0	\$228,944	\$141,447	\$0	\$838,502
78030 SHIAWASSEE	Durand Area Schools	\$300	\$9,000	\$354,150	\$0	\$171,661	\$85,779	\$0	\$611,590
78040 SHIAWASSEE	Laingsburg Community Schools	\$300	\$9,000	\$348,579	\$0	\$0	\$50,177	\$0	\$398,756
78060 SHIAWASSEE	Morrice Area Schools	\$300	\$9,000	\$139,047	\$6,613	\$112,136	\$29,838	\$0	\$287,635
78070 SHIAWASSEE	New Lothrop Area Public Schools	\$300	\$9,000	\$265,302	\$0	\$127,915	\$30,722	\$0	\$423,939
78110 SHIAWASSEE	Owosso Public Schools	\$300	\$9,000	\$822,792	\$0	\$0	\$242,198	\$0	\$1,064,990
78080 SHIAWASSEE	Perry Public Schools	\$300	\$9,000	\$281,559	\$0	\$183,085	\$97,449	\$0	\$562,093
74030 ST. CLAIR	Algonac Community School District	\$300	\$9,000	\$408,906	\$0	\$0	\$103,715	\$0	\$512,621
50040 ST. CLAIR	Anchor Bay School District	\$300	\$9,000	\$1,561,359	\$0	\$0	\$331,713	\$0	\$1,893,072
74914 ST. CLAIR	Blue Water Middle College	\$300	\$9,000	\$95,790	\$0	\$0	\$0	\$0	\$95,790
74040 ST. CLAIR	Capac Community Schools	\$300	\$9,000	\$223,047	\$1,634	\$183,260	\$55,617	\$0	\$463,558
74050 ST. CLAIR	East China School District	\$300	\$9,000	\$1,082,823	\$0	\$0	\$323,612	\$0	\$1,406,435
74900 ST. CLAIR	East Shore Leadership Academy	\$300	\$9,000	\$39,876	\$0	\$0	\$5,868	\$0	\$45,744
74903 ST. CLAIR	Landmark Academy	\$300	\$9,000	\$243,324	\$0	\$0	\$16,219	\$0	\$259,543
74100 ST. CLAIR	Marysville Public Schools	\$300	\$9,000	\$778,578	\$0	\$0	\$124,105	\$0	\$902,683
74120 ST. CLAIR	Memphis Community Schools	\$300	\$9,000	\$204,825	\$0	\$134,987	\$45,528	\$0	\$385,340
74010 ST. CLAIR	Port Huron Area School District	\$300	\$9,000	\$2,116,014	\$0	\$0 \$0	\$741,694	\$0	\$2,857,708
74911 ST. CLAIR	St. Clair County Intervention Academy	\$300	\$9,000	\$10,713	\$0 \$0	\$0 *0	\$3,059	\$0 \$0	\$13,772 \$40,204
74912 ST. CLAIR	Virtual Learning Academy of St. Clair County	\$300	\$9,000	\$43,737	\$0 \$0	\$0	\$4,644	\$0 \$0	\$48,381
74130 ST. CLAIR	Yale Public Schools	\$300	\$9,000	\$518,835	\$0 \$0	\$341,286	\$154,852	\$0 \$0	\$1,014,973
75020 ST. JOSEPH	Burr Oak Community School District	\$300	\$9,000	\$104,286	\$0 \$0	\$66,311 \$169,350	\$5,809	\$0 \$0	\$176,406
75030 ST. JOSEPH	Centreville Public Schools	\$300 \$300	\$9,000	\$263,721 \$152,802	\$0 \$1,040	\$168,350 \$124,187	\$26,476	\$0 \$0	\$458,547 \$202,454
75040 ST. JOSEPH	Colon Community School District	\$300 \$300	\$9,000	\$152,892 \$384,807	\$1,040 \$0	\$124,187 \$240,046	\$25,335 \$84,880	\$0 \$0	\$303,454 \$718,733
75050 ST. JOSEPH	Constantine Public School District	\$300 \$300	\$9,000	\$384,807	\$0 \$5,039	\$249,046 \$105,000	\$84,880 \$21,610	\$0 \$0	\$718,733 \$264,527
75060 ST. JOSEPH	Mendon Community School District	\$300 \$300	\$9,000	\$131,880 \$40,338	\$5,928 (\$1,450)	\$105,099 \$30,348	\$21,619 \$3,786	\$0 \$0	\$264,527 \$90,913
75100 ST. JOSEPH 75010 ST. JOSEPH	Nottawa Community School	\$300 \$300	\$9,000	\$49,338 \$872,223	(\$1,459) \$0	\$39,248	\$3,786 \$142,635	\$0 \$0	\$90,913 \$1,014,858
75010 ST. JOSEPH 75080 ST. JOSEPH	Sturgis Public Schools Three Pivers Community Schools	\$300 \$300	\$9,000 \$9,000	\$872,223 \$747,582	\$0 \$0	\$0 \$0	\$142,635 \$175,851	\$0 \$0	\$1,014,858 \$923,433
75070 ST. JOSEPH	Three Rivers Community Schools White Pigeon Community Schools	\$300		\$747,582 \$224,091	\$0 \$0	\$144,039	\$38,923	\$0 \$0	\$923,433 \$407,053
10010 01.000EFF	Willie Figeon Community Schools	φ300	\$9,000	φ∠∠4,∪91	Φυ	φ 1 44 ,U39	φυ 0, ∀23	φυ	φ + υ1,∪33

^{*} Est.Total Foundation Payment Change does not account for changes in enrollment.

^{**} Decreases in Sec. 22d are due to changes in enrollment.





FISCAL			I				Est. Sec. 51f		
AGENCY							Additional		
		Est. Per-	Est. FY	Est. Total		Est. Sec. 22e	Special	Est. Sec. 61c	
D		Pupil	2022-23		Est. Sec. 22d	Rural	Education	Equipment	
District	District Name	Foundation	Foundation	•	Rural Districts	•	Reimbursement	Upgrades	Est. Total
Code County 79010 TUSCOLA	District Name Akron-Fairgrove Schools	Increase \$300	Allowance \$9,000	Change*	Change** \$1,116	Payment \$23,153	Change \$13,882	Change \$0	<u>Change</u> \$202,181
79010 TUSCOLA 79020 TUSCOLA	Caro Community Schools	\$300 \$300	\$9,000	\$104,031 \$439,656	\$1,110	\$83,152 \$285,523	\$76,234	\$0 \$0	\$202,181 \$801,413
79030 TUSCOLA	Cass City Public Schools	\$300	\$9,000	\$284,331	\$3,157	\$232,718	\$15,728	\$0 \$0	\$535,934
79080 TUSCOLA	Kingston Community School District	\$300	\$9,000	\$181,317	\$8,809	\$145,486	\$5,174	\$0	\$340,786
79090 TUSCOLA	Mayville Community School District	\$300	\$9,000	\$170,367	\$719	\$137,744	\$15,608	\$0	\$324,437
79100 TUSCOLA	Millington Community Schools	\$300	\$9,000	\$322,047	\$0	\$211,320	\$33,821	\$0	\$567,188
79110 TUSCOLA	Reese Public Schools	\$300	\$9,000	\$231,711	\$998	\$186,552	\$6,175	\$0	\$425,436
79145 TUSCOLA	Unionville-Sebewaing Area S.D.	\$300	\$9,000	\$202,545	\$1,542	\$161,739	\$7,649	\$0	\$373,475
79150 TUSCOLA	Vassar Public Schools	\$300	\$9,000	\$264,399	\$0	\$170,335	\$43,298	\$0	\$478,032
80020 VAN BUREN	Bangor Public Schools (Van Buren)	\$300	\$9,000	\$315,963	\$0	\$201,835	\$56,099	\$0	\$573,897
80240 VAN BUREN	Bangor Township S/D #8	\$300	\$9,036	\$8,952	\$265	\$7,082	\$0	\$0	\$16,299
80090 VAN BUREN	Bloomingdale Public School District	\$300	\$9,000	\$334,458	\$0	\$213,845	\$77,953	\$0	\$626,256
80040 VAN BUREN	Covert Public Schools	\$300	\$10,165	\$94,338	\$663	\$77,190	\$33,332	\$0	\$205,523
80050 VAN BUREN	Decatur Public Schools	\$300	\$9,000	\$221,892	\$1,185	\$178,380	\$50,926	\$0	\$452,383
80110 VAN BUREN	Gobles Public School District	\$300	\$9,000	\$229,431	\$0	\$146,706	\$35,749	\$0	\$411,886
80120 VAN BUREN	Hartford Public Schools	\$300	\$9,000	\$401,265	\$0	\$0	\$91,555	\$0	\$492,820
80130 VAN BUREN	Lawrence Public Schools	\$300	\$9,000	\$129,867	\$116	\$104,670	\$26,080	\$0	\$260,733
80140 VAN BUREN	Lawton Community School District	\$300	\$9,000	\$297,963	\$0	\$0	\$50,879	\$0	\$348,842
80150 VAN BUREN	Mattawan Consolidated School	\$300	\$9,000	\$1,101,267	\$0	\$0	\$208,184	\$0	\$1,309,451
80900 VAN BUREN	Michigan Online School	\$300	\$9,000	\$265,464	\$0	\$0	\$25,341	\$0	\$290,805
80160 VAN BUREN	Paw Paw Public School District	\$300	\$9,000	\$640,656	\$0 \$0	\$0 *0	\$152,081	\$0 *0	\$792,737
80010 VAN BUREN	South Haven Public Schools	\$300	\$9,000	\$538,377	\$0 \$0	\$0 \$0	\$122,832	\$0 \$0	\$661,209
81904 WASHTENAW 81010 WASHTENAW	Ann Arbor Learning Community Ann Arbor Public Schools	\$300 \$300	\$9,000	\$8,952 \$4,071,559	\$0 \$0	\$0 \$0	\$886 \$3,020,055	\$0 \$0	\$9,838 \$9,000,643
81909 WASHTENAW	Arbor Preparatory High School	\$300 \$300	\$10,001 \$9,000	\$4,971,558 \$85,599	\$0 \$0	\$0 \$0	\$3,929,055 \$19,629	\$0 \$0	\$8,900,613 \$105,228
81902 WASHTENAW	Central Academy	\$300	\$9,000	\$150,387	\$0 \$0	\$0 \$0	\$19,029 \$17,989	\$0 \$0	\$168,376
81040 WASHTENAW	Chelsea School District	\$300	\$9,000	\$687,447	\$0 \$0	\$331,817	\$400,263	\$0 \$0	\$1,419,527
81050 WASHTENAW	Dexter Community School District	\$300	\$9,000	\$1,014,090	\$0 \$0	\$0	\$515,939	\$0	\$1,530,029
81910 WASHTENAW	East Arbor Charter Academy	\$300	\$9,000	\$137,862	\$0	\$0	\$34,079	\$0	\$171,941
81906 WASHTENAW	Fortis Academy	\$300	\$9,000	\$175,815	\$0	\$0	\$33,779	\$0	\$209,594
81900 WASHTENAW	Global Tech Academy	\$300	\$9,000	\$63,279	\$0	\$0	\$9,299	\$0	\$72,578
81901 WASHTENAW	Honey Creek Community School	\$300	\$9,000	\$75,060	\$0	\$0	\$36,234	\$0	\$111,294
81070 WASHTENAW	Lincoln Consolidated School District	\$300	\$9,000	\$1,011,216	\$0	\$0	\$725,940	\$0	\$1,737,156
81913 WASHTENAW	Livingston Classical Academy	\$300	\$9,000	\$82,224	\$0	\$0	\$7,755	\$0	\$89,979
81080 WASHTENAW	Manchester Community Schools	\$300	\$9,000	\$230,928	\$444	\$187,171	\$87,644	\$0	\$506,187
81100 WASHTENAW	Milan Area Schools	\$300	\$9,000	\$573,465	\$0	\$0	\$307,682	\$0	\$881,147
81908 WASHTENAW	Multicultural Academy	\$300	\$9,000	\$39,261	\$0	\$0	\$2,060	\$0	\$41,321
81120 WASHTENAW	Saline Area Schools	\$300	\$9,000	\$1,413,786	\$0	\$0	\$1,032,906	\$535,714	\$2,982,406
81905 WASHTENAW	South Arbor Charter Academy	\$300	\$9,000	\$242,271	\$0	\$0	\$35,200	\$0	\$277,471
81912 WASHTENAW	South Pointe Scholars Charter Academy	\$300	\$9,000	\$188,583	\$0	\$0	\$44,554	\$0	\$233,137
81903 WASHTENAW	Washtenaw Technical Middle College	\$300	\$9,000	\$218,277	\$0	\$0	\$12,111	\$0	\$230,388
81140 WASHTENAW	Whitmore Lake Public School District	\$300	\$9,000	\$182,367	\$0	\$0	\$130,084	\$0	\$312,451
81911 WASHTENAW	WSC Academy	\$300	\$9,000	\$14,751	\$0 \$0	\$0 *0	\$7,181	\$0 *0	\$21,932
81020 WASHTENAW	Ypsilanti Community Schools	\$300	\$9,000	\$1,034,718	\$0 \$0	\$0 *0	\$786,428	\$0 *0	\$1,821,146
82921 WAYNE 82717 WAYNE	Academy for Business and Technology	\$300 \$300	\$9,000	\$161,343 \$237,312	\$0 \$0	\$0 \$0	\$25,699 \$28,080	\$0 \$0	\$187,042 \$266 301
63914 WAYNE	Achieve Charter Academy Advanced Technology Academy	\$300 \$300	\$9,000 \$9,000	\$237,312 \$370,047	\$0 \$0	\$0 \$0	\$28,989 \$24,052	\$0 \$0	\$266,301 \$394,099
82020 WAYNE	Advanced Technology Academy Allen Park Public Schools	\$300 \$300	\$9,000 \$9,000	\$370,047 \$1,075,542	\$0 \$0	\$0 \$0	\$24,052 \$364,645	\$0 \$0	\$394,099 \$1,440,187
82730 WAYNE	American International Academy	\$300	\$9,000	\$1,075,542	\$0 \$0	\$0 \$0	\$304,045 \$17,336	\$0 \$0	\$1,440,187 \$154,352
82981 WAYNE	American Montessori Academy	\$300	\$9,000	\$155,085	\$0 \$0	\$0 \$0	\$28,771	\$0 \$0	\$183,856
82933 WAYNE	Barack Obama Leadership Academy	\$300	\$9,000	\$84,621	\$0 \$0	\$0 \$0	\$9,079	\$0 \$0	\$93,700
82705 WAYNE	Branch Line School	\$300	\$9,000	\$37,320	\$ 0	\$0	\$8,488	\$0	\$45,808
82983 WAYNE	Bridge Academy	\$300	\$9,000	\$440,052	\$0	\$0	\$22,314	\$0	\$462,366
82745 WAYNE	Caniff Liberty Academy	\$300	\$9,000	\$141,318	\$0	\$0	\$12,384	\$0	\$153,702
		* *	. , [. ,-	* -	* -	. ,	* -	

^{*} Est.Total Foundation Payment Change does not account for changes in enrollment.

^{**} Decreases in Sec. 22d are due to changes in enrollment.



Estimated FY 2022-23 District Impact: House Appropriations Committee

FISCAL							Est. Sec. 51f		
AGENCY		Fet Dev	Fat FV	Cat Tatal		Fat Can 22a	Additional	Fat Can 61a	
		Est. Per- Pupil	Est. FY 2022-23	Est. Total	Est. Sec. 22d	Est. Sec. 22e Rural	Special Education	Est. Sec. 61c Equipment	
District		Foundation	Foundation		Rural Districts		Reimbursement	Upgrades	Est. Total
Code County	District Name	Increase	Allowance	Change*	Change**	Payment	Change	Change	Change
82968 WAYNE	Canton Charter Academy	\$300	\$9,000	\$212,793	\$0	\$0	\$16,474	\$0	\$229,267
82711 WAYNE	Canton Preparatory High School	\$300	\$9,000	\$173,382	\$0	\$0	\$13,689	\$0	\$187,071
82752 WAYNE	Capstone Academy Charter School (SDA)	\$300	\$9,000	\$27,177	\$0	\$0	\$5,344	\$0	\$32,521
82918 WAYNE	Cesar Chavez Academy	\$300	\$9,000	\$655,668	\$0	\$0	\$120,771	\$0	\$776,439
82923 WAYNE	Chandler Park Academy	\$300	\$9,000	\$621,594	\$0	\$0	\$16,257	\$0	\$637,851
82996 WAYNE	Clara B. Ford Academy (SDA)	\$300	\$9,000	\$9,564	\$0	\$0	\$10,535	\$0	\$20,099
63090 WAYNE	Clarenceville School District	\$300	\$9,000	\$552,216	\$0	\$0	\$199,103	\$0	\$751,319
82919 WAYNE	Commonwealth Community Development Academy	\$300	\$9,000	\$42,099	\$0	\$0	\$8,907	\$0	\$51,006
82760 WAYNE	Cornerstone Jefferson-Douglass Academy	\$300	\$9,000	\$136,251	\$0	\$0	\$27,665	\$0	\$163,916
82991 WAYNE	Covenant House Academy Detroit	\$300	\$9,000	\$185,445	\$0	\$0	\$41,834	\$0	\$227,279
82969 WAYNE	Creative Montessori Academy	\$300	\$9,000	\$220,683	\$0	\$0	\$27,133	\$0	\$247,816
82230 WAYNE	Crestwood School District	\$300	\$9,000	\$1,180,758	\$0 \$0	\$0 *0	\$366,085	\$0 \$0	\$1,546,843
82947 WAYNE 82994 WAYNE	David Ellis Academy West	\$300	\$9,000	\$61,785	\$0 \$0	\$0 \$0	\$6,417 \$17,057	\$0 \$0	\$68,202
82030 WAYNE	David Ellis Academy West Dearborn City School District	\$300 \$300	\$9,000 \$9,313	\$197,493 \$5,691,213	\$0 \$0	\$0 \$0	\$2,672,528	\$0 \$0	\$214,550 \$8,363,741
82040 WAYNE	Dearborn Heights School District #7	\$300	\$9,000	\$734,304	\$0 \$0	\$0 \$0	\$150,218	\$0 \$0	\$884,522
82929 WAYNE	Detroit Academy of Arts and Sciences	\$300	\$9,000	\$285,771	\$0 \$0	\$0 \$0	\$20,518	\$0 \$0	\$306,289
82700 WAYNE	Detroit Achievement Academy	\$300	\$9,000	\$178,200	\$ 0	\$0	\$19,808	\$0	\$198,008
82925 WAYNE	Detroit Community Schools	\$300	\$9,000	\$149,748	\$0	\$0	\$13,882	\$0	\$163,630
82945 WAYNE	Detroit Edison Public School Academy	\$300	\$9,000	\$363,864	\$0	\$0	\$21,768	\$0	\$385,632
82979 WAYNE	Detroit Enterprise Academy	\$300	\$9,000	\$222,900	\$0	\$0	\$24,767	\$0	\$247,667
82739 WAYNE	Detroit Innovation Academy	\$300	\$9,000	\$101,880	\$0	\$0	\$16,006	\$0	\$117,886
82722 WAYNE	Detroit Leadership Academy	\$300	\$9,000	\$211,407	\$0	\$0	\$74,755	\$0	\$286,162
82974 WAYNE	Detroit Merit Charter Academy	\$300	\$9,000	\$222,762	\$0	\$0	\$22,782	\$0	\$245,544
82985 WAYNE	Detroit Premier Academy	\$300	\$9,000	\$223,062	\$0	\$0	\$27,871	\$0	\$250,933
82704 WAYNE	Detroit Public Safety Academy	\$300	\$9,000	\$34,413	\$0	\$0	\$6,685	\$0	\$41,098
82015 WAYNE	Detroit Public Schools Community District	\$300	\$9,000	\$13,477,479	\$0	\$0	\$8,955,369	\$535,714	\$22,968,562
82953 WAYNE	Detroit Service Learning Academy	\$300	\$9,000	\$433,800	\$0	\$0	\$37,826	\$0	\$471,626
82763 WAYNE	Distinctive College Prep.	\$300	\$9,000	\$228,480	\$0	\$0	\$41,047	\$0	\$269,527
82930 WAYNE	Dove Academy of Detroit	\$300	\$9,000	\$153,297	\$0 \$0	\$0	\$26,086	\$0	\$179,383
82250 WAYNE	Ecorse Public Schools	\$300	\$9,000	\$333,324	\$0 \$0	\$0 *0	\$64,698	\$0 *0	\$398,022
82744 WAYNE 82997 WAYNE	Escuela Avancemos	\$300	\$9,000	\$111,366	\$0 \$0	\$0 \$0	\$8,670	\$0 \$0	\$120,036 \$227,645
82180 WAYNE	Flagship Charter Academy Flat Rock Community Schools	\$300 \$300	\$9,000 \$9,000	\$206,760 \$531,135	\$0 \$0	\$0 \$0	\$20,855 \$100,506	\$0 \$0	\$227,615 \$631,641
82772 WAYNE	Fostering Leadership Academy	\$300	\$9,000	\$5,949	\$0 \$0	\$0 \$0	\$8,940	\$0 \$0	\$14,889
82987 WAYNE	Frontier International Academy	\$300	\$9,000	\$264,087	\$0 \$0	\$0 \$0	\$25,108	\$0 \$0	\$289,195
82050 WAYNE	Garden City Public Schools	\$300	\$9,000	\$863,193	\$0	\$0	\$1,370,303	\$0	\$2,233,496
82937 WAYNE	George Crockett Academy	\$300	\$9,000	\$100,638	\$0	\$0	\$31,111	\$0	\$131,749
82963 WAYNE	George Washington Carver Academy	\$300	\$9,000	\$105,471	\$0	\$0	\$22,893	\$0	\$128,364
82290 WAYNE	Gibraltar School District	\$300	\$9,000	\$1,052,973	\$0	\$0	\$247,854	\$0	\$1,300,827
82725 WAYNE	Global Heights Academy	\$300	\$9,000	\$68,631	\$0	\$0	\$6,325	\$0	\$74,956
82757 WAYNE	Grand River Academy	\$300	\$9,000	\$223,362	\$0	\$0	\$35,318	\$0	\$258,680
82300 WAYNE	Grosse Ile Township Schools	\$300	\$9,305	\$471,318	\$0	\$0	\$129,114	\$0	\$600,432
82055 WAYNE	Grosse Pointe Public Schools	\$300	\$10,695	\$1,844,985	\$0	\$0	\$1,499,042	\$0	\$3,344,027
82977 WAYNE	Hamtramck Academy	\$300	\$9,000	\$165,780	\$0	\$0	\$15,881	\$0	\$181,661
82060 WAYNE	Hamtramck, School District of the City of	\$300	\$9,000	\$862,203	\$0	\$0	\$209,759	\$0	\$1,071,962
82986 WAYNE	Hanley International Academy	\$300	\$9,000	\$208,890	\$0	\$0	\$8,797	\$0	\$217,687
82320 WAYNE	Harper Woods, The School District of the City of	\$300	\$9,000	\$795,582	\$0 \$0	\$0 *0	\$136,847	\$0 *0	\$932,429 \$470,040
82926 WAYNE	Henry Ford Academy	\$300	\$9,000	\$147,033	\$0 \$0	\$0 \$0	\$23,785	\$0 \$0	\$170,818 \$02,020
82749 WAYNE	Highland Park Public School Academy System	\$300 \$300	\$9,000	\$75,468 \$120,086	\$0 \$0	\$0 \$0	\$18,452	\$0 \$0	\$93,920 \$466.780
82942 WAYNE 82957 WAYNE	Hope Academy Hope of Detroit Academy	\$300 \$300	\$9,000	\$130,086 \$303,036	\$0 \$0	\$0 \$0	\$36,694 \$53,070	\$0 \$0	\$166,780 \$356,106
82340 WAYNE	Huron School District	\$300 \$300	\$9,000 \$9,000	\$303,036 \$754,485	\$0 \$0	\$0 \$0	\$53,070 \$291,745	\$0 \$0	\$356,106 \$1,046,230
82762 WAYNE	Inkster Preparatory Academy	\$300	\$9,000	\$69,774	\$0 \$0	\$0 \$0	\$10,603	\$0 \$0	\$80,377
OZIOZ VVAINE	intotor i reparatory / toddomy	ΨΟΟΟ	ψ5,000	ψυσ,114	ΨΟ	ΨΟ	ψ10,000	ΨΟ	Ψου,στι

^{*} Est.Total Foundation Payment Change does not account for changes in enrollment.

^{**} Decreases in Sec. 22d are due to changes in enrollment.





HIDCAL							Est. Sec. 51f		
AGENCY		E.t.D.	F.4 FV	F.4. T.4.1		Fat 0 = 00	Additional	F.4. O 04.	
		Est. Per- Pupil	Est. FY 2022-23	Est. Total	Est. Sec. 22d	Est. Sec. 22e Rural	Special Education	Est. Sec. 61c Equipment	
District		Foundation	Foundation		Rural Districts		Reimbursement	Upgrades	Est. Total
Code County	District Name	Increase	Allowance	Change*	Change**	Payment	Change	Change	Change
82767 WAYNE	Ivywood Classical Academy	\$300	\$9,000	\$164,979	\$0	\$0	\$17,207	\$0	\$182,186
82728 WAYNE	Jalen Rose Leadership Academy	\$300	\$9,000	\$123,573	\$0	\$0	\$21,236	\$0	\$144 <u>,</u> 809
82958 WAYNE	Joy Preparatory Academy	\$300	\$9,000	\$56,412	\$0	\$0	\$8,431	\$0	\$64,843
82976 WAYNE	Keystone Academy	\$300	\$9,000	\$186,747	\$0	\$0	\$24,431	\$0	\$211,178
82723 WAYNE	Legacy Charter Academy	\$300	\$9,000	\$225,363	\$0	\$0	\$26,149	\$0	\$251,512
82090 WAYNE	Lincoln Park, School District of the City of	\$300	\$9,000	\$1,375,305	\$0	\$0	\$1,491,861	\$0	\$2,867,166
82773 WAYNE	Lincoln-King Adams-Young Academy	\$300	\$9,000	\$376,029	\$0	\$0	\$0	\$0	\$376,029
82095 WAYNE	Livonia Public Schools School District	\$300	\$9,000	\$3,790,221	\$0	\$0	\$2,568,533	\$0	\$6,358,754
82747 WAYNE	MacDowell Preparatory Academy	\$300	\$9,000	\$97,287	\$0	\$0	\$17,611	\$0	\$114,898
82742 WAYNE	Madison-Carver Academy	\$300	\$9,000	\$171,915	\$0 \$0	\$0 \$0	\$33,459	\$0 \$0	\$205,374
82910 WAYNE	Martin Luther King, Jr. Education Center Academy	\$300	\$9,000	\$115,803	\$0 \$0	\$0 \$0	\$0 \$25,333	\$0 \$0	\$115,803
82924 WAYNE 82045 WAYNE	Marvin L. Winans Academy of Performing Arts Melvindale-North Allen Park Schools	\$300 \$300	\$9,000 \$9,506	\$84,540 \$859,068	\$0 \$0	\$0 \$0	\$25,332 \$182,738	\$0 \$0	\$109,872 \$1,041,806
82967 WAYNE	Metro Charter Academy	\$300	\$9,000	\$157,281	\$0 \$0	\$0 \$0	\$23,773	\$0 \$0	\$1,041,006 \$181,054
82751 WAYNE	Michigan Educational Choice Center	\$300	\$9,000	\$74,175	\$0 \$0	\$0 \$0	\$6,147	\$0 \$0	\$80,322
82713 WAYNE	New Paradigm College Prep	\$300	\$9,000	\$66,834	\$0 \$0	\$0 \$0	\$11,153	\$0 \$0	\$77,987
82735 WAYNE	New Paradigm Glazer-Loving Academy	\$300	\$9,000	\$91,548	\$0	\$0	\$16,813	\$0	\$108,361
82758 WAYNE	New School High	\$300	\$9,000	\$13,698	\$0	\$0	\$1,628	\$0	\$15,326
82390 WAYNE	Northville Public Schools	\$300	\$9,000	\$1,984,677	\$0	\$0	\$1,374,917	\$0	\$3,359,594
63912 WAYNE	Oakland International Academy	\$300	\$9,000	\$230,352	\$0	\$0	\$10,388	\$0	\$240,740
82956 WAYNE	Old Redford Academy	\$300	\$9,000	\$333,333	\$0	\$0	\$11,652	\$0	\$344,985
82737 WAYNE	Pathways Academy	\$300	\$9,000	\$58,383	\$0	\$0	\$3,692	\$0	\$62,075
82765 WAYNE	Pembroke Academy	\$300	\$9,000	\$100,551	\$0	\$0	\$10,215	\$0	\$110,766
82904 WAYNE	Plymouth Educational Center Charter School	\$300	\$9,000	\$126,750	\$0	\$0	\$16,914	\$0	\$143,664
82743 WAYNE	Plymouth Scholars Charter Academy	\$300	\$9,000	\$238,344	\$0	\$0	\$21,149	\$0	\$259,493
82100 WAYNE	Plymouth-Canton Community Schools	\$300	\$9,000	\$4,692,120	\$0	\$0	\$1,956,830	\$0	\$6,648,950
82718 WAYNE	Quest Charter Academy	\$300	\$9,000	\$226,872	\$0	\$0	\$21,182	\$0	\$248,054
82110 WAYNE	Redford Union Schools, District No. 1	\$300	\$9,000	\$618,957	\$0	\$0	\$1,029,591	\$0	\$1,648,548
82727 WAYNE	Regent Park Scholars Charter Academy	\$300	\$9,000	\$203,952	\$0	\$0	\$27,100	\$0	\$231,052
82916 WAYNE	River Heights Academy	\$300	\$9,000	\$37,071	\$0	\$0	\$3,455	\$0	\$40,526
82120 WAYNE	River Rouge, School District of the City of	\$300	\$9,336	\$717,990	\$0	\$0	\$192,522	\$0	\$910,512
82975 WAYNE	Riverside Academy	\$300	\$9,000	\$227,484	\$0	\$0	\$24,734	\$0	\$252,218
82400 WAYNE	Riverview Community School District	\$300	\$9,000	\$831,342	\$0 \$0	\$0 \$0	\$145,476	\$0 \$0	\$976,818
82130 WAYNE	Romulus Community Schools	\$300	\$9,373	\$689,670	\$0 \$0	\$0 \$0	\$234,591	\$0 \$0	\$924,261
82748 WAYNE 82770 WAYNE	Rutherford Winans Academy Sigma Academy for Leadership and Early Middle College	\$300 \$300	\$9,000	\$54,450 \$15,021	\$0 \$0	\$0 \$0	\$8,394 \$1,947	\$0 \$0	\$62,844 \$16,968
82729 WAYNE	South Canton Scholars Charter Academy	\$300	\$9,000 \$9,000	\$248,055	\$0 \$0	\$0 \$0	\$26,416	\$0 \$0	\$10,966 \$274,471
82140 WAYNE	South Redford School District	\$300	\$9,000	\$1,079,775	\$0 \$0	\$0 \$0	\$298,635	\$0 \$0	\$1,378,410
82405 WAYNE	Southgate Community School District	\$300	\$9,000	\$891,609	\$0 \$0	\$0 \$0	\$925,158	\$0 \$0	\$1,816,767
82941 WAYNE	Star International Academy	\$300	\$9,000	\$527,436	\$0	\$0	\$16,853	\$0	\$544,289
82938 WAYNE	Summit Academy North	\$300	\$9,000	\$483,636	\$0	\$0	\$69,849	\$0	\$553,485
82995 WAYNE	Taylor Exemplar Academy	\$300	\$9,000	\$191,316	\$0	\$0	\$24,585	\$0	\$215,901
82756 WAYNE	Taylor Preparatory High School	\$300	\$9,000	\$120,768	\$0	\$0	\$15,725	\$0	\$136,493
82150 WAYNE	Taylor School District	\$300	\$9,000	\$1,566,612	\$0	\$0	\$1,028,846	\$0	\$2,595,458
82928 WAYNE	The Dearborn Academy	\$300	\$9,000	\$144,582	\$0	\$0	\$19,804	\$0	\$164,386
82706 WAYNE	The James and Grace Lee Boggs School	\$300	\$9,000	\$47,436	\$0	\$0	\$18,919	\$0	\$66,355
82754 WAYNE	Tipton Academy	\$300	\$9,000	\$142,299	\$0	\$0	\$17,501	\$0	\$159,800
82155 WAYNE	Trenton Public Schools	\$300	\$9,257	\$723,021	\$0	\$0	\$568,412	\$0	\$1,291,433
82973 WAYNE	Trillium Academy	\$300	\$9,000	\$200,745	\$0	\$0	\$20,880	\$0	\$221,625
82950 WAYNE	Universal Academy	\$300	\$9,000	\$203,406	\$0	\$0	\$11,418	\$0	\$214,824
82982 WAYNE	Universal Learning Academy	\$300	\$9,000	\$215,301	\$0	\$0	\$9,328	\$0	\$224,629
82702 WAYNE	University Preparatory Academy (PSAD)	\$300	\$9,000	\$538,602	\$0	\$0	\$73,740	\$0	\$612,342
82703 WAYNE	University Preparatory Art & Design	\$300	\$9,000	\$383,970	\$0	\$0	\$33,186	\$0	\$417,156
82701 WAYNE	University Preparatory Science and Math (PSAD)	\$300	\$9,000	\$435,267	\$0	\$0	\$43,028	\$0	\$478,295

^{*} Est.Total Foundation Payment Change does not account for changes in enrollment.

^{**} Decreases in Sec. 22d are due to changes in enrollment.



Estimated FY 2022-23 District Impact: House Appropriations Committee

			Ī				Est. Sec. 51f		
AGENCY							Additional		
		Est. Per-	Est. FY	Est. Total		Est. Sec. 22e	Special	Est. Sec. 61c	
		Pupil	2022-23		Est. Sec. 22d	Rural	Education	Equipment	
District		Foundation	Foundation	Payment I	Rural Districts	Transportation	Reimbursement	Upgrades	Est. Total
Code County	District Name	Increase	Allowance	Change*	Change**	Payment	Change	Change	Change
82724 WAYNE	University Yes Academy	\$300	\$9,000	\$155,283	\$0	\$0	\$20,439	\$0	\$175,722
82430 WAYNE	Van Buren Public Schools	\$300	\$9,000	\$1,204,365	\$0	\$0	\$539,354	\$0	\$1,743,719
82716 WAYNE	Vista Meadows Academy	\$300	\$9,000	\$27,018	\$0	\$0	\$8,880	\$0	\$35,898
82940 WAYNE	Voyageur Academy	\$300	\$9,000	\$387,837	\$0	\$0	\$37,991	\$0	\$425,828
82970 WAYNE	Warrendale Charter Academy	\$300	\$9,000	\$215,127	\$0	\$0	\$25,733	\$0	\$240,860
82719 WAYNE	Washington-Parks Academy	\$300	\$9,000	\$134,877	\$0	\$0	\$80,485	\$0	\$215,362
82746 WAYNE	W-A-Y Academy	\$300	\$9,000	\$52,995	\$0	\$0	\$12,113	\$0	\$65,108
82710 WAYNE	WAY Michigan	\$300	\$9,000	\$51,972	\$0	\$0	\$5,056	\$0	\$57,028
82160 WAYNE	Wayne-Westland Community School District	\$300	\$9,000	\$2,677,116	\$0	\$0	\$2,218,706	\$0	\$4,895,822
82959 WAYNE	West Village Academy	\$300	\$9,000	\$81,603	\$0	\$0	\$14,647	\$0	\$96,250
82766 WAYNE	Westfield Charter Academy	\$300	\$9,000	\$419,940	\$0	\$0	\$28,275	\$0	\$448,215
82943 WAYNE	Weston Preparatory Academy	\$300	\$9,000	\$81,087	\$0	\$0	\$10,960	\$0	\$92,047
82240 WAYNE	Westwood Community School District	\$300	\$9,000	\$391,110	\$0	\$0	\$202,150	\$0	\$593,260
82365 WAYNE	Woodhaven-Brownstown School District	\$300	\$9,000	\$1,581,999	\$0	\$0	\$843,253	\$0	\$2,425,252
82170 WAYNE	Wyandotte, School District of the City of	\$300	\$9,000	\$1,171,125	\$0	\$0	\$2,048,308	\$0	\$3,219,433
28035 WEXFORD	Buckley Community Schools	\$300	\$9,000	\$139,707	\$1,369	\$112,125	\$17,311	\$0	\$270,512
83010 WEXFORD	Cadillac Area Public Schools	\$300	\$9,000	\$916,524	\$11,211	\$598,643	\$212,403	\$0	\$1,738,782
83900 WEXFORD	Highpoint Virtual Academy of Michigan	\$300	\$9,000	\$876,447	\$0	\$0	\$93,887	\$0	\$970,334
83060 WEXFORD	Manton Consolidated Schools	\$300	\$9,000	\$265,239	\$1,025	\$216,274	\$62,961	\$0	\$545,499
83070 WEXFORD	Mesick Consolidated Schools	\$300	\$9,000	\$175,227	\$1,305	\$140,483	\$43,269	\$0	\$360,284

16

4/28/2022

^{*} Est.Total Foundation Payment Change does not account for changes in enrollment.

^{**} Decreases in Sec. 22d are due to changes in enrollment.

Estimated FY 2022-23 ISD Impact: House Appropriations Committee

	Est. Sec 51f			
	Additional	Est. Sec. 61c	Est. Sec.	
	Special	CTE	147a	
	Education	Equipment	MPSERS	
ISD	Reimbursement	Upgrades	Cost Offsets	Est. Total
Code ISD Name	Change	Change	Change	Change
3000 Allegan Area Educational Service Agency	\$488,219	\$0 \$0	\$137,432	\$625,651
4000 Alpena-Montmorency-Alcona ESD 8000 Barry ISD	\$281,124 \$237,475	\$0 \$0	\$47,310 \$38,344	\$328,434 \$275,819
9000 Bary ISD 9000 Bay-Arenac ISD	\$1,196,759	\$0 \$0	\$237,007	\$1,433,767
11000 Berrien RESA	\$1,452,934	\$535,714	\$223,277	\$2,211,925
12000 Branch ISD	\$775,891	\$0	\$162,432	\$938,323
72000 C.O.O.R. ISD	\$279,144	\$535,714	\$46,122	\$860,980
13000 Calhoun Intermediate School District	\$1,588,735	\$0	\$342,543	\$1,931,279
15000 Charlevoix-Emmet ISD	\$825,818	\$0	\$140,809	\$966,627
16000 Cheb-Otsego-Presque Isle ESD	\$433,303	\$0	\$78,623	\$511,927
18000 Clare-Gladwin Regional Education Service District	\$540,016	\$0	\$99,168	\$639,184
19000 Clinton County RESA	\$520,954	\$0	\$114,054	\$635,008
31000 Copper Country ISD	\$363,327	\$0	\$78,985	\$442,313
21000 Delta-Schoolcraft ISD	\$343,975	\$0	\$71,285	\$415,261
22000 Dickinson-Iron ISD	\$265,537	\$0 \$0	\$72,057	\$337,594
17000 Eastern Upper Peninsula ISD 23000 Eaton RESA	\$514,564 \$026,240	\$0 \$0	\$91,824	\$606,388 \$4,078,646
25000 Genesee ISD	\$936,319 \$2,921,592	\$0 \$0	\$142,297 \$506,214	\$1,078,616 \$3,427,806
27000 Genesee ISD 27000 Gogebic-Ontonagon ISD	\$226,261	\$0 \$0	\$42,452	\$268,713
29000 Gratiot-Isabella RESD	\$962,147	\$0 \$0	\$156,480	\$1,118,626
14000 Heritage Southwest Intermediate School District	\$344,519	\$535,714	\$75,360	\$955,594
30000 Hillsdale ISD	\$437,584	\$0	\$78,060	\$515,644
32000 Huron ISD	\$523,974	\$0	\$100,701	\$624,675
33000 Ingham ISD	\$1,026,475	\$0	\$332,048	\$1,358,524
34000 Ionia ISD	\$1,056,846	\$0	\$158,407	\$1,215,253
35000 losco RESA	\$132,380	\$0	\$49,897	\$182,277
38000 Jackson ISD	\$2,487,404	\$0	\$458,204	\$2,945,608
39000 Kalamazoo RESA	\$1,655,303	\$0	\$429,110	\$2,084,413
41000 Kent ISD	\$4,084,034	\$0	\$1,069,184	\$5,153,218
44000 Lapeer ISD	\$268,453	\$0 \$0	\$92,743	\$361,196
46000 Lenawee ISD 47000 Livingston ESA	\$1,011,680 \$1,711,678	\$0 \$535,714	\$231,529 \$362,742	\$1,243,209 \$2,610,133
50000 Macomb ISD	\$6,164,830	\$535,714 \$535,714	\$302,742 \$793,655	\$2,610,133 \$7,494,199
51000 Maistee ISD	\$231,426	ψ333,714 \$0	\$40,393	\$271,819
52000 Marquette-Alger RESA	\$114,608	\$535,714	\$77,839	\$728,161
54000 Mecosta-Osceola ISD	\$724,783	\$0	\$147,738	\$872,521
55000 Menominee ISD	\$168,200	\$0	\$36,511	\$204,710
56000 Midland County Educational Service Agency	\$588,228	\$535,714	\$100,828	\$1,224,770
58000 Monroe ISD	\$1,931,428	\$535,714	\$335,764	\$2,802,906
59000 Montcalm Area ISD	\$848,233	\$0	\$143,079	\$991,312
61000 Muskegon Area ISD	\$1,031,296	\$0	\$249,608	\$1,280,904
62000 Newaygo County RESA	\$390,619	\$0	\$120,392	\$511,011
28000 Northwest Education Services	\$2,904,445	\$0 \$0	\$410,656	\$3,315,101
63000 Oakland Schools	\$918,483	\$0 \$0	\$603,882	\$1,522,365 \$2,242,704
70000 Ottawa Area ISD 73000 Saginaw ISD	\$1,811,561 \$1,968,896	\$0 \$0	\$401,140 \$372,975	\$2,212,701 \$2,341,871
76000 Saginaw ISD 76000 Sanilac ISD	\$204,768	\$0 \$0	\$54,987	\$259,755
78000 Salillac ISB 78000 Shiawassee Regional ESD	\$872,834	\$535,714	\$138,884	\$1,547,432
74000 St. Clair County RESA	\$835,604	\$0	\$201,375	\$1,036,979
75000 St. Joseph County ISD	\$598,152	\$0	\$127,302	\$725,454
79000 Tuscola ISD	\$833,078	\$0	\$166,385	\$999,462
80000 Van Buren ISD	\$1,489,836	\$0	\$320,593	\$1,810,428
81000 Washtenaw ISD	\$2,241,099	\$0	\$391,657	\$2,632,756

17 4/28/2022

Estimated FY 2022-23 ISD Impact: House Appropriations Committee

	Est. Sec 51f		Ī	
	Additional	Est. Sec. 61c	Est. Sec.	
	Special	CTE	147a	
	Education	Equipment	MPSERS	
ISD	Reimbursement	Upgrades	Cost Offsets	Est. Total
Code ISD Name	Change	Change	Change	Change
82000 Wayne RESA	\$236,642	\$535,714	\$262,656	\$1,035,012
53000 West Shore Educational Service District	\$674,111	\$0	\$139,443	\$813,553
83000 Wexford-Missaukee ISD	\$555,892	\$0	\$135,557	\$691,449

18 4/28/2022