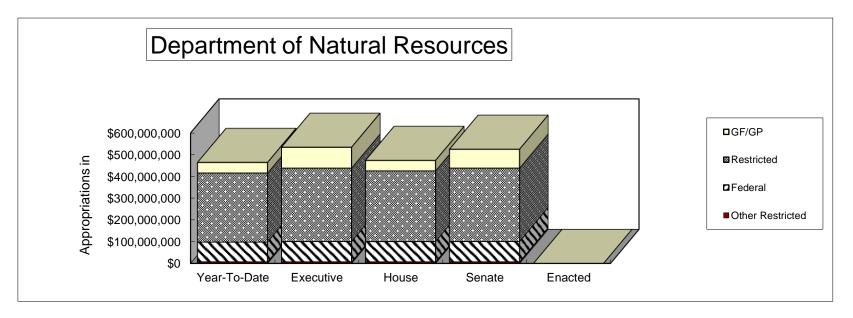


## Analyst: Austin Scott Phone: 517-373-8080

Last Revised: 05/18/2022

01:38 PM

	Current		Department of Natura	al Resources	
	Year		Next year appro	opriations	
	Appropriations	EXECUTIVE	HOUSE	SENATE	ENACTED
FTE - Unclassified	6.0	6.0	6.0	6.0	0.0
FTE - Classified	2,354.9	2,412.8	2,354.9	2,354.9	0.0
Gross	\$464,341,400	\$534,152,200	\$473,558,000	\$524,890,800	\$0
IDG/IDT	203,100	203,100	203,100	203,100	0
Adj. Gross	\$464,138,300	\$533,949,100	\$473,354,900	\$524,687,700	\$0
Federal	91,291,300	93,630,000	93,499,900	93,630,000	0
Local	0	0	0	0	0
Private	7,039,200	7,039,200	7,039,200	7,039,200	0
Restricted	317,195,300	337,504,200	324,735,900	337,504,200	0
GF/GP	\$48,612,500	\$95,775,700	\$48,079,900	\$86,514,300	\$0



Note: Other Restricted includes IDGs, Local, and Private funding

	D	EPARTM	IENT OF	NATURAL	RESOUR	CES	
FISCAL	Analyst: Austin Scott	t		Chang	es from Year-To-I	Date	
AGENCY		Funding Source	YEAR-TO- DATE	EXECUTIVE	HOUSE	SENATE	ENACTED
DEPARTMENTAL ADMINISTRATION AND	SUPPORT	ETE -			0.0		0.0
1. Unclassified Salaries		FTEs Gross	6.0 <b>\$853,700</b>	0.0 <b>\$46,800</b>	0.0	0.0	0.0
		Restricted	<b>\$653,700</b> 853,700	46,800	<b>\$46,800</b> 46,800	<b>\$46,800</b> 46,800	<b>\$0</b> 0
				• • • • • • •			•-
A. Economics		Gross		<b>\$46,800</b>	<b>\$46,800</b>	<b>\$46,800</b>	\$0
		Restricted		46,800	46,800	46,800	0
В.		FTEs		0.0	0.0	0.0	0.0
		Gross		\$0	\$0	\$0	\$0
		Restricted		0	0	0	0
LINE ITEM SUBTOTAL		FTEs		6.0	6.0	6.0	6.0
		Gross		\$900,500	\$900,500	\$900,500	\$853,700
		Restricted		900,500	900,500	900,500	853,700
2. Accounting Service Center		Gross	\$1,555,100	(\$50,000)	(\$50,000)	(\$50,000)	\$0
		Restricted	1,362,500	0	0	0	0
		GF/GP	\$192,600	(\$50,000)	(\$50,000)	(\$50,000)	\$0
A. Technical: Executive transfers fund	ing from Accounting Service	Gross		(\$50,000)	(\$50,000)	(\$50,000)	\$0
Center to Finance & Operations		Restricted		0	0	0	0
		GF/GP		(\$50,000)	(\$50,000)	(\$50,000)	\$0
LINE ITEM SUBTOTAL		Gross		\$1,505,100	\$1,505,100	\$1,505,100	\$1,555,100
		Restricted		1,362,500	1,362,500	1,362,500	1,362,500
		GF/GP		\$142,600	\$142,600	\$142,600	\$192,600
3. Executive Direction		FTEs	11.6	0.0	0.0	0.0	0.0
		Gross	\$2,278,800	\$29,100	\$29,100	\$29,100	\$0
		Restricted	2,006,400	25,600	25,600	25,600	0
		GF/GP	\$272,400	\$3,500	\$3,500	\$3,500	\$0
A. Economics		Gross		\$29,100	\$29,100	\$29,100	\$0
		Restricted		25,600	25,600	25,600	0
		GF/GP		\$3,500	\$3,500	\$3,500	\$0
В.		Gross		\$0	\$0	\$0	\$0
		Restricted		0	0	0	0

	D	EPART		NATURAL	RESOUR	CES	
FISCAL	Analyst: Austin Scott			Chang	jes from Year-To-	Date	
AGENCY		ranang	YEAR-TO- DATE	EXECUTIVE	HOUSE	SENATE	ENACTED
LINE ITEM SUBTOTAL		FTEs		11.6	11.6	11.6	11.6
		Gross		\$2,307,900	\$2,307,900	\$2,307,900	\$2,278,800
		Restricted		2,032,000	2,032,000	2,032,000	2,006,400
		GF/GP		\$275,900	\$275,900	\$275,900	\$272,400
4. Finance and Operations		FTEs	105.5	0.0	0.0	0.0	0.0
		Gross	\$17,214,300	\$354,500	\$353,600	\$354,500	\$0
		IDG	203,100	0	0	0	0
		Federal	356,900	8,500	8,500	8,500	0
		Restricted	15,631,500	269,300	268,400	269,300	0
		GF/GP	\$1,022,800	\$76,700	\$76,700	\$76,700	\$0
A. Economics		FTEs		0.0	0.0	0.0	0.0
		Gross		\$303,600	\$303,600	\$303,600	\$0
		IDG		0	0	0	0
		Federal		8,500	8,500	8,500	0
		Restricted		268,400	268,400	268,400	0
		GF/GP		\$26,700	\$26,700	\$26,700	\$0
B. Technical: Executive transfers fund	ing from Accounting Service	FTEs		0.0	0.0	0.0	0.0
Center to Finance & Operations		Gross		\$50,000	\$50,000	\$50,000	\$0
		IDG		0	0	0	0
		Federal		0	0	0	0
		Restricted		0	0	0	0
		GF/GP		\$50,000	\$50,000	\$50,000	\$0
C. Increase: Executive adds funding for	or pay increases to short-term	FTEs		0.0	0.0	0.0	0.0
employees.		Gross		\$900	\$0	\$900	\$0
		IDG		0	0	0	0
		Federal		0	0	0	0
		Restricted		900	0	900	0
		GF/GP		\$0	\$0	\$0	\$0
LINE ITEM SUBTOTAL		FTEs		105.5	105.5	105.5	105.5
		Gross		\$17,568,800	\$17,567,900	\$17,568,800	\$17,214,300
		IDG		\$203,100	\$203,100	\$203,100	\$203,100
		Federal		365,400	365,400	365,400	356,900
1		Restricted		15,900,800	15,899,900	15,900,800	15,631,500

	C	DEPARTN		NATURAL	RESOUR	CES	
FISCAL	Analyst: Austin Scot	t		Chang	es from Year-To-I	Date	
		Funding Source	YEAR-TO- DATE	EXECUTIVE	HOUSE	SENATE	ENACTED
		GF/GP		\$1,099,500	\$1,099,500	\$1,099,500	\$1,022,800
5. Gifts and Pass-Through Transaction	S	Gross	\$5,003,600	\$0	\$0	\$0	\$0
		Private	5,003,600	0	0	0	0
Α.		<b>Gross</b> Private		<b>\$0</b>	<b>\$0</b>	<b>\$0</b>	<b>\$0</b> 0
				Ŭ			
LINE ITEM SUBTOTAL		<b>Gross</b> Private		<b>\$5,003,600</b> 5,003,600	<b>\$5,003,600</b> 5,003,600	<b>\$5,003,600</b> 5,003,600	<b>\$5,003,600</b> 5,003,600
6. Legal Services		FTEs Gross Restricted	4.0 <b>\$675,300</b> 581,800	0.0 <b>\$18,200</b> 15,400	0.0 <b>\$18,200</b> 15,400	0.0 <b>\$18,200</b> 15,400	0.0 <b>\$0</b> 0
		GF/GP	\$93,500	\$2,800	\$2,800	\$2,800	\$0
A. Economics		<b>Gross</b> Restricted GF/GP		<b>\$18,200</b> 15,400 \$2,800	<b>\$18,200</b> 15,400 \$2,800	<b>\$18,200</b> 15,400 \$2,800	<b>\$0</b> 0 \$0
LINE ITEM SUBTOTAL		FTEs <b>Gross</b> Restricted GF/GP		4.0 <b>\$693,500</b> 597,200 \$96,300	4.0 <b>\$693,500</b> 597,200 \$96,300	4.0 <b>\$693,500</b> 597,200 \$96,300	4.0 <b>\$675,300</b> 581,800 \$93,500
7. Minerals Management		FTEs <b>Gross</b> Restricted	20.0 <b>\$2,977,700</b> 2,977,700	0.0 <b>\$54,500</b> 54,500	0.0 <b>\$54,000</b> 54,000	0.0 <b>\$54,500</b> 54,500	0.0 <b>\$0</b> 0
A. Economics		FTEs <b>Gross</b> Restricted		0.0 <b>\$54,000</b> 54,000	0.0 <b>\$54,000</b> 54,000	0.0 <b>\$54,000</b> 54,000	0.0 <b>\$0</b> 0
<ul> <li>B. Increase: Executive adds funding f employees.</li> </ul>	for pay increases to short-term	<b>Gross</b> Restricted		<b>\$500</b> 500	<b>\$0</b> 0	<b>\$500</b> 500	<b>\$0</b> 0
LINE ITEM SUBTOTAL		FTEs		20.0	20.0	20.0	20.0

House	DEPARTMENT OF NATURAL RESOURCES								
	Analyst: Austin Scott			Changes from Year-To-Date					
AGENCY		Funding Source	YEAR-TO- DATE	EXECUTIVE	HOUSE	SENATE	ENACTED		
		<b>Gross</b> Restricted		<b>\$3,032,200</b> 3,032,200	<b>\$3,031,700</b> 3,031,700	<b>\$3,032,200</b> 3,032,200	<b>\$2,977,700</b> 2,977,700		

	D	EPARTM	IENT OF I	NATURAL	RESOURC	CES	
FISCAL	Analyst: Austin Scott			Changes from Year-To-Date			
		Funding Source	YEAR-TO- DATE	EXECUTIVE	HOUSE	SENATE	ENACTED
8. Natural Resources Commission		Gross	\$77,100	\$0	\$0	\$0	\$0
		Restricted	49,300	0	0	0	\$0
		GF/GP	\$27,800	\$0	\$0	\$0	\$0
Α.		Gross		\$0	\$0	\$0	\$0
		Restricted		0	0	0	0
LINE ITEM SUBTOTAL		Gross		\$77,100	\$77,100	\$77,100	\$77,100
		Restricted		49,300	49,300	49,300	\$49,300
		GF/GP		\$27,800	\$27,800	\$27,800	\$27,800
9. Property Management		Gross	\$4,225,300	\$109,000	\$109,000	\$109,000	\$0
		Restricted	2,281,800	54,200	54,200	54,200	0
		GF/GP	\$1,943,500	\$54,800	\$54,800	\$54,800	\$0
A. Economics		Gross		\$109,000	\$109,000	\$109,000	\$0
		Restricted		54,200	54,200	54,200	0
		GF/GP		\$54,800	\$54,800	\$54,800	\$0
В.		Gross		\$0	\$0	\$0	\$0
		Restricted		0	0	0	0
		GF/GP		\$0	\$0	\$0	\$0
LINE ITEM SUBTOTAL		Gross		\$4,334,300	\$4,334,300	\$4,334,300	\$4,225,300
		Restricted		2,336,000	2,336,000	2,336,000	2,281,800
		GF/GP		\$1,998,300	\$1,998,300	\$1,998,300	\$1,943,500

	C	DEPART		NATURAL	RESOUR	CES	
FISCAL	Analyst: Austin Scot	t		Chan	ges from Year-To-	Date	
Agency		Funding Source	YEAR-TO- DATE	EXECUTIVE	HOUSE	SENATE	ENACTED
DEPARTMENT ADMINISTRATION AND SU	PPORT SUBTOTAL	FTEs Gross IDG Federal Private Restricted GF/GP		147.1 <b>\$35,423,000</b> 203,100 365,400 5,003,600 26,210,500 \$3,640,400	147.1 <b>\$35,421,600</b> 203,100 365,400 5,003,600 26,209,100 \$3,640,400	147.1 <b>\$35,423,000</b> 203,100 365,400 5,003,600 26,210,500 \$3,640,400	147.1 <b>\$34,860,900</b> 203,100 356,900 5,003,600 25,744,700 \$3,552,600
DEPARMENT INITIATIVES 1. Great Lakes Restoration Initiative		FTEs <b>Gross</b> Federal	0.0 <b>\$2,905,300</b> 2,905,300	0.0 <b>\$0</b> 0	0.0 <b>\$0</b> 0	0.0 <b>\$0</b> 0	0.0 <b>\$0</b> 0
А.		FTEs <b>Gross</b> Federal		0.0 <b>\$0</b> 0	0.0 <b>\$0</b> 0	0.0 <b>\$0</b> 0	0.0 <b>\$0</b> 0
LINE ITEM SUBTOTAL		Gross Federal FTEs		<b>\$2,905,300</b> 2,905,300 0.0	<b>\$2,905,300</b> 2,905,300 0.0	<b>\$2,905,300</b> 2,905,300 0.0	<b>\$2,905,300</b> 2,905,300 0.0
2. Invasive Species Prevention and Control	rol	FTE <b>Gross</b> GF/GP	13.0 <b>\$5,085,100</b> \$5,085,100	0.0 <b>\$16,500</b> \$16,500	0.0 <b>\$16,500</b> \$16,500	0.0 <b>\$16,500</b> \$16,500	0.0 <b>\$0</b> \$0
A. Economics		<b>Gross</b> GF/GP		<b>\$16,500</b> \$16,500	<b>\$16,500</b> \$16,500	<b>\$16,500</b> \$16,500	<b>\$0</b> \$0
LINE ITEM SUBTOTAL		FTE Gross GF/GP		13.0 <b>\$5,101,600</b> 5,101,600	13.0 <b>\$5,101,600</b> 5,101,600	13.0 <b>\$5,101,600</b> 5,101,600	13.0 <b>\$5,085,100</b> 5,085,100
DEPARMENT INITIATIVES SUBTOTAL		FTE <b>Gross</b> Federal GF/GP		13.0 <b>8,006,900</b> 2,905,300 5,101,600	13.0 <b>8,006,900</b> 2,905,300 5,101,600	13.0 <b>8,006,900</b> 2,905,300 5,101,600	13.0 <b>7,990,400</b> 2,905,300 5,085,100
COMMUNICATIONS AND CUSTOMER SER 1. Marketing and Outreach	VICE	FTEs	80.8	0.0	0.0	0.0	0.0

	D	EPART		NATURAL	RESOUR	CES	
FISCAL	Analyst: Austin Scott			Chang	es from Year-To-I	Date	
		Funding Source	YEAR-TO- DATE	EXECUTIVE	HOUSE	SENATE	ENACTED
		<b>Gross</b> Federal Restricted GF/GP	<b>\$14,705,400</b> 1,721,600 12,682,400 \$301,400	<b>\$821,000</b> 83,800 730,800 \$6,400	<b>\$540,300</b> 18,400 515,500 \$6,400	<b>\$821,000</b> 83,800 730,800 \$6,400	<b>\$0</b> 0 0 \$0
A. Economics		FTEs <b>Gross</b> Federal Restricted GF/GP		0.0 <b>\$242,500</b> 18,400 217,700 \$6,400	0.0 <b>\$242,500</b> 18,400 217,700 \$6,400	0.0 <b>\$242,500</b> 18,400 217,700 \$6,400	0.0 <b>\$0</b> 0 0 \$0
B. Decrease: Executive reduces funding to a revenue.	ign approprition with available	FTEs <b>Gross</b> Federal Restricted GF/GP		0.0 <b>(\$52,200)</b> 0 (52,200) \$0	0.0 <b>(\$52,200)</b> 0 (52,200) \$0	0.0 ( <b>\$52,200)</b> 0 (52,200) \$0	0.0 <b>\$0</b> 0 0 \$0
<b>C.</b> Technical: <b>Executive</b> decreases Game and increases Snowmobile Trail Improv MiConnect Outdoors maintenance, net	ement funding for	FTEs <b>Gross</b> Federal Restricted GF/GP		0.0 <b>\$0</b> 0 0 \$0	0.0 <b>\$0</b> 0 0 \$0	0.0 <b>\$0</b> 0 0 \$0	0.0 <b>\$0</b> 0 0 \$0
D. Increase: Executive increases Game & MiConnect Outdoors credit card proces	6	FTEs <b>Gross</b> Federal Restricted GF/GP		0.0 <b>\$300,000</b> 0 300,000 \$0	0.0 <b>\$300,000</b> 0 300,000 \$0	0.0 <b>\$300,000</b> 0 300,000 \$0	0.0 <b>\$0</b> 0 0 \$0
E. Increase: Executive increases Game & MiConnect Outdoors maintenance & su	•	FTEs <b>Gross</b> Federal Restricted GF/GP		0.0 <b>\$50,000</b> 0 50,000 \$0	0.0 <b>\$50,000</b> 0 50,000 \$0	0.0 <b>\$50,000</b> 0 50,000 \$0	0.0 <b>\$0</b> 0 0 \$0
F. Increase: Executive increases restricter improvements & law enforcement across	<b>o</b> 11	FTEs <b>Gross</b> Federal Restricted		0.0 <b>\$68,600</b> 0 68,600	0.0 <b>\$0</b> 0 0	0.0 <b>\$68,600</b> 0 68,600	0.0 <b>\$0</b> 0 0

House	D	DEPARTMENT OF NATURAL RESOURCES								
	Analyst: Austin Scott	t		Chan	ges from Year-To-	Date				
AGENCY		Funding Source	YEAR-TO- DATE	EXECUTIVE	HOUSE	SENATE	ENACTED			
		GF/GP		\$0	\$0	\$0	\$0			
G. Increase: Executive adds funding for pay increases to short-term employees.		FTEs <b>Gross</b> Federal Restricted GF/GP		0.0 <b>\$212,100</b> 65,400 146,700 \$0	0.0 <b>\$0</b> 0 0 \$0	0.0 <b>\$212,100</b> 65,400 146,700 \$0	0.0 <b>\$0</b> 0 0 \$0			

	C	DEPARTN	IENT OF	NATURAL	RESOUR	CES	
FISCAL	Analyst: Austin Scot	t		Chang	ges from Year-To-	Date	
AGENCY		Funding Source	YEAR-TO- DATE	EXECUTIVE	HOUSE	SENATE	ENACTED
LINE ITEM SUBTOTAL		FTEs		80.8	80.8	80.8	80.8
		Gross		\$15,526,400	\$15,245,700	\$15,526,400	\$14,705,400
		Federal		1,805,400	1,740,000	1,805,400	1,721,600
		Restricted		13,413,200	13,197,900	13,413,200	12,682,400
		GF/GP		\$307,800	\$307,800	\$307,800	\$301,400
2. Michigan Historical Center		FTEs	56.5	0.0	0.0	0.0	0.0
-		Gross	\$7,071,500	\$219,200	\$128,900	\$219,200	\$0
		Federal	1,013,900	2,500	2,500	2,500	0
		Private	0	0	0	0	0
		Restricted	1,215,200	92,600	2,300	92,600	0
		GF/GP	\$4,842,400	\$124,100	\$124,100	\$124,100	\$0
A. Economics		FTEs		0.0	0.0	0.0	0.0
		Gross		\$128,900	\$128,900	\$128,900	\$0
		Federal		2,500	2,500	2,500	0
		Private		0	0	0	0
		Restricted		2,300	2,300	2,300	0
		GF/GP		\$124,100	\$124,100	\$124,100	\$0
B. Increase: Executive adds funding for	r pay increases to short-term	FTEs		0.0	0.0	0.0	0.0
employees.	· · · · · · · · · · · · · · · · · · ·	Gross		\$90,300	\$0	\$90,300	\$0
		Federal		0	0	0	0
		Private		0	0	0	0
		Restricted		90,300	0	90,300	0
		GF/GP		\$0	\$0	\$0	\$0
LINE ITEM SUBTOTAL		FTEs		56.5	56.5	56.5	56.5
		Gross		\$7,290,700	\$7,200,400	\$7,290,700	\$7,071,500
		Federal		1,016,400	1,016,400	1,016,400	1,013,900
		Private		0	0	0	0
		Restricted		1,307,800	1,217,500	1,307,800	1,215,200
		GF/GP		\$4,966,500	\$4,966,500	\$4,966,500	\$4,842,400
3. Michigan Wildlife Council Campaign	Management	Gross	\$80,000	(\$80,000)	\$0	\$0	\$0
		Restricted	80,000	(80,000)	0	0	0
A. Technical: Executive rolls up Michig		Gross		(\$80,000)	\$0	\$0	\$0
appropriations into a single line item		Restricted		(80,000)	0	0	0

		DEPARTM	IENT OF	NATURAL	RESOURC	ES	
FISCAL	Analyst: Austin Sco	ott		Change	es from Year-To-D	Date	
AGENCY		Funding Source	YEAR-TO- DATE	EXECUTIVE	HOUSE	SENATE	ENACTED
LINE ITEM SUBTOTAL		Gross Restricted		<b>\$0</b> 0	<b>\$80,000</b> 80,000	<b>\$80,000</b> 80,000	<b>\$80,000</b> 80,000
4. Michigan Wildlife Council Media		Gross Restricted	<b>\$936,000</b> 936,000	<b>(\$936,000)</b> (936,000)	<b>\$0</b> 0	<b>\$0</b> 0	<b>\$0</b> 0
A. Technical: Executive rolls up Michi appropriations into a single line iten	-	<b>Gross</b> Restricted		<b>(\$936,000)</b> (936,000)	<b>\$0</b> 0	<b>\$0</b> 0	<b>\$0</b> 0
LINE ITEM SUBTOTAL		Gross Restricted		<b>\$0</b> 0	<b>\$936,000</b> 936,000	<b>\$936,000</b> 936,000	<b>\$936,000</b> 936,000
5. Michigan Wildlife Council Messaging	g and Implementation	Gross Restricted	<b>\$448,000</b> 448,000	<b>(\$448,000)</b> (448,000)	<b>\$0</b> 0	<b>\$0</b> 0	<b>\$0</b> 0
A. Technical: Executive rolls up Michi appropriations into a single line item	•	Gross Restricted		<b>(\$448,000)</b> (448,000)	<b>\$0</b> 0	<b>\$0</b> O	<b>\$0</b> 0
LINE ITEM SUBTOTAL		Gross Restricted		<b>\$0</b> O	<b>\$448,000</b> 448,000	<b>\$448,000</b> 448,000	<b>\$448,000</b> 448,000
6. Michigan Wildlife Council Research		Gross Restricted	<b>\$136,000</b> 136,000	<b>(\$136,000)</b> (136,000)	<b>\$0</b> 0	<b>\$0</b> 0	<b>\$0</b> 0
<b>A.</b> Technical: <b>Executive</b> rolls up Michi appropriations into a single line item	•	<b>Gross</b> Restricted		<b>(\$136,000)</b> (136,000)	<b>\$0</b> 0	<b>\$0</b> 0	<b>\$0</b> 0
LINE ITEM SUBTOTAL		Gross Restricted		<b>\$0</b> 0	<b>\$136,000</b> 136,000	<b>\$136,000</b> 136,000	<b>\$136,000</b> 136,000
7. Michigan Wildlife Council		Gross Restricted	<b>\$0</b> 0	<b>\$1,600,000</b> 1,600,000	<b>\$0</b> 0	<b>\$0</b> 0	<b>\$0</b> 0
A. Technical: Executive rolls up Michi appropriations into a single line item	•	<b>Gross</b> Restricted		<b>\$1,600,000</b> 1,600,000	<b>\$0</b> 0	<b>\$0</b> 0	<b>\$0</b> 0
LINE ITEM SUBTOTAL		Gross Restricted		<b>\$1,600,000</b> 1,600,000	<b>\$0</b> 0	<b>\$0</b> 0	<b>\$0</b> 0

House	D	DEPARTMENT OF NATURAL RESOURCES								
	Analyst: Austin Scott	Analyst: Austin Scott		Chang	ges from Year-To-	Date				
AGENCY		Funding Source	YEAR-TO- DATE	EXECUTIVE	HOUSE	SENATE	ENACTED			
COMMUNICATIONS AND CUSTOMER SERVIC		FTEs <b>Gross</b> Federal Private Restricted GF/GP		137.3 <b>\$24,417,100</b> 2,821,800 0 16,321,000 \$5,274,300	137.3 <b>\$24,046,100</b> 2,756,400 0 16,015,400 \$5,274,300	137.3 <b>\$24,417,100</b> 2,821,800 0 16,321,000 \$5,274,300	137.3 <b>\$23,376,900</b> 2,735,500 0 15,497,600 \$5,143,800			

	D	EPART	IENT OF I	NATURAL	RESOURC	ES	
FISCAL	Analyst: Austin Scot	t		Change	es from Year-To-D	Date	
AGENCY		Funding Source	YEAR-TO- DATE	EXECUTIVE	HOUSE	SENATE	ENACTED
WILDLIFE MANAGEMENT							
1. Natural Resources Heritage		FTEs <b>Gross</b> Federal	9.0 <b>\$642,900</b> 207,500	0.0 <b>\$2,400</b> 1,800	0.0 <b>\$2,300</b> 1,800	0.0 <b>\$2,400</b> 1,800	0.0 <b>\$0</b> 0
		Restricted	435,400	600	500	600	0
A. Economics		FTEs <b>Gross</b> Federal Restricted		0.0 <b>\$2,300</b> 1,800 500	0.0 <b>\$2,300</b> 1,800 500	0.0 <b>\$2,300</b> 1,800 500	0.0 <b>\$0</b> 0 0
B. Increase: Executive adds funding for pay increases to short-term employees.		FTEs <b>Gross</b> Federal Restricted		0.0 <b>\$100</b> 0 100	0.0 <b>\$0</b> 0 0	0.0 <b>\$100</b> 0 100	0.0 <b>\$0</b> 0 0
LINE ITEM SUBTOTAL		FTEs <b>Gross</b> Federal Restricted		9.0 <b>\$645,300</b> 209,300 436,000	9.0 <b>\$645,200</b> 209,300 435,900	9.0 <b>\$645,300</b> 209,300 436,000	9.0 <b>\$642,900</b> 207,500 435,400
2. Wildlife Management		FTEs Gross Federal Private Restricted GF/GP	221.5 <b>\$46,042,300</b> 25,638,700 315,700 15,635,300 \$4,452,600	0.0 <b>\$853,900</b> 359,600 0 389,900 \$104,400	0.0 <b>\$722,700</b> 294,900 0 323,400 \$104,400	0.0 <b>\$853,900</b> 359,600 0 389,900 \$104,400	0.0 <b>\$0</b> 0 0 0 \$0
A. Economics		FTEs <b>Gross</b> Federal Private Restricted GF/GP		0.0 <b>\$622,700</b> 294,900 0 223,400 \$104,400	0.0 <b>\$622,700</b> 294,900 0 223,400 \$104,400	0.0 <b>\$622,700</b> 294,900 0 223,400 \$104,400	0.0 <b>\$0</b> 0 0 0 \$0
<ul> <li>B. Increase: Executive adds available F revenue.</li> </ul>	Pheasant Hunting License Fee	FTEs <b>Gross</b> Federal Private		0.0 <b>\$100,000</b> 0 0	0.0 <b>\$100,000</b> 0 0	0.0 <b>\$100,000</b> 0 0	0.0 <b>\$0</b> 0 0

House	D	DEPARTMENT OF NATURAL RESOURCES								
FISCAL Analyst: Austin Sco		t		Chang						
AGENCY		Funding Source	YEAR-TO- DATE	EXECUTIVE	HOUSE	SENATE	ENACTED			
		Restricted GF/GP		100,000 \$0	100,000 \$0	100,000 \$0	0 \$0			
employees.		FTEs <b>Gross</b> Federal Private Restricted GF/GP		0.0 <b>\$131,200</b> 64,700 0 66,500 \$0	0.0 <b>\$0</b> 0 0 0 \$0	0.0 <b>\$131,200</b> 64,700 0 66,500 \$0	0.0 <b>\$0</b> 0 0 0 \$0			

House	D	DEPARTMENT OF NATURAL RESOURCES								
FISCAL	Analyst: Austin Scot	nalyst: Austin Scott		Chang						
AGENCY		Funding Source	YEAR-TO- DATE	EXECUTIVE	HOUSE	SENATE	ENACTED			
LINE ITEM SUBTOTAL		FTEs <b>Gross</b> Federal Private Restricted GF/GP		221.5 <b>\$46,896,200</b> 25,998,300 315,700 16,025,200 \$4,557,000	221.5 <b>\$46,765,000</b> 25,933,600 315,700 15,958,700 \$4,557,000	221.5 <b>\$46,896,200</b> 25,998,300 315,700 16,025,200 \$4,557,000	221.5 <b>\$46,042,300</b> 25,638,700 315,700 15,635,300 \$4,452,600			
WILDFLIFE MANAGEMENT SUBTOTAL		FTEs <b>Gross</b> Federal Private Restricted GF/GP		230.5 <b>\$47,541,500</b> 26,207,600 315,700 16,461,200 4,557,000	230.5 <b>\$47,410,200</b> 26,142,900 315,700 16,394,600 4,557,000	230.5 <b>\$47,541,500</b> 26,207,600 315,700 16,461,200 4,557,000	230.5 <b>\$46,685,200</b> 25,846,200 315,700 16,070,700 4,452,600			

House	D	EPART	RESOUR	CES			
FISCAL	Analyst: Austin Scott	t		Chang	ges from Year-To-I	Date	
		Funding Source	YEAR-TO- DATE	EXECUTIVE	HOUSE	SENATE	ENACTED
FISHERIES MANAGEMENT			2.0	0.0	0.0		0.0
1. Aquatic Resource Mitigation		FTEs Gross	2.0 <b>\$634,100</b>	0.0 <b>\$1,900</b>	0.0 <b>\$1,900</b>	0.0 <b>\$1,900</b>	0.0 <b>\$0</b>
		Restricted	634,100	\$1,900	\$1,900	\$1,900	<b>\$0</b> \$0
				÷ · ,•••	φ.,σσα	Ψ.,	÷ -
A. Economics		Gross		\$1,900	\$1,900	\$1,900	\$0
		Restricted		1,900	1,900	1,900	0
LINE ITEM SUBTOTAL		FTEs	+ +	2.0	2.0	2.0	2.0
		Gross		\$636,000	\$636,000	\$636,000	\$634,100
		Restricted		636,000	636,000	636,000	634,100
2. Fish Production		FTEs	63.0	0.0	0.0	0.0	0.0
		Gross	\$10,549,300	\$173,700	\$158,200	\$173,700	\$0
		Federal	7,288,000	117,900	117,900	117,900	0
		Restricted	3,261,300	\$55,800	\$40,300	\$55,800	\$0
A. Economics		FTEs		0.0	0.0	0.0	0.0
		Gross		\$158,200	\$158,200	\$158,200	\$0
		Federal		117,900	117,900	117,900	0
		Restricted		\$40,300	\$40,300	\$40,300	\$0
B. Increase: Executive adds funding fo	r pay increases to short-term	FTEs		0.0	0.0	0.0	0.0
employees.		Gross		\$15,500	\$0	\$15,500	\$0
		Federal		0	0	0	0
		Restricted		\$15,500	\$0	\$15,500	\$0
LINE ITEM SUBTOTAL		FTEs		63.0	63.0	63.0	63.0
		Gross		\$10,723,000	\$10,707,500	\$10,723,000	\$10,549,300
		Federal		7,405,900	7,405,900	7,405,900	7,288,000
		Restricted		3,317,100	3,301,600	3,317,100	3,261,300
3. Fisheries Resource Management		FTEs	158.5	4.0	0.0	0.0	0.0
		Gross	\$21,714,000	\$1,239,700	\$441,300	\$720,400	\$0
		Federal	4,382,400	89,500	89,500	89,500	0
		Private	136,700	0	0	0	0
		Restricted	16,653,200	486,900	341,300 \$10,500	486,900	0
		GF/GP	\$541,700	\$663,300	\$10,500	\$144,000	\$0

	D	EPART	IENT OF	NATURAL	RESOURC	ES	
FISCAL	Analyst: Austin Scott	t		Change	es from Year-To-D	Date	
AGENCY		Funding Source	YEAR-TO- DATE	EXECUTIVE	HOUSE	SENATE	ENACTED
A. Economics		FTEs		0.0	0.0	0.0	0.0
		Gross		\$441,300	\$441,300	\$441,300	\$0
		Federal		89,500	89,500	89,500	0
		Private		0	0	0	0
		Restricted		341,300	341,300	341,300	0
		GF/GP		\$10,500	\$10,500	\$10,500	\$0
<b>B.</b> Increase: <b>Executive</b> adds funding for p	ay increases to short-term	FTEs		0.0	0.0	0.0	0.0
employees.		Gross		\$145,600	\$0	\$145,600	\$0
		Federal		0	0	0	0
		Private		0	0	0	0
		Restricted		145,600	0	145,600	0
		GF/GP		\$0	\$0	\$0	\$0
C. Increase: Executive adds funding for p	av increases to to improve	FTEs		4.0	0.0	0.0	0.0
state and tribal relations in the co-mana		Gross		\$652,800	\$0	\$133,500	\$0
	<u>.</u>	Federal		0	0	0	0
		Private		0	0	0	0
		Restricted		0	0	0	0
		GF/GP		\$652,800	\$0	\$133,500	\$0
1							

	C	<b>EPART</b>		NATURAL	RESOUR	CES	
FISCAL	Analyst: Austin Scot	t		Chang	ges from Year-To-	Date	
AGENCY		Funding Source	YEAR-TO- DATE	EXECUTIVE	HOUSE	SENATE	ENACTED
LINE ITEM SUBTOTAL FISHERIES MANAGEMENT SUBTOTAL		FTEs Gross Federal Private Restricted GF/GP FTEs		162.5 <b>\$22,953,700</b> 4,471,900 136,700 17,140,100 \$1,205,000 227.5	158.5 <b>\$22,155,300</b> 4,471,900 136,700 16,994,500 \$552,200 223.5	158.5 <b>\$22,434,400</b> 4,471,900 136,700 17,140,100 \$685,700 223.5	158.5 <b>\$21,714,000</b> 4,382,400 136,700 16,653,200 \$541,700 223.5
		<b>Gross</b> Federal Private Restricted GF/GP		<b>\$34,312,700</b> \$11,877,800 136,700 21,093,200 \$1,205,000	<b>\$33,498,800</b> \$11,877,800 136,700 20,932,100 \$552,200	<b>\$33,793,400</b> \$11,877,800 136,700 21,093,200 \$685,700	<b>\$32,897,400</b> \$11,670,400 136,700 20,548,600 \$541,700
LAW ENFORCEMENT DIVISION 1. General Law Enforcement		FTEs <b>Gross</b> Federal Restricted GF/GP	293.0 <b>\$45,768,100</b> 6,768,600 26,371,800 \$12,627,700	0.0 <b>\$1,485,600</b> 152,400 1,054,500 \$278,700	0.0 <b>\$933,700</b> 152,400 502,600 \$278,700	0.0 <b>\$1,485,600</b> 152,400 1,054,500 \$278,700	0.0 <b>\$0</b> 0 0 \$0
A. Economics		FTEs <b>Gross</b> Federal Restricted GF/GP		0.0 <b>\$933,700</b> 152,400 502,600 \$278,700	0.0 <b>\$933,700</b> 152,400 502,600 \$278,700	0.0 <b>\$933,700</b> 152,400 502,600 \$278,700	0.0 <b>\$0</b> 0 \$0 \$0
B. Increase: Executive increases restricter improvements & law enforcement across	÷	FTEs <b>Gross</b> Federal Restricted GF/GP		0.0 <b>\$540,900</b> 0 540,900 \$0	0.0 <b>\$0</b> 0 0 \$0	0.0 <b>\$540,900</b> 0 540,900 \$0	0.0 <b>\$0</b> 0 0 \$0
C. Increase: Executive adds funding for p employees.	ay increases to short-term	FTEs <b>Gross</b> Federal Restricted GF/GP		0.0 <b>\$11,000</b> 0 11,000 \$0	0.0 <b>\$0</b> 0 0 \$0	0.0 <b>\$11,000</b> 0 11,000 \$0	0.0 <b>\$0</b> 0 0 \$0

	C	<b>EPARTN</b>	IENT OF	NATURAL	RESOUR	CES	
FISCAL	Analyst: Austin Scot	t		Chang	ges from Year-To-	Date	
AGENCY		Funding Source	YEAR-TO- DATE	EXECUTIVE	HOUSE	SENATE	ENACTED
AW ENFORCEMENT DIVISION SUBTOT	AL	FTEs		293.0	293.0	293.0	293.0
		Gross		\$47,253,700	\$46,701,800	\$47,253,700	\$45,768,100
		Federal		6,921,000	6,921,000	6,921,000	6,768,600
		Restricted GF/GP		27,426,300 \$12,906,400	26,874,400 \$12,906,400	27,426,300 \$12,906,400	26,371,800 \$12,627,700
		GF/GF		\$12,900,400	φ12,900,400	\$12,900,400	φ12,027,700
PARKS AND RECREATION DIVISION							
1. Forest Recreation and Trails		FTEs	62.9	12.0	0.0	0.0	0.0
		Gross	\$7,466,300	\$1,584,800	\$166,000	\$1,584,800	\$(
		Restricted	6,739,800	1,564,500	145,700	1,564,500	(
		GF/GP	\$726,500	\$20,300	\$20,300	\$20,300	\$C
A. Economics		FTEs		0.0	0.0	0.0	0.0
		Gross		\$110,000	\$110,000	\$110,000	\$0
		Restricted		89,700	89,700	89,700	
		GF/GP		\$20,300	\$20,300	\$20,300	\$C
B. Increase: Executive adds funding t	o increase support for state	FTEs		0.0	0.0	0.0	0.0
campsites and harbors.		Gross		\$56,000	\$56,000	\$56,000	\$C
		Restricted		56,000	56,000	56,000	C
		GF/GP		\$O	\$0	\$O	\$C
C. Increase: Executive increases rest	ricted funding to support trail	FTEs		10.2	0.0	0.0	0.0
improvements & law enforcement a		Gross		\$1,085,600	\$0	\$1,085,600	\$0
	-	Restricted		1,085,600	0	1,085,600	C
		GF/GP		\$O	\$0	\$O	\$0
D. Increase: Executive adds funding f	or pay increases to short-term	FTEs		0.0	0.0	0.0	0.0
employees.		Gross		\$5,400	\$0	\$5,400	\$C
		Restricted		5,400	0	5,400	(
		GF/GP		\$0	\$0	\$0	\$0
E. Increase: Executive adds funding f	or pay increases to Parks &	FTEs		1.8	0.0	0.0	0.0
Recreation Division employees.	• •	Gross		\$327,800	\$0	\$327,800	\$C
		Restricted		327,800	0	327,800	Ċ
		GF/GP		\$0	\$0	\$0	\$0
NE ITEM SUBTOTAL		FTEs		74.9	62.9	62.9	62.9
		Gross		\$9,051,100	\$7,632,300	\$9,051,100	\$7,466,300

	DEPARTMENT OF NATURAL RESOURCES								
FISCAL	Analyst: Austin Scot	t	YEAR-TO- DATE	Changes from Year-To-Date					
AGENCY		Funding Source		EXECUTIVE	HOUSE	SENATE	ENACTED		
		Restricted GF/GP		8,304,300 \$746,800	6,885,500 \$746,800	8,304,300 \$746,800	6,739,800 \$726,500		
2. Michigan Conservation Corps		FTEs <b>Gross</b> GF/GP	0.0 <b>\$934,400</b> \$934,400	0.0 <b>\$0</b> \$0	0.0 <b>(\$934,400)</b> (\$934,400)	0.0 <b>(\$934,400)</b> (\$934,400)	0 <b>\$0</b> \$0		
A. House eliminates funding.		<b>Gross</b> GF/GP		<b>\$0</b> \$0	<b>(\$934,400)</b> (\$934,400)	<b>(\$934,400)</b> (\$934,400)	<b>\$0</b> \$0		
LINE ITEM SUBTOTAL		FTEs <b>Gross</b> GF/GP		0.0 <b>\$934,400</b> \$934,400	0.0 <b>\$0</b> \$0	0.0 <b>\$0</b> \$0	0.0 <b>\$934,400</b> \$934,400		
3. MacMullan Conference Center		FTEs <b>Gross</b> Restricted	15.0 <b>\$1,204,000</b> 1,204,000	0.0 <b>\$22,100</b> 22,100	0.0 <b>\$22,100</b> 22,100	0.0 <b>\$22,100</b> 22,100	0 <b>\$0</b> 0		
A. Economics		<b>Gross</b> Restricted		<b>\$22,100</b> 22,100	<b>\$22,100</b> 22,100	<b>\$22,100</b> 22,100	<b>\$0</b> 0		
LINE ITEM SUBTOTAL		FTEs <b>Gross</b> Restricted		15.0 <b>\$1,226,100</b> 1,226,100	15.0 <b>\$1,226,100</b> 1,226,100	15.0 <b>\$1,226,100</b> 1,226,100	15.0 <b>\$1,204,000</b> 1,204,000		

	C	EPART	IENT OF	NATURAL	RESOUR	CES	
FISCAL	Analyst: Austin Scot	t		Chang	ges from Year-To-	Date	
AGENCY		Funding Source	YEAR-TO- DATE	EXECUTIVE	HOUSE	SENATE	ENACTED
4. Recreational Boating		FTEs	176.6	3.0	0.0	0.0	0.0
		Gross	\$21,406,300	\$1,513,600	\$1,034,900	\$1,513,600	\$0
		Federal	1,677,900	20,200	20,200	20,200	0
		Restricted	19,728,400	1,493,400	1,014,700	1,493,400	0
A. Economics		FTEs		0.0	0.0	0.0	0.0
		Gross		\$328,900	\$328,900	\$328,900	\$0
		Federal		20,200	20,200	20,200	0
		Restricted		308,700	308,700	308,700	0
B. Increase: Executive adds funding to	increase support for state	FTEs		0.0	0.0	0.0	0.0
campsites and harbors.		Gross		\$706,000	\$706,000	\$706,000	\$0
		Federal		0	0	0	0
		Restricted		706,000	706,000	706,000	0
C. Increase: Executive increases restri	cted funding to support trail	FTEs		0.3	0.0	0.0	0.0
improvements & law enforcement ac	•	Gross		\$48,900	\$0	\$48,900	\$0
	, ,	Federal		0	0	0	0
		Restricted		48,900	0	48,900	0
D. Increase: Executive adds funding fo	r pay increases to short-term	FTEs		0.0	0.0	0.0	0.0
employees.		Gross		\$2,700	\$0	\$2,700	\$0
		Federal		0	0	0	0
		Restricted		2,700	0	2,700	0
E. Increase: Executive adds funding fo	r pay increases to Parks &	FTEs		2.7	0.0	0.0	0.0
Recreation Division employees.		Gross		\$427,100	\$0	\$427,100	\$0
		Federal		0	0	0	0
		Restricted		427,100	0	427,100	0
NE ITEM SUBTOTAL		FTEs		179.6	176.6	176.6	176.6
		Gross		\$22,919,900	\$22,441,200	\$22,919,900	\$21,406,300
		Federal		1,698,100	1,698,100	1,698,100	1,677,900
		Restricted		21,221,800	20,743,100	21,221,800	19,728,400
5. State Parks		FTEs	725.5	38.9	0.0	0.0	0.0
		Gross	\$80,310,100	\$12,169,900	\$3,490,800	\$12,169,900	\$0
		Federal	141,400	3,300	3,300	3,300	0
		Private	428,300	0	0	0	0

	C	DEPARTN	IENT OF	NATURAL	RESOUR	CES	
FISCAL	Analyst: Austin Scot	t		Chang	Date		
AGENCY		Funding Source	YEAR-TO- DATE	EXECUTIVE	HOUSE	SENATE	ENACTED
		Restricted GF/GP	77,140,600 \$2,599,800	12,095,800 \$70,800	3,416,700 \$70,800	12,095,800 \$70,800	0 \$0
A. Economics		FTEs <b>Gross</b> Federal Private Restricted GF/GP		0.0 <b>\$1,432,800</b> 3,300 0 1,358,700 \$70,800	0.0 <b>\$1,432,800</b> 3,300 0 1,358,700 \$70,800	0.0 <b>\$1,432,800</b> 3,300 0 1,358,700 \$70,800	0.0 <b>\$0</b> 0 0 0 \$0
B. Increase: Executive adds funding to campsites and harbors.	increase support for state	FTEs <b>Gross</b> Federal Private Restricted GF/GP		0.0 <b>\$2,058,000</b> 0 2,058,000 \$0	0.0 <b>\$2,058,000</b> 0 2,058,000 \$0	0.0 <b>\$2,058,000</b> 0 2,058,000 \$0	0.0 <b>\$0</b> 0 0 0 \$0
C. Increase: Executive increases restriction improvements & law enforcement action		FTEs <b>Gross</b> Federal Private Restricted GF/GP		2.6 <b>\$283,700</b> 0 283,700 \$0	0.0 <b>\$0</b> 0 0 0 \$0	0.0 <b>\$283,700</b> 0 283,700 \$0	0.0 <b>\$0</b> 0 0 0 \$0
D. Increase: Executive adds funding for employees.	pay increases to short-term	FTEs <b>Gross</b> Federal Private Restricted GF/GP		0.0 <b>\$7,600</b> 0 7,600 \$0	0.0 <b>\$0</b> 0 0 0 \$0	0.0 <b>\$7,600</b> 0 7,600 \$0	0.0 <b>\$0</b> 0 0 0 \$0
E. Increase: Executive adds funding for Recreation Division employees.	pay increases to Parks &	FTEs <b>Gross</b> Federal Private Restricted GF/GP		36.3 <b>\$8,387,800</b> 0 8,387,800 \$0	0.0 <b>\$0</b> 0 0 0 \$0	0.0 <b>\$8,387,800</b> 0 8,387,800 \$0	0.0 <b>\$0</b> 0 0 0 \$0
LINE ITEM SUBTOTAL		FTEs		764.4	725.5	725.5	725.5

	D	EPARTM	IENT OF	NATURAL	RESOUR	CES	
FISCAL	Analyst: Austin Scott			Chan	ges from Year-To-	Date	
AGENCY		Funding Source	YEAR-TO- DATE	EXECUTIVE	HOUSE	SENATE	ENACTED
		Gross		\$92,480,000	\$83,800,900	\$92,480,000	\$80,310,100
		Federal		144,700	144,700	144,700	141,400
		Private		428,300	428,300	428,300	428,300
		Restricted		89,236,400	80,557,300	89,236,400	77,140,600
		GF/GP		\$2,670,600	\$2,670,600	\$2,670,600	\$2,599,800
6. State Parks Improvement Revenue Bo	nds - Debt Service	Gross	\$1,201,800	(\$1,201,800)	(\$1,201,800)	(\$1,201,800)	\$0
		Restricted	1,201,800	(1,201,800)	(1,201,800)	(1,201,800)	0
A. Decrease: Executive eliminates fund	ing as no debt payments are	Gross		(\$1,201,800)	(\$1,201,800)	(\$1,201,800)	\$0
required after FY 2021-22.	5	Restricted		(1,201,800)	(1,201,800)	• • • •	0
LINE ITEM SUBTOTAL		Gross		\$0	\$0	\$0	\$1,201,800
		Restricted		0	0	0	1,201,800
PARKS AND RECREATION SUBTOTAL		FTEs		1,033.9	980.0	980.0	980.0
		Gross		\$126,611,500	\$115,100,500	\$125,677,100	\$112,522,900
		Federal		1,842,800	1,842,800	1,842,800	1,819,300
		Private		428,300	428,300	428,300	428,300
		Restricted		119,988,600	109,412,000	119,988,600	106,014,600
		GF/GP		\$4,351,800	\$3,417,400	\$3,417,400	\$4,260,700
MACKINAC ISLAND STATE PARK COMMIS	SION						
1. Historical Facilities System		FTEs	13.0	0.0	0.0	0.0	0.0
		Gross	\$1,859,800	\$27,500	\$27,500	\$27,500	\$0
		Restricted	1,652,400	21,800	21,800	21,800	0
		GF/GP	\$207,400	\$5,700	\$5,700	\$5,700	\$0
A. Economics		Gross		\$27,500	\$27,500	\$27,500	\$0
		Restricted		21,800	21,800	21,800	0
		GF/GP		\$5,700	\$5,700	\$5,700	\$0
LINE ITEM SUBTOTAL		FTEs		13.0	13.0	13.0	13.0
		Gross		\$1,887,300	\$1,887,300	\$1,887,300	\$1,859,800
		Restricted		1,674,200	1,674,200	1,674,200	1,652,400
		GF/GP		\$213,100	\$213,100	\$213,100	\$207,400
2. Mackinac Island State Park Operations	;	FTEs	4.0	0.0	0.0	0.0	0.0
		Gross	\$337,900	\$2,400	\$2,400	\$2,400	\$0

House	D	DEPARTMENT OF NATURAL RESOURCES								
	Analyst: Austin Scott	yst: Austin Scott		Chang	ges from Year-To-	Date				
AGENCY		Funding Source	YEAR-TO- DATE	EXECUTIVE	HOUSE	SENATE	ENACTED			
		Restricted	132,000	2,400	2,400	2,400	0			
		GF/GP	\$205,900	\$0	\$0	\$0	\$0			
A. Economics		<b>Gross</b> Restricted		<b>\$2,400</b> 2,400	<b>\$2,400</b> 2,400	<b>\$2,400</b> 2,400	<b>\$0</b> 0			

House	D	DEPARTMENT OF NATURAL RESOURCES								
FISCAL	Analyst: Austin Scot	t		Change	Date					
		Funding Source	YEAR-TO- DATE	EXECUTIVE	HOUSE	SENATE	ENACTED			
LINE ITEM SUBTOTAL		FTEs <b>Gross</b> Restricted GF/GP		4.0 <b>\$340,300</b> 134,400 <b>\$</b> 205,900	4.0 <b>\$340,300</b> 134,400 \$205,900	4.0 <b>\$340,300</b> 134,400 \$205,900	4.0 <b>\$337,900</b> 132,000 \$205,900			
		FTEs <b>Gross</b> Restricted GF/GP		17.0 <b>2,227,600</b> 1,808,600 419,000	17.0 <b>2,227,600</b> 1,808,600 419,000	17.0 <b>2,227,600</b> 1,808,600 419,000	17.0 <b>2,197,700</b> 1,784,400 413,300			

	D	EPARTM	IENT OF	NATURAL	RESOUR	CES	
FISCAL	Analyst: Austin Scott			Chang	es from Year-To-I	Date	
AGENCY		Funding Source	YEAR-TO- DATE	EXECUTIVE	HOUSE	SENATE	ENACTED
FOREST RESOURCES DIVISION							
1. Adopt-a-Forest Program A.		Gross Restricted	<b>\$25,000</b> 25,000	<b>\$0</b> 0	<b>\$0</b> 0	<b>\$0</b> O	<b>\$0</b> 0
LINE ITEM SUBTOTAL		Gross Restricted		<b>\$25,000</b> 25,000	<b>\$25,000</b> 25,000	<b>\$25,000</b> 25,000	<b>\$25,000</b> 25,000
2. Cooperative Resource Programs		FTEs <b>Gross</b> Federal Private	11.0 <b>\$1,607,200</b> 722,400 124,500	0.0 <b>\$25,900</b> 9,400 0	0.0 <b>\$25,900</b> 9,400 0	0.0 <b>\$25,900</b> 9,400 0	0.0 <b>\$0</b> 0 0
		Restricted GF/GP	529,400 \$230,900	13,800 \$2,700	13,800 \$2,700	13,800 \$2,700	0 \$0
A. Economics		<b>Gross</b> Federal Restricted GF/GP		<b>\$25,900</b> 9,400 13,800 \$2,700	<b>\$25,900</b> 9,400 13,800 \$2,700	<b>\$25,900</b> 9,400 13,800 \$2,700	<b>\$0</b> 0 0 \$0
LINE ITEM SUBTOTAL		FTEs <b>Gross</b> Federal Private Restricted GF/GP		11.0 <b>\$1,633,100</b> 731,800 124,500 543,200 \$233,600	11.0 <b>\$1,633,100</b> 731,800 124,500 543,200 \$233,600	11.0 <b>\$1,633,100</b> 731,800 124,500 543,200 \$233,600	11.0 <b>\$1,607,200</b> 722,400 124,500 529,400 \$230,900
3. Forest Fire Equipment		<b>Gross</b> Restricted GF/GP	<b>\$931,500</b> 831,500 \$100,000	<b>\$0</b> 0 \$0	<b>\$0</b> 0 \$0	<b>\$0</b> 0 \$0	<b>\$0</b> 0 \$0
Α.		<b>Gross</b> Restricted GF/GP		<b>\$0</b> 0 \$0	<b>\$0</b> 0 \$0	<b>\$0</b> 0 \$0	<b>\$0</b> 0 \$0
LINE ITEM SUBTOTAL		Gross Restricted GF/GP		<b>\$931,500</b> 831,500 100,000	<b>\$931,500</b> 831,500 100,000	<b>\$931,500</b> 831,500 100,000	<b>\$931,500</b> 831,500 100,000
4. Forest Management and Timber Mark	et Development	FTEs	185.0	0.0	0.0	0.0	0.0

House	DEPARTMENT OF NATURAL RESOURCES								
	Analyst: Austin Scott Funding Source	t		Chang	es from Year-To-I	Date			
AGENCY		YEAR-TO- DATE	EXECUTIVE	HOUSE	SENATE	ENACTED			
		<b>Gross</b> Federal	<b>\$43,827,700</b> 10,399,900	<b>\$686,000</b> 35,700	<b>\$633,200</b> 35,700	<b>\$686,000</b> 35,700	<b>\$0</b> 0		
		Private Restricted	930,400 32,497,400	0 650,300	0 597,500	0 650,300	0 0		
A. Economics		FTEs Gross		0.0 <b>\$633,200</b>	0.0 <b>\$633,200</b>	0.0 <b>\$633,200</b>	0.0 <b>\$0</b>		
		Federal Private Restricted		35,700 0 597,500	35,700 0 597,500	35,700 0 597,500	0 0 0		
employees.		FTEs <b>Gross</b> Federal Private Restricted		0.0 <b>\$52,800</b> 0 0 52,800	0.0 <b>\$0</b> 0 0 0	0.0 <b>\$52,800</b> 0 0 52,800	0.0 <b>\$0</b> 0 0 0		

House	D	EPARTN	IENT OF	NATURAL	RESOUR	CES	
	Analyst: Austin Scott			Chang	ges from Year-To-	Date	
AGENCY		Funding Source	YEAR-TO- DATE	EXECUTIVE	HOUSE	SENATE	ENACTED
LINE ITEM SUBTOTAL		FTEs <b>Gross</b> Federal Private Restricted		185.0 <b>\$44,513,700</b> 10,435,600 930,400 \$33,147,700	185.0 <b>\$44,460,900</b> 10,435,600 930,400 \$33,094,900	185.0 <b>\$44,513,700</b> 10,435,600 930,400 \$33,147,700	185.0 <b>\$43,827,700</b> 10,399,900 930,400 \$32,497,400
5. Forest Management Initiative		FTEs <b>Gross</b> Restricted	8.5 <b>\$906,900</b> 906,900	0.0 <b>\$22,100</b> 22,100	0.0 <b>\$22,100</b> 22,100	0.0 <b>\$22,100</b> 22,100	0.0 <b>\$0</b> 0
A. Economics		<b>Gross</b> Restricted		<b>\$22,100</b> \$22,100	<b>\$22,100</b> \$22,100	<b>\$22,100</b> \$22,100	<b>\$0</b> \$0
LINE ITEM SUBTOTAL		FTEs <b>Gross</b> Restricted		8.5 <b>\$929,000</b> \$929,000	8.5 <b>\$929,000</b> \$929,000	8.5 <b>\$929,000</b> \$929,000	8.5 <b>\$906,900</b> \$906,900

		DEPARTI		NATURAL	RESOUR	CES	
FISCAL	Analyst: Austin Sco	ott		Chang	ges from Year-To-	Date	
AGENCY	AGENCY	Funding Source	YEAR-TO- DATE	EXECUTIVE	HOUSE	SENATE	ENACTED
6. Wildfire Protection		FTEs	115.0	0.0	0.0	0.0	0.0
		Gross	\$15,030,900	\$1,053,500	\$301,600	\$435,100	\$0
		Federal	1,370,200	1,000	1,000	1,000	0
		Restricted	7,212,500	153,100	153,100	153,100	0
		GF/GP	\$6,448,200	\$899,400	\$147,500	\$281,000	\$0
A. Economics		FTEs		0.0	0.0	0.0	0.0
		Gross		\$301,600	\$301,600	\$301,600	\$0
		Federal		1,000	1,000	1,000	0
		Restricted		153,100	153,100	153,100	0
		GF/GP		\$147,500	\$147,500	\$147,500	\$0
B. Increase: Executive adds funding for	or pay increases to expand	FTEs		0.0	0.0	0.0	0.0
wildfire prevention and protection by		Gross		\$751,900	\$0	\$133,500	\$0
vacancies.	Ū.	Federal		0	0	0	0
		Restricted		0	0	0	0
		GF/GP		\$751,900	\$0	\$133,500	\$0
LINE ITEM SUBTOTAL		FTEs		115.0	115.0	115.0	115.0
		Gross		\$16,084,400	\$15,332,500	\$15,466,000	\$15,030,900
		Federal		1,371,200	1,371,200	1,371,200	1,370,200
		Restricted		7,365,600	7,365,600	7,365,600	7,212,500
		GF/GP		\$7,347,600	\$6,595,700	\$6,729,200	\$6,448,200
FOREST RESOURCES DIVISION SUBTOT	AL	FTEs		319.5	319.5	319.5	319.5
		Gross		\$64,116,700	\$63,312,000	\$63,498,300	\$62,329,200
		Federal		12,538,600	12,538,600	12,538,600	12,492,500
		Private		1,054,900	1,054,900	1,054,900	1,054,900
		Restricted		42,842,000	42,789,200	42,842,000	42,002,700
		GF/GP		\$7,681,200	\$6,929,300	\$7,062,800	\$6,779,100

	D	CES					
FISCAL	Analyst: Austin Scott	t		Chang	es from Year-To-I	Date	
		Funding Source	YEAR-TO- DATE	EXECUTIVE	HOUSE	SENATE	ENACTED
GRANTS							
1. Dam Management Grant program		<b>Gross</b> GF/GP	<b>\$350,000</b> 350,000	<b>\$0</b> 0	<b>\$0</b> 0	<b>\$0</b> 0	<b>\$0</b> 0
Α.	A. (			<b>\$0</b> \$0	<b>\$0</b> \$0	<b>\$0</b> \$0	<b>\$0</b> \$0
LINE ITEM SUBTOTAL		<b>Gross</b> GF/GP		<b>\$350,000</b> \$350,000	<b>\$350,000</b> \$350,000	<b>\$350,000</b> \$350,000	<b>\$350,000</b> \$350,000
2. Deer Habitat Improvement Partnershi	p Initiative	Gross Restricted GF/GP	<b>\$200,000</b> 200,000 \$0	<b>\$0</b> 0 \$0	<b>\$0</b> 0 \$0	<b>\$0</b> 0 \$0	<b>\$0</b> 0 \$0
Α.		<b>Gross</b> Restricted GF/GP		<b>\$0</b> 0 \$0	<b>\$0</b> 0 \$0	<b>\$0</b> 0 \$0	<b>\$0</b> 0 \$0
LINE ITEM SUBTOTAL		<b>Gross</b> Restricted GF/GP		<b>\$200,000</b> 200,000 \$0	<b>\$200,000</b> 200,000 \$0	<b>\$200,000</b> 200,000 \$0	<b>\$200,000</b> 200,000 \$0
		<b>Gross</b> Federal	<b>\$400,000</b> 400,000	<b>\$0</b> 0	<b>\$0</b> 0	<b>\$0</b> 0	<b>\$0</b> 0
4. Federal - Forest Stewardship Grants	4. Federal - Forest Stewardship Grants		<b>\$2,000,000</b> 2,000,000	<b>\$0</b> 0	<b>\$0</b> 0	<b>\$0</b> 0	<b>\$0</b> 0
Α.		<b>Gross</b> Federal		<b>\$0</b> 0	<b>\$0</b> 0	<b>\$0</b> 0	<b>\$0</b> 0
LINE ITEM SUBTOTAL		<b>Gross</b> Federal		<b>\$2,000,000</b> 2,000,000	<b>\$2,000,000</b> 2,000,000	<b>\$2,000,000</b> 2,000,000	<b>\$2,000,000</b> 2,000,000

	C	DEPARTI		NATURAL	RESOUR	CES	
FISCAL	Analyst: Austin Scot	t		Chang	ges from Year-To-	Date	
AGENCY		Funding Source	YEAR-TO- DATE	EXECUTIVE	HOUSE	SENATE	ENACTED
5. Federal - Land and Water Conservation	Fund Payments	<b>Gross</b> Federal	<b>\$13,000,000</b> 13,000,000	<b>\$0</b> 0	<b>\$0</b> 0	<b>\$0</b>	<b>\$0</b> 0
Α.		<b>Gross</b> Federal		<b>\$0</b> 0	<b>\$0</b>	<b>\$0</b> 0	<b>\$0</b> 0
LINE ITEM SUBTOTAL		Gross	oss	\$13,000,000	\$13,000,000	\$13,000,000	\$13,000,000
6. Federal - Rural Community Fire Protect	ion	Federal Gross	\$400,000	13,000,000 <b>\$0</b>	13,000,000 <b>\$0</b>	13,000,000 <b>\$0</b>	13,000,000
		Federal	400,000	0	0	0	0
Α.		<b>Gross</b> Federal		<b>\$0</b> 0	<b>\$0</b> 0	<b>\$0</b> 0	<b>\$0</b> 0
LINE ITEM SUBTOTAL		<b>Gross</b> Federal		<b>\$400,000</b> 400,000	<b>\$400,000</b> 400,000	<b>\$400,000</b> 400,000	<b>\$400,000</b> 400,000
7. Federal - Urban Forestry Grants		<b>Gross</b> Federal Private	<b>\$900,000</b> 800,000 100,000	<b>\$0</b> 0 0	<b>\$0</b> 0 0	<b>\$0</b> 0 0	<b>\$0</b> 0 0
Α.		<b>Gross</b> Federal		<b>\$0</b> 0	<b>\$0</b> 0	<b>\$0</b> 0	<b>\$0</b> 0
LINE ITEM SUBTOTAL		<b>Gross</b> Federal Private		<b>\$900,000</b> 800,000 100,000	<b>\$900,000</b> 800,000 100,000	<b>\$900,000</b> 800,000 100,000	<b>\$900,000</b> 800,000 100,000
8. Fisheries Habitat Improvement Grants		Gross Restricted	<b>\$1,250,000</b> 1,250,000	<b>\$0</b> 0	<b>\$0</b> 0	<b>\$0</b> O	<b>\$0</b> 0
Α.		Gross Restricted		<b>\$0</b> 0	<b>\$0</b> 0	<b>\$0</b> 0	<b>\$0</b> 0
LINE ITEM SUBTOTAL		Gross Restricted		<b>\$1,250,000</b> \$1,250,000	<b>\$1,250,000</b> \$1,250,000	<b>\$1,250,000</b> 1,250,000	<b>\$1,250,000</b> \$1,250,000

	D	EPARTM	IENT OF	NATURAL	RESOUR	CES	
FISCAL	Analyst: Austin Scott			Changes from Year-To-Date			
AGENCY		Funding Source	YEAR-TO- DATE	EXECUTIVE	HOUSE	SENATE	ENACTED
9. Grants to Communities - Federal Oil, Gas,	and Timber Payments	<b>Gross</b> Federal	<b>\$3,450,000</b> 3,450,000	<b>\$0</b> 0	<b>\$0</b> 0	<b>\$0</b> 0	<b>\$0</b> 0
Α.							
10. Grants to Counties - Marine Safety		<b>Gross</b> Federal	<b>\$3,074,700</b> 1,667,400	<b>\$0</b> 0	<b>\$0</b> 0	<b>\$0</b> 0	<b>\$0</b> 0
		Restricted	\$1,407,300	0	0	0	0
А.		<b>Gross</b> Federal Restricted		<b>\$0</b> 0 0	<b>\$0</b> 0 0	<b>\$0</b> 0 0	<b>\$0</b> 0 0
LINE ITEM SUBTOTAL		<b>Gross</b> Federal Restricted		<b>\$3,074,700</b> 1,667,400 \$1,407,300	<b>\$3,074,700</b> 1,667,400 \$1,407,300	<b>\$3,074,700</b> 1,667,400 1,407,300	<b>\$3,074,700</b> 1,667,400 \$1,407,300
11. National Recreational Trails		<b>Gross</b> Federal	<b>\$3,904,200</b> 3,904,200	<b>\$3,100</b> 3,100	<b>\$3,100</b> 3,100	<b>\$3,100</b> 3,100	<b>\$0</b> 0
A. Economics		<b>Gross</b> Federal		<b>\$3,100</b> 3,100	<b>\$3,100</b> 3,100	<b>\$3,100</b> 3,100	<b>\$0</b> 0
LINE ITEM SUBTOTAL		<b>Gross</b> Federal		<b>\$3,907,300</b> 3,907,300	<b>\$3,907,300</b> 3,907,300	<b>\$3,907,300</b> 3,907,300	<b>\$3,904,200</b> 3,904,200
12. Non-Motorized Trail Development and	Maintenance Grants	<b>Gross</b> GF/GP	<b>\$200,000</b> 200,000	<b>\$0</b> 0	<b>\$0</b> 0	<b>\$0</b> 0	<b>\$0</b> 0
Α.		<b>Gross</b> GF/GP		<b>\$0</b> 0	<b>\$0</b> 0	<b>\$0</b> 0	<b>\$0</b> 0
LINE ITEM SUBTOTAL		<b>Gross</b> GF/GP		<b>\$200,000</b> 200,000	<b>\$200,000</b> 200,000	<b>\$200,000</b> 200,000	<b>\$200,000</b> 200,000

	D	EPARTM	IENT OF	NATURAL	RESOUR	CES	
	Analyst: Austin Scot	t		Chang	ges from Year-To-	Date	
AGENCY		Funding Source	YEAR-TO- DATE	EXECUTIVE	HOUSE	SENATE	ENACTED
13. Off-road Vehicle Safety Training Grants		Gross Restricted	<b>\$60,000</b> 60,000	<b>\$0</b> 0	<b>\$0</b> 0	<b>\$0</b> 0	<b>\$0</b> 0
А.		Gross Restricted		<b>\$0</b> 0	<b>\$0</b> 0	<b>\$0</b> 0	<b>\$0</b> 0
LINE ITEM SUBTOTAL				<b>\$60,000</b> 60,000	<b>\$60,000</b> 60,000	<b>\$60,000</b> 60,000	<b>\$60,000</b> 60,000
14. Off-road Vehicle Trail Improvement Grar	ts	Gross Restricted	<b>\$5,388,800</b> 5,388,800	<b>\$1,026,700</b> 1,026,700	<b>\$0</b> 0	<b>\$1,026,700</b> 1,026,700	<b>\$0</b> 0
Α.		<b>Gross</b> Restricted		<b>\$0</b> O	<b>\$0</b> O	<b>\$0</b> 0	<b>\$0</b> 0
B. Increase: Executive increases restricter improvements & law enforcement across	• • • •	Gross Restricted		<b>\$1,026,700</b> 1,026,700	<b>\$0</b> 0	<b>\$1,026,700</b> 1,026,700	<b>\$0</b> 0
LINE ITEM SUBTOTAL		Gross Restricted		<b>\$6,415,500</b> 6,415,500	<b>\$5,388,800</b> 5,388,800	<b>\$6,415,500</b> 6,415,500	<b>\$5,388,800</b> 5,388,800
15. Recreation Improvement Fund Grants		Gross Restricted	<b>\$916,200</b> 916,200	<b>\$600</b> 600	<b>\$600</b> 600	<b>\$600</b> 600	<b>\$0</b> 0
A. Economics		<b>Gross</b> Restricted		<b>\$600</b> 600	<b>\$600</b> 600	<b>\$600</b> 600	<b>\$0</b> 0
LINE ITEM SUBTOTAL		Gross Restricted		<b>\$916,800</b> 916,800	<b>\$916,800</b> 916,800	<b>\$916,800</b> 916,800	<b>\$916,200</b> 916,200
16. Recreation Passport Local Grants		Gross Restricted	<b>\$2,000,000</b> 2,000,000	<b>\$0</b> 0	<b>\$0</b> 0	<b>\$0</b> 0	<b>\$0</b> 0
Α.		Gross Restricted		<b>\$0</b> O	<b>\$0</b> O	<b>\$0</b> 0	<b>\$0</b> 0
LINE ITEM SUBTOTAL		Gross Restricted		<b>\$2,000,000</b> 2,000,000	<b>\$2,000,000</b> 2,000,000	<b>\$2,000,000</b> 2,000,000	<b>\$2,000,000</b> 2,000,000

	D	EPARTM		NATURAL	RESOUR	CES	
FISCAL	Analyst: Austin Scott			Chang	jes from Year-To-I	Date	
AGENCY		Funding Source	YEAR-TO- DATE	EXECUTIVE	HOUSE	SENATE	ENACTED
17. Snowmobile Law Enforcement Grants		Gross Restricted	<b>\$380,100</b> 380,100	<b>\$0</b> 0	<b>\$0</b> 0	<b>\$0</b> 0	<b>\$0</b> 0
А.		<b>Gross</b> Restricted		<b>\$0</b> 0	<b>\$0</b> 0	<b>\$0</b> O	<b>\$0</b> 0
LINE ITEM SUBTOTAL		Gross Restricted		<b>\$380,100</b> 380,100	<b>\$380,100</b> 380,100	<b>\$380,100</b> 380,100	<b>\$380,100</b> 380,100
18. Snowmobile Local Grants Program		Gross Restricted	<b>\$8,090,400</b> 8,090,400	<b>\$0</b> 0	<b>\$0</b> 0	<b>\$0</b> 0	<b>\$0</b> 0
Α.		<b>Gross</b> Restricted		<b>\$0</b> 0	<b>\$0</b> 0	<b>\$0</b> 0	<b>\$0</b> 0
LINE ITEM SUBTOTAL		Gross Restricted		<b>\$8,090,400</b> 8,090,400	<b>\$8,090,400</b> 8,090,400	<b>\$8,090,400</b> 8,090,400	<b>\$8,090,400</b> 8,090,400
19. Trail Easements		Gross Restricted	<b>\$2,200,000</b> 2,200,000	<b>\$0</b> 0	<b>\$0</b> 0	<b>\$0</b> 0	<b>\$0</b> 0
Α.		<b>Gross</b> Restricted		<b>\$0</b> 0	<b>\$0</b> 0	<b>\$0</b> O	<b>\$0</b> 0
LINE ITEM SUBTOTAL		Gross Restricted		<b>\$2,200,000</b> 2,200,000	<b>\$2,200,000</b> 2,200,000	<b>\$2,200,000</b> 2,200,000	<b>\$2,200,000</b> 2,200,000
20. Wildlife Habitat Improvement Grants		Gross Restricted	<b>\$1,502,500</b> 1,502,500	<b>\$0</b> 0	<b>\$0</b> 0	<b>\$0</b> 0	<b>\$0</b> 0
Α.		<b>Gross</b> Restricted		<b>\$0</b> 0	<b>\$0</b> 0	<b>\$0</b> O	<b>\$0</b> 0
LINE ITEM SUBTOTAL		Gross Restricted		<b>\$1,502,500</b> 1,502,500	<b>\$1,502,500</b> 1,502,500	<b>\$1,502,500</b> 1,502,500	<b>\$1,502,500</b> 1,502,500
GRANTS SUBTOTAL		<b>Gross</b> Federal Private		<b>\$50,697,300</b> 25,624,700 100,000	<b>\$49,670,600</b> 25,624,700 100,000	<b>\$50,697,300</b> 25,624,700 100,000	<b>\$49,666,900</b> 25,621,600 100,000

	DEPARTMENT OF NATURAL RESOURCES								
FISCAL	Analyst: Austin Scot	t		Chanç	ges from Year-To-	Date			
AGENCY		Funding Source	YEAR-TO- DATE	EXECUTIVE	HOUSE	SENATE	ENACTED		
		Restricted GF/GP		24,422,600 \$550,000	23,395,900 \$550,000	24,422,600 \$550,000	23,395,300 \$550,000		
INFORMATION TECHNOLOGY									
1. Information Technology Services and P	rojects	Gross Restricted GF/GP	<b>\$10,375,000</b> \$9,164,900 \$1,210,100	<b>\$187,500</b> 165,300 \$22,200	<b>\$161,900</b> 139,700 \$22,200	<b>\$187,500</b> 165,300 \$22,200	<b>\$0</b> 0 \$0		
A. Economics		<b>Gross</b> Restricted GF/GP		<b>\$161,900</b> 139,700 \$22,200	<b>\$139,700</b> 139,700 \$22,200	<b>\$139,700</b> 139,700 \$22,200	<b>\$0</b> 0 \$0		
	B. Increase: Executive increases restricted funding to support trail improvements & law enforcement across the ORV system.			<b>\$5,500</b> 5,500 \$0	<b>\$0</b> 0 \$0	<b>\$5,500</b> 5,500 \$0	<b>\$0</b> 0 \$0		
C. Increase: Executive adds funding for p employees.	bay increases to short-term	<b>Gross</b> Restricted GF/GP		<b>\$3,100</b> 3,100 \$0	<b>\$0</b> 0 \$0	<b>\$3,100</b> 3,100 \$0	<b>\$0</b> 0 \$0		
D. Increase: Executive adds funding for p Recreation Division employees.	bay increases to Parks &	<b>Gross</b> Restricted GF/GP		<b>\$17,000</b> 17,000 \$0	<b>\$0</b> 0 \$0	<b>\$17,000</b> 17,000 \$0	<b>\$0</b> 0 \$0		
E.		<b>Gross</b> Restricted GF/GP		<b>\$0</b> 0 \$0	<b>\$0</b> 0 \$0	<b>\$0</b> 0 \$0	<b>\$0</b> 0 \$0		
INFORMATION TECHNOLOGY SUBTOTAL		Gross Restricted GF/GP		<b>\$10,562,500</b> 9,330,200 \$1,232,300	<b>\$10,536,900</b> 9,304,600 \$1,232,300	<b>\$10,562,500</b> 9,330,200 \$1,232,300	<b>\$10,375,000</b> 9,164,900 \$1,210,100		

	NATURAL	RESOUR	CES				
FISCAL	Analyst: Austin Sco	stin Scott		Chang	ges from Year-To-	Date	
		Funding Source	YEAR-TO- DATE	EXECUTIVE	HOUSE	SENATE	ENACTED
CAPITAL OUTLAY							
(A.) RECREATIONAL LANDS AND INFRA							
1. State Game and Wildlife Area Infrast	ructure	Gross	\$0	\$1,400,000	\$1,400,000	\$1,400,000	\$0
		Federal	0	1,050,000	1,050,000	1,050,000	(
		Restricted	0	350,000	350,000	350,000	(
A. Increase: Executive adds funding f	or facility improvements and	Gross		\$1,400,000	\$1,400,000	\$1,400,000	\$
wildlife restoration projects at state		Federal		1,050,000	1,050,000	1,050,000	. (
		Restricted		350,000	350,000	350,000	C
Line Item Subtotal		Gross		\$1,400,000	\$1,400,000	\$1,400,000	\$0
		Federal		1,050,000	1,050,000	1,050,000	φu C
		Restricted		350,000	350,000	350,000	C
				000,000	000,000	000,000	
2. State Parks Repair and Maintenance		Gross	\$16,100,000	\$3,100,000	\$3,100,000	\$3,100,000	\$0
		Restricted	14,600,000	3,100,000	3,100,000	3,100,000	C
		GF/GP	\$1,500,000	\$0	\$0	\$0	\$0
A. Increase: Executive adds funding f	or facility maintenance and	Gross		\$3,100,000	\$3,100,000	\$3,100,000	\$0
infrastructure projects at state harb	-	Restricted		3,100,000	3,100,000	3,100,000	(
	0	GF/GP		\$0	\$0	\$0	\$C
Line Item Subtotal		Gross		\$19,200,000	\$19,200,000	\$19,200,000	\$16,100,000
		Restricted		17,700,000	17,700,000	17,700,000	14,600,000
		GF/GP		\$1,500,000	\$1,500,000	\$1,500,000	\$1,500,000
3. Wetlands Restoration, Enhancement	and Acquisition	Gross	\$0	\$1,000,000	\$1,000,000	\$1,000,000	\$0
	,	Restricted	0	1,000,000	1,000,000	1,000,000	C
				• · · · · · · · · ·	• · · · · · · · · · · · · · · · · · · ·		•
A. Increase: Executive adds funding t	o facilitate access for public	Gross		\$1,000,000	\$1,000,000	\$1,000,000	\$0
recreation in wetland areas.		Restricted		1,000,000	1,000,000	1,000,000	U
Line Item Subtotal		Gross		\$1,000,000	\$1,000,000	\$1,000,000	\$0
		Restricted		1,000,000	1,000,000	1,000,000	0
RECREATIONAL LANDS AND INFRASTR	UCTURE SUBTOTAL	Gross	+	\$21,600,000	\$21,600,000	\$21,600,000	\$16,100,000
		Federal		1,050,000	1,050,000	1,050,000	C
		Restricted		19,050,000	19,050,000	19,050,000	14,600,000
		GF/GP		\$1,500,000	\$1,500,000	\$1,500,000	\$1,500,000

	D	DEPARTMENT OF NATURAL RESOURCES						
	Analyst: Austin Scott			Chan	ges from Year-To	-Date		
AGENCY		Funding Source	YEAR-TO- DATE	EXECUTIVE	HOUSE	SENATE	ENACTED	

House	D	EPARTN	IENT OF	NATURAL	RESOUR	CES	
FISCAL Analyst: Austin Scot				Chan	ges from Year-To-	Date	
AGENCY		Funding Source	YEAR-TO- DATE	EXECUTIVE	HOUSE	SENATE	ENACTED
(B.) WATERWAYS BOATING PROGRAM							
1. Various Projects		Gross	\$11,075,000	\$1,400,000	\$1,400,000	\$1,400,000	\$0
		Federal	1,075,000	400,000	400,000	400,000	0
On-going appropriations:		Restricted	10,000,000	1,000,000	1,000,000	1,000,000	0
Local boating infrastructure maintenance & i		GF/GP	\$0	\$0	\$0	\$0	\$0
State boating infrastructure maintenance (fee	deral & waterways)						
A. Increase: Executive adds funding for fac	cility maintenance and	Gross		\$1,400,000	\$1,400,000	\$1,400,000	\$0
infrastructure projects at state harbors an	-	Federal		400,000	400,000	400,000	0
and for facility maintenance and infrastru		Restricted		1,000,000	1,000,000	1,000,000	0
accessible local harbors and boating acc	ess sites.	GF/GP		\$0	\$0	\$0	\$0
WATERWAYS BOATING PROGRAM SUBTOT	AL	Gross		\$12,475,000	\$12,475,000	\$12,475,000	\$11,075,000
		Federal		\$1,475,000	\$1,475,000	\$1,475,000	\$1,075,000
		Restricted		\$11,000,000	\$11,000,000	\$11,000,000	\$10,000,000
		GF/GP		\$0	\$0	\$0	\$0
				<u> </u>	<u> </u>	<u> </u>	<b>407 (75 000</b>
CAPITAL OUTLAY SUBTOTAL		Gross		\$34,075,000	\$34,075,000	\$34,075,000	\$27,175,000
		Federal		2,525,000	2,525,000	2,525,000	1,075,000
		Restricted		30,050,000	30,050,000	30,050,000	24,600,000
		GF/GP		\$1,500,000	\$1,500,000	\$1,500,000	\$1,500,000

		DEPARTM	IENT OF	NATURAL	RESOUR	CES	
FISCAL	Analyst: Austin Scot	tt		Changes from Year-To-Date			
AGENCY		Funding Source	YEAR-TO- DATE	EXECUTIVE	HOUSE	SENATE	ENACTED
ONE-TIME BASIS APPROPRIATIONS		FTEs <b>Gross</b>	0.0 <b>\$8,495,800</b>	0.0 <b>\$40,410,900</b>	0.0 <b>(\$4,945,800)</b>	0.0 <b>\$33,221,600</b>	0.0 <b>\$0</b>
		Federal	<b>\$0,435,000</b> 0	φ <b>+0,+10,300</b> 0	(\$ <b>4</b> , <b>34</b> 5, <b>000</b> ) 0	<b>\$55,221,000</b>	<b>40</b> 0
		Private	0	0	0	0	0
		Restricted	6,000,000	(4,450,000)		(4,450,000)	0
		GF/GP	\$2,495,800	\$44,860,900	(\$495,800)	\$37,671,600	\$0
A. Fish Hatchery Energy Efficiencies		Gross		(\$1,995,800)	(\$1,995,800)	(\$1,995,800)	\$0
FY 2021-22		GF/GP		(\$1,995,800)		(\$1,995,800)	\$0
B. Chronic Wasting Disease Testing		Gross		(\$500,000)	\$500,000	\$0	\$0
FY 2021-22		GF/GP		(\$500,000)	\$500,000	\$0	\$0
C. Kalamazoo River watershed improver	ments - canital outlav	Gross		(\$6,000,000)	(\$6,000,000)	(\$6,000,000)	\$0
FY 2021-22		Restricted		(6,000,000)	(6,000,000)	(6,000,000)	0
D. Archives of Michigan Digitization		Gross		\$485,000	\$0	\$133,400	\$0
FY 2022-23		GF/GP		485,000	0	133,400	0
E. Equipment Lifecycle Replacement		Gross		\$12,421,700	\$1,550,000	\$1,683,500	\$0
FY 2022-23		Restricted		1,550,000	1,550,000	1,550,000	Ψ <b>Ο</b>   Ο
		GF/GP		\$10,871,700	\$0	\$133,500	\$0
F. Great Lakes Research Vessel		Gross		\$4,000,000	\$0	\$4,000,000	\$0
FY 2022-23		GF/GP		4,000,000	0	4,000,000	0
G. Mass Timber Facility Newberry Custo	mer Service Center	Gross		\$2,000,000	\$0	\$133,500	\$0
FY 2022-23		GF/GP		\$2,000,000	\$0	\$133,500	\$0
H. State Fish Hatchery Upgrades and Im	provements	Gross		\$30,000,000	\$0	\$133,500	\$0
FY 2022-23	provolitonto	GF/GP		\$30,000,000	\$0 \$0	\$133,500	\$0 \$0
I. Body cameras for conservation office	ALC .	Gross		\$0	\$1,000,000	\$0	\$0
FY 2022-23		GF/GP		<b>\$0</b> \$0	\$1,000,000	\$0 \$0	\$0 \$0
				<b>\$</b> 0	<b>*</b> •	<b>*</b> ~~ ~~ ~~ ~~ ~~ ~	
J. Mackinac Island State Park Infrastruc FY 2022-23	ture and Maintenance	Gross GF/GP		<b>\$0</b> \$0	<b>\$0</b> \$0	<b>\$35,000,000</b> \$35,000,000	<b>\$0</b> \$0
				ΦŪ	ΨΟ	ψ00,000,000	ΨΟ
K. Michigan State Park Endowment Fun	d	Gross		\$0	\$0	\$133,500	\$0

House	D	DEPARTMENT OF NATURAL RESOURCES							
	Analyst: Austin Scott	Analyst: Austin Scott Changes from Year-To-Date				-Date			
AGENCY		Funding Source	YEAR-TO- DATE	EXECUTIVE	HOUSE	SENATE	ENACTED		
FY 2022-23		GF/GP		\$0	\$0	\$133,500	\$0		

House	D	EPART	IENT OF	NATURAL	RESOUR	CES	
FISCAL	Analyst: Austin Scott	t		Chan	ges from Year-To-	Date	
AGENCY		Funding Source	YEAR-TO- DATE	EXECUTIVE	HOUSE	SENATE	ENACTED
<b>ONE-TIME BASIS APPROPRIATIONS SUBTO</b>	TAL	FTEs		0.0	0.0	0.0	0.0
		Gross		\$48,906,700	\$3,550,000	\$41,717,400	\$8,495,800
		Federal		0	0	0	0
		Private		0	0	0	0
		Restricted		1,550,000	1,550,000	1,550,000	6,000,000
		GF/GP		\$47,356,700	\$2,000,000	\$40,167,400	\$2,495,800
DEPARTMENT TOTAL		FTEs		2,418.8	2,360.9	2,360.9	2,360.9
		Gross		\$534,152,200	\$473,558,000	\$524,890,800	\$464,341,400
		IDG		203,100	203,100	203,100	203,100
		Federal		93,630,000	93,499,900	93,630,000	91,291,300
		Private		7,039,200	7,039,200	7,039,200	7,039,200
		Restricted		337,504,200	324,735,900	337,504,200	317,195,300
		GF/GP		\$95,775,700	\$48,079,900	\$86,514,300	\$48,612,500


FI\$	
•	- AGENCI

		Next fiscal year			
	Current fiscal year	EXECUTIVE	HOUSE	SENATE	ENACTED
GENERAL SECTIONS		Updates years & totals	Updates years & totals	Updates years & totals	
Total State Spending Governments	and Grants to Local				
Sec. 201. Pursuant to sect state constitution of 1963, i state resources under pa ending September 30, 2022 state spending from state local units of government f September 30, 2022 is	total state spending from rt 1 for the fiscal year 2 is \$365,807,800.00 and resources to be paid to				
\$10,491,100.00. The iter identifies appropriations for local units of government v	rom which spending to				
DEPARTMENT OF NATU	RAL RESOURCES				
Dam management grants . Fisheries habitat improvem Grants	nent				

	DEPARTMENT OF NATURAL RESOURCES – Boilerplate								
		Next fiscal year							
	Current fiscal year	EXECUTIVE	HOUSE	SENATE	ENACTED				
Appropriations Subject Budget Act	to Management and	No change	No change	No change					
Sec. 202. The appropriatio part and part 1 are subject budget act, 1984 PA 431, N	to the management and								
Acronyms Definitions		No change	No change	No change					
Sec. 203. As used in this p (a) "Department" means t resources. (b) "Director" means the dir (c) "FTE" means full-time e (d) "IDG" means interdepar	he department of natural rector of the department. quated.								
Internet Availability of Re Sec. 204. The department fulfill the reporting require requirement shall include tra- email to the recipients ider requirement, or it shall inclu- on an internet site	shall use the internet to ments of this part. This ansmission of reports via ntified for each reporting	No change	No change	Sec. 204. The departments and agencies receiving appropriations in part 1 shall use the internet to fulfill the reporting requirements of this part. This requirement shall include transmission of reports via email to the recipients identified for each reporting requirement, or it shall include placement of reports on an internet site.					

FISCAL
--------

	Next fiscal year			
Current fiscal year	EXECUTIVE	HOUSE	SENATE	ENACTED
ds and Services	No change	No change	No change	
ermissible under section ad budget act, 1984 PA e following apply to funds used for the purchase of or both, if competitively quality American goods ailable. en to goods or services, provided by Michigan apetitively priced and of en to goods or services, ctured or provided by hed and operated by poetitively priced and of				
st State Employees shall not take disciplinary ee of the department or the state classified civil yee communicates with a house or his or her staff, archibited by law and the	Deleted	No change	No change	
	ds and Services rmissible under section ad budget act, 1984 PA following apply to funds used for the purchase of or both, if competitively quality American goods allable. en to goods or services, provided by Michigan apetitively priced and of en to goods or services, ctured or provided by hed and operated by betitively priced and of st State Employees shall not take disciplinary ee of the department or the state classified civil yee communicates with a nouse or his or her staff,	ds and Services       No change         rmissible under section ad budget act, 1984 PA following apply to funds       No change         used for the purchase of or both, if competitively quality American goods ailable.       No change         en to goods or services, provided by Michigan upetitively priced and of       No change         en to goods or services, ctured or provided by hed and operated by petitively priced and of       Deleted         st State Employees       Deleted         shall not take disciplinary ee of the department or the state classified civil yee communicates with a nouse or his or her staff,       Deleted	Current fiscal year     EXECUTIVE     HOUSE       ds and Services     No change     No change       rmissible under section db budget act, 1984 PA following apply to funds     No change     No change       used for the purchase of or both, if competitively quality American goods ailable.     Image: Competitively quality American goods ailable.     Image: Competitively provided by Michigan upetitively priced and of       en to goods or services, provided by Michigan upetitively priced and of     Image: Competitively provided by Michigan     Image: Competitively provided by Michigan       set State Employees     Deleted     No change       shall not take disciplinary ee of the department or the state classified civil yee communicates with a nouse or his or her staff,     Deleted	Current fiscal yearEXECUTIVEHOUSESENATEds and ServicesNo changeNo changeNo changeNo changermissible under section d budget act, 1984 PA following apply to fundsNo changeNo changeNo changeused for the purchase of or both, if competitively quality American goods ailable. en to goods or services, provided by Michigan petitively priced and ofNo changeNo changest State EmployeesDeletedNo changeNo changeNo change



		Next fiscal year			
	Current fiscal year	EXECUTIVE	HOUSE	SENATE	ENACTED
Out-of-State Travel Repo Sec. 207. The department out-of-state travel expense 1 of each year. The travel i all travel by classified and outside this state in the imm year that was funded in wil appropriated in the departm shall be submitted to t appropriations committees fiscal agencies, and the st report shall include the foll (a) The dates of each trave (b) The total transportation each travel occurrence, in funded with state generate revenues, the proportion restricted revenues, the federal revenues.	shall prepare a report on es not later than January report shall be a listing of unclassified employees nediately preceding fiscal nole or in part with funds nent's budget. The report he senate and house at budget director. The powing information: el occurrence. on and related costs of ncluding the proportion al fund/general purpose on funded with state proportion funded with	No change	No change	<ul> <li>Sec. 207. Consistent with section 217 of the management and budget act, 1984 PA 431, MCL 18.1217, the department receiving appropriations in part 1 shall prepare a report on out-of-state travel expenses not later than January 1 of each year. The travel report shall be a listing of all travel by classified and unclassified employees outside this state in the immediately preceding fiscal year that was funded in whole or in part with funds appropriated in the department's budget. The report shall be submitted to the senate and house appropriations committees, the senate and house fiscal agencies, and the state budget director. The report shall include the following information:</li> <li>(a) The dates of each travel occurrence.</li> <li>(b) The total transportation and related costs of each travel occurrence, including the proportion funded with state restricted revenues, the proportion funded with federal revenues, and the proportion funded with other revenues.</li> </ul>	

	DEPARTMENT OF NATI	URAL RESOURCES – Boilerplat	e			
		Next fiscal year				
	Current fiscal year	EXECUTIVE	HOUSE	SENATE	ENACTED	
Legal Services Sec. 208. Funds appropriat used by the department to legal services that are the attorney general. This proh legal services for bonding outside services that authorizes.	hire a person to provide ne responsibility of the ibition does not apply to activities and for those	No change	No change	<b>Sec. 208.</b> Funds appropriated in part 1 may be used by a principal executive department, state agency, or authority to hire a person to provide legal services that the attorney general has the responsibility or the discretion to provide. A principal executive department, state agency, or authority may request reimbursement from the office of the attorney general for costs incurred for the purposes of hiring outside counsel to provide legal services.		
<i>GF/GP Lapse</i> Sec. 209. Not later than N budget office shall prepare that provides for estimate fund/general purpose appr close of the prior fiscal summarize the projecte fund/general purpose appro departmental program or pr shall be transmitted to the o house appropriations comr and house fiscal agencies.	e and transmit a report es of the total general ropriation lapses at the year. This report shall ed year-end general opriation lapses by major rogram areas. The report chairs of the senate and	Sec. 209. Not later than December 31, the state budget office shall prepare and transmit a report that provides for estimates of the total general fund/general purpose appropriation lapses at the close of the prior fiscal year. This report shall summarize the projected year-end general fund/general purpose appropriation lapses by major departmental program or program areas. The report shall be transmitted to the chairpersons of the senate and house appropriations committees and the senate and house fiscal agencies.	No change	Concur with Executive		

	DEPARTMENT OF NAT	URAL RESOURCES – Boilerplat	e				
		Next fiscal year					
	Current fiscal year	EXECUTIVE	HOUSE	SENATE	ENACTED		
Contingency Fund Trans Sec. 210. In addition to th part 1, there is appropria exceed \$5,000,000.00 contingency authorization available for expenditure transferred to another lin section 393(2) of the mana 1984 PA 431, MCL 18.139	ne funds appropriated in ated an amount not to for state restricted . These funds are not until they have been e item in part 1 under agement and budget act,	Sec. 210. (1) In addition to the funds appropriated in part 1, there is appropriated an amount not to exceed \$3,000,000.00 for federal contingency funds. These funds are not available for expenditure until they have been transferred to another line item in this article under section 393(2) of the management and budget act, 1984 PA 431, MCL 18.1393. (2) In addition to the funds appropriated an amount not to exceed \$10,000,000.00 for state restricted contingency funds. These funds are not available for expenditure until they have been transferred to another line item in this article under section 393(2) of the management and budget act, 1984 PA 431, MCL 18.1393. (3) In addition to the funds appropriated in part 1, there is appropriated in part 1, there is appropriated an amount not to exceed \$1,000,000.00 for state restricted contingency funds. These funds are not available for expenditure until they have been transferred to another line item in this article under section 393(2) of the management and budget act, 1984 PA 431, MCL 18.1393. These funds are not available for expenditure until they have been transferred to another line item in this article under section 393(2) of the management and budget act, 1984 PA 431, MCL 18.1393.	No change	Deleted			


FISCAL AGENCY
------------------

		Next fiscal year			
	Current fiscal year	EXECUTIVE	HOUSE	SENATE	ENACTED
Expenditure Posting on I Sec. 211. The department department of technolog budget to maintain a search by the public at no cost t limited to, all of the followin (a) Fiscal year-to-date expe (b) Fiscal year-to-date expe (b) Fiscal year-to-date pro- vendor, including the vend payment amount, and payr (d) The number of active de job classification. (e) Job specifications and w	shall cooperate with the gy, management, and hable website accessible hat includes, but is not g for the department: enditures by category. the expenditures by ayments to a selected or name, payment date, nent description. epartment employees by	<ul> <li>Sec. 211. From the funds appropriated in part 1, the department shall provide to the department of technology, management and budget information sufficient to maintain a searchable website accessible by the public at no cost that includes, but is not limited to, all of the following for each department or agency: <ul> <li>(a) Fiscal year-to-date expenditures by category.</li> <li>(b) Fiscal year-to-date expenditures by appropriation unit.</li> <li>(c) Fiscal year-to-date payments to a selected vendor, including the vendor name, payment date, payment description.</li> <li>(d) The number of active department employees by job classification.</li> <li>(e) Job specifications and wage rates.</li> </ul> </li> </ul>	No change	Concur with Executive	

	DEPARTMENT OF NATU	IRAL RESOURCES – Boilerplate				
		Next fiscal year				
	Current fiscal year	EXECUTIVE	HOUSE	SENATE	ENACTED	
Restricted Fund Revent Fund Balances Sec. 212. Within 14 days executive budget recomme shall cooperate with the provide the chairpersons o appropriations committees, senate and house appropria natural resources, and the agencies with an annual re restricted fund balances, projected revenues, and expenditures for the prior 2	after the release of the indation, the department state budget office to if the senate and house the chairpersons of the ations subcommittees on senate and house fiscal eport on estimated state state restricted fund state restricted fund	Sec. 212. Within 14 days after the release of the executive budget recommendation, the department shall provide to the state budget office information sufficient to provide the senate and house appropriations chairs, the senate and house appropriations subcommittees chairs, and the senate and house fiscal agencies with an annual report on estimated state restricted fund balances, state restricted fund projected revenues, and state restricted fund expenditures for the fiscal years ending September 30, 2022 and September 30, 2023.	No change	Concur with Executive		
Website Scorecard Sec. 213. The department		No change	No change	No change		
publicly accessible we scorecard that identifies, updates key metrics that a improve the department's p	tracks, and regularly are used to monitor and					
Identification of Legacy C	Costs	Updates totals	Updates totals	Updates totals		
<b>Sec. 214.</b> Total authorized sources under part 1 for le year ending September 30 \$43,528,600.00. From this appropriations for pensionestimated at \$24,387,1 appropriations for retiree h are estimated at \$19,141,50	gacy costs for the fiscal , 2022 are estimated at s amount, total agency related legacy costs are 00.00. Total agency realth care legacy costs					

	Next fiscal year			
Current fiscal year	EXECUTIVE	HOUSE	SENATE	ENACTED
Businesses in Economically Deprived or Depressed Communities	No change	No change	Deleted	
<b>Sec. 215.</b> To the extent permissible under the management and budget act, 1984 PA 431, MCL 18.1101 to 18.1594, the director shall take all reasonable steps to ensure businesses in deprived and depressed communities compete for and perform contracts to provide services or supplies, or both. The director shall strongly encourage firms with which the department contracts to subcontract with certified businesses in depressed and deprived communities for services, supplies, or both.				
FTE Vacancies and Remote Work Report	Deleted	Updates year	Updates year	
<ul> <li>Sec. 216. (1) On a quarterly basis, the department shall report to the senate and house appropriations committees on natural resources, and the senate and house fiscal agencies the following information:</li> <li>(a) The number of FTEs in pay status by type of staff and civil service classification.</li> <li>(b) A comparison by line item of the number of FTEs authorized from funds appropriated in part 1 to the actual number of FTEs employed by the department at the end of the reporting period.</li> <li>(2) By March 1 of the current fiscal year, the department shall report to the senate and house appropriations subcommittees on natural resources, and the senate and house fiscal agencies the following information:</li> <li>(a) Number of employees that were engaged in remote work in 2021.</li> <li>(b) Number of employees authorized to work remotely and the actual number of those working remotely in the current reporting period.</li> <li>(c) Estimated net cost savings achieved by remote work.</li> <li>(d) Reduced use of office space associated with remote work.</li> </ul>				

	DEPARTMENT OF NATU	JRAL RESOURCES – Boilerplat	e				
		Next fiscal year					
	Current fiscal year	EXECUTIVE	HOUSE	SENATE	ENACTED		
Expending Available Wor	k Project Authorization	Deleted – unenforceable	No change	No change			
<b>Sec. 217.</b> Appropriations in part 1 shall, to the extent possible for the department, not be expended until all existing work project authorization available for the same purpose is exhausted.							
State Administrative Boa	rd Transfers	Deleted – unenforceable	No change	No change			
<b>Sec. 218.</b> If the state administrative board, acting under section 3 of 1921 PA 2, MCL 17.3, transfers funds from an amount appropriated under part 1, the legislature may, by a concurrent resolution adopted by a majority of the members elected to and serving in each house, intertransfer funds within part 1 for the particular department, board, commission, officer, or institution.							
Receipt and Retention of	Reports	Deleted	No change	Deleted			
<b>Sec. 219.</b> The departments and agencies receiving appropriations in part 1 shall receive and retain copies of all reports funded from appropriations in part 1. Federal and state guidelines for short-term and long-term retention of records shall be followed. The department may electronically retain copies of reports unless otherwise required by federal and state guidelines.							
Report on Policy Chang Public Acts Affecting Dep		Deleted	No change	Deleted			
<b>Sec. 220.</b> The department shall report no later than April 1 on each specific policy change made to implement a public act affecting the department that took effect during the prior calendar year to the senate and house appropriations committees, the senate and house subcommittees on natural resources, the joint committee on administrative rules, and the senate and house fiscal agencies.							



		Next fiscal year	year				
	Current fiscal year	EXECUTIVE	HOUSE	SENATE	ENACTED		
Severance Reporting		Deleted	Updates years	Updates years			
compensation that is both termination of employmer wages or benefits earn	I of the following: Ind senate appropriations d senate fiscal agencies, icy offices, and the state t of severance pay for a ty director, or other high- al not later than 14 days nent with the director or e of the director or official nce pay must be included his subdivision. et site that posts any s of 6 weeks of wages, on held by the former eiving severance pay. to the house and senate ttees on the department mate fiscal agencies, the y offices, and the state amount of severance pay lent employees during the ber 30, 2021 and the total tent employees that were during the fiscal year						

COVID-19 Vaccine Disclosure	Deleted	No change	Deleted	
Sec. 222. (1) Any department, agency, board,				
commission, or public officer that receives funding				
under part 1 shall not:				
(a) Require as a condition of accessing any facility or				
receiving services that an individual provide proof that				
he or she has received a COVID-19 vaccine except				
as provided by federal law or as a condition of				
receiving federal Medicare or Medicaid funding.				
(b) Produce, develop, issue, or require a COVID-19				
vaccine passport.				
(c) Develop a database or make any existing				
database publicly available to access an individual's				
COVID-19 vaccine status by any person, company, or				
governmental entity.				
(d) Require as a condition of employment that an				
employee or official provide proof that he or she has				
received a COVID-19 vaccine. This subdivision does				
not apply to any hospital, congregate care facility, or				
other medical facility or any hospital, congregate care				
facility, or other medical facility operated by a local				
subdivision that receives federal Medicare or				
Medicaid funding.				
(2) A department, agency, board, commission, or				
public officer may not subject any individual to any				
negative employment consequence, retaliation, or				
retribution because of that individual's COVID-19				
vaccine status.				
(3) Subsection (1) does not prohibit any person,				
department, agency, board, commission, or public				
officer from transmitting proof of an individual's				
COVID-19 vaccine status to any person, company, or				
governmental entity, so long as the individual provides				
affirmative consent.				
(4) If a department, agency, board, commission,				
subdivision, or official or public officer is required to				
establish a vaccine policy due to a federal mandate, it				
must provide exemptions to any COVID-19 vaccine				
policy to the following individuals:				
(a) An individual for whom a physician certifies that a				
COVID-19 vaccine is or may be detrimental to the individual's health or is not appropriate.				
(b) An individual who provides a written statement to				
the effect that the requirements of the COVID-19				
vaccine policy cannot be met because of religious				
convictions or other consistently held objection to				
immunization.				

	DEPARTMENT OF NATURAL RESOURCES – Boilerplate					
		Next fiscal year				
	Current fiscal year	EXECUTIVE	HOUSE	SENATE	ENACTED	
(5) As used in this section person appointed by th executive department of appointed official of this stat of this state.	e governor or another ficial or an elected or					
Game and Fish Protection	n Fund Appropriations	Updates totals	Updates totals	Updates totals		
<b>Sec. 223.</b> (1) In addition to the money appropriated in part 1, there is appropriated from the following state restricted funds up to the following amounts to the department of technology, management, and budget:						
Game and fish protection fu Michigan state waterways f Park improvement fund Forest development fund	und130,700 					
(2) In addition to the mon there is appropriated fr restricted funds up to the attorney general: Game and fish protection fu Michigan state waterways f	om the following state following amounts to the und\$654,900	Updates totals	Updates totals	Updates totals		
(3) In addition to the mon- there is appropriated fr restricted funds up to the legislative auditor general: Game and fish protection fu Michigan state waterways f	om the following state following amounts to the und\$34,800	Updates totals	Updates totals	Updates totals		
(4) In addition to the mon- there is appropriated fr restricted funds up to the department of treasury: Game and fish protection fu Michigan state waterways f Michigan natural resources	om the following state following amounts to the und\$3,378,900 und	Updates totals	Updates totals	Updates totals		

	DEPARTMENT OF NATURAL RESOURCES – Boilerplate					
		Next fiscal year				
	Current fiscal year	EXECUTIVE	HOUSE	SENATE	ENACTED	
<ul> <li>(5) In addition to the monethere is appropriated for restricted funds to the civil amount calculated for each of article XI of the state com (a) Game and fish protection (b) Michigan state waterwa (c) Park improvement fund.</li> <li>(d) Forest development fund.</li> <li>(e) Michigan natural resour (f) Michigan state parks end (g) Nongame wildlife fund.</li> </ul>	om the following state I service commission the fund pursuant to section 5 istitution of 1963: in fund. ys fund. d. ces trust fund.	<ul> <li>(5) In addition to the amounts appropriated in part 1, available resources from the from the following state restricted funds are appropriated to the civil service commission at the amount calculated for each fund pursuant to section 5 of article XI of the state constitution of 1963:</li> <li>(a) Michigan conservation and recreation legacy fund.</li> <li>(b) Forest development fund.</li> <li>(c) Michigan state parks endowment fund.</li> <li>(e) Nongame wildlife fund.</li> </ul>	Concur with Executive	<ul> <li>(5) In addition to the money appropriated in part 1, there is appropriated from the following state restricted funds to the civil service commission the amount calculated for each fund pursuant to section 5 of article XI of the state constitution of 1963:</li> <li>(a) Michigan conservation and recreation legacy fund.</li> <li>(b) Forest development fund.</li> <li>(c) Michigan natural resources trust fund.</li> <li>(d) Michigan state parks endowment fund.</li> <li>(e) Nongame wildlife fund.</li> </ul>		
Game and Fish Protection Sec. 224. Pursuant to secti resources and environment 451, MCL 324.43703, there game and fish protection to fish protection account of t and recreation legacy fun fiscal year ending Septemb	on 43703(3) of the natural cal protection act, 1994 PA e is appropriated from the rust fund to the game and he Michigan conservation d, \$6,000,000.00 for the	Updates year	Updates year	Updates year		

	DEPARTMENT OF NATU	EPARTMENT OF NATURAL RESOURCES – Boilerplate				
		Next fiscal year				
	Current fiscal year	EXECUTIVE	HOUSE	SENATE	ENACTED	
Contracts and Grants f Colleges and Universities		Deleted	No change			
Sec. 225. The departme provide grants to local institutions of higher e organizations to support appropriations in part 1. contracts and grants include contracts and grants for fisheries management, for species monitoring and con- related programs.	units of government, education, or nonprofit activities authorized by As used in this section, de, but are not limited to, r research, wildlife and est management, invasive					
			Remote Working Prohibition Sec. 240. An executive branch department, agency, board, or commission that receives funding under part 1 shall not permit a state employee who was not working remotely, either full-time or part- time, before February 28, 2020 to work remotely, either full-time or part-time, during the current fiscal year.			
DEPARTMENT INITIATIVE	ES	No change	No change	No change		
Invasive Species Initiative	e					
<b>Sec. 251.</b> From the amoun for invasive species preve department shall alloc \$3,600,000.00 for grants detection, eradication, ar species.	ention and control, the ate not less than s for the prevention,					

	DEPARTMENT OF NATU	JRAL RESOURCES – Boilerplat	e		
		Next fiscal year			
	Current fiscal year	EXECUTIVE	HOUSE	SENATE	ENACTED
DEPARTMENT SUPPORT	SERVICES	Updates year	Updates year	Updates year	
Land Acquisition Fee Ch	arges				
<b>Sec. 302</b> . The departm acquisition projects appropending September 30, 20 years, a standard percenta costs, and may use the rew the land acquisition service part 1.	riated for the fiscal year 22, and for prior fiscal ge fee to recover actual renue derived to support				
Land Sale Revenue		No change	No change	No change	
Sec. 303. As appropriated i may charge both application fees related to the exchange land or rights in land author natural resources and environatural resources and environated partment to recover its conservices.	on fees and transaction le or sale of state-owned orized by part 21 of the conmental protection act, 01 to 324.2165. The fees at a rate that allows the				
COMMUNICATION AND C	CUSTOMER SERVICES	Deleted	No change	No change	
Land Transactions					
<b>Sec. 408.</b> By October 21 submit to the senate and subcommittees on natural land transactions approved commission in the fiscal yea 2021. For each land transiculate the size of the participality in which the paramount of the transaction, and whe purchase, public auction, conveyance.	d house appropriations resources a report on all by the natural resources ar ending September 30, saction, the report shall barcel, the county and ircel is located, the dollar the fund source affected ther the transaction is by				

FISCAL	DEPARTMENT OF NAT	URAL RESOURCES – Boil	lerplate		
		Next fiscal year			
	Current fiscal year	EXECUTIVE	HOUSE	SENATE	ENACTED
WILDLIFE DIVISION		Deleted	No change	No change	
USDA Wildlife Services D	eer Harvesting				
Sec. 506. The United Agriculture, Wildlife Serv harvest all deer during ta under the enhanced wildlife	ices, is encouraged to argeted removal required				

Antlerless Deer License DiscountsSec. 507. (1) With the authority vested in section 43521 of the natural protection act, 1994 PA 451, MCL 324.43521, the department may discount the price of antierless deer licenses to \$5.00 for deer management objective for that species.Sec. 507. (1) With the authority vested in section 43521 of the natural protection act, 1994 PA 451, MCL 324.43521, the department may discount the price of antierless deer licenses to \$5.00 for deer management objective for that species.Concur with Executive but retain authority vested in section 43521 of the natural protection act, 1994 PA 451, MCL 324.43521, the department may discount the price of antierless deer licenses to \$5.00 for deer management objective for that species.Concur with Executive but retain authority vested in section 487 to achieve a harvest or management objective for that species.No change(2) From the funds appropriated in part 1 for wildife management units 452 and 487 pursuant to the fees set in section 43527a of the natural resources and environmental protection act, 1994 PA 451, MCL 324.43527a, if not for the discount in(2) From the funds appropriated in part 1 for wildife management, up to \$505,000.00 from the general fund shall be credited to the game and fish protection account to supplant lost revenue that would otherwise be collected from full-price antierless deer insection at 1994 PA 451, MCL 324.43527a, if not for the discount inSec. 507. (1) With the authority vested in section 487 to achieve a harvest or management, up to \$505,000.00 from the general fund shall be credited to theConcur with Executive but retain for the funds appropriated in part 1 for wildife management, up to \$505,000.00 from the general fund shall be credit	
Sec. 507. (1) With the authority vested in section 43521 of the natural resources and environmental protection act, 1994 PA 451, MCL 324.43521, the department may discount the price of antlerless deer licenses to \$5.00 for deer management units 452 and 487 to achieve a harvest or management objective for that species. (2) From the funds appropriated in part 1 for wildlife management, up to \$505,000.00 from the general fund shall be credited to the game and fish protection account to supplant lost revenue that would otherwise be collected from full-price antlerless deer licenses sold for deer management units 452 and 487 pursuant to the fees set in section 43527a of the natural resources and environmental protection act, 1994 PA 451, MCL 324.43527a, if not for the discount in	
Sec. 507. (1) With the authority vested in section 43521 of the natural resources and environmental protection act, 1994 PA 451, MCL 324.43521, the department may discount the price of antlerless deer licenses to \$5.00 for deer management units 452 and 487 to achieve a harvest or management objective for that species.43521 of the natural resources and environmental protection act, 1994 PA 451, MCL 324.43521, the department may discount the price of antlerless deer licenses to \$5.00 for deer management, up to \$505,000.00 from the general fund shall be credited to the game and fish protection account to supplant lost revenue that would otherwise be collected from full-price antlerless deer licenses sold for deer management units 452 and 487 pursuant to the fees set in section 43527a of the natural resources and environmental protection act, 1994 PA 451, MCL 324.43527a, if not for the discount in43521 of the natural resources and environmental protection act, 1994 PA 451, MCL 324.43527a, if not for the discount in	
43521 of the natural resources and environmental protection act, 1994 PA 451, MCL 324.43521, the department may discount the price of antierless deer licenses to \$5.00 for deer management units 452 and 487 to achieve a harvest or management objective for that species.resources and environmental protection act, 1994 PA 451, MCL 324.43521, the department may discount the price of antierless deer licenses to \$5.00 for deer management objective for that species.(2) From the funds appropriated in part 1 for wildlife management, up to \$505,000.00 from the general fund shall be credited to the game and fish protection account to supplant lost revenue that would otherwise be collected from full-price antilerless deer licenses sold for deer management units 452 and 487 pursuant to the fees set in section 43527a of the natural to the fees set in section 43527a, if not for the discount inresources and environmental protection act, 1994 PA 451, MCL 324.43521, the department may discount the price of antilerless deer licenses to \$5.00 for deer management units 452 and 487 to achieve a harvest or management objective for that species.(2) From the funds appropriated in part 1 for wildlife management, up to \$505,000.00 from the general fund shall be credited to the giscount in(2) From the funds appropriated in part 1 for wildlife management, up to \$505,000.00 from the general fund shall be credited to the general fund shall be credited to the different management, up to \$505,000.00 from the general fund shall be credited to the	
protection act, 1994 PA 451, MCL 324.43521, the department may discount the price of antilerless deer licenses to \$5.00 for deer management units 452 and 487 to achieve a harvest or management objective for that species. (2) From the funds appropriated in part 1 for wildlife management, up to \$505,000.00 from the general fund shall be credited to the game and fish protection account to supplant lost revenue that would otherwise be collected from full-price antierless deer licenses sold for deer management units 452 and 487 pursuant to the fees set in section 43527a of the natural resources and environmental protection act, 1994 PA 451, MCL 324.43521, the department may discount the price of antierless deer licenses to \$5.00 for deer management units 452 and 487 to achieve a harvest or management objective for that species. (2) From the funds appropriated in part 1 for wildlife management, up to \$505,000.00 from the general fund shall be credited to the discount in	
department may discount the price of antlerless deer licenses to \$5.00 for deer management units 452 and 487 to achieve a harvest or management objective for that species.MCL 324.43521, the department may discount the price of antlerless deer licenses to \$5.00 for deer management, up to \$505,000.00 from the general fund shall be credited to the game and fish protection account to supplant lost revenue that would otherwise be collected from full-price antlerless deer licenses sold for deer management units 452 and 487 pursuant to the fees set in section 43527a of the natural resources and environmental protection act, 1994 PA 451, MCL 324.43527a, if not for the discount inMCL 324.43527, if not for the discount in to the fees set in section 43527a of the natural fund shall be credited to the general destrict in a species.MCL 324.43527a, if not for the discount in fund shall be credited to the	
licenses to \$5.00 for deer management units 452 and 487 to achieve a harvest or management objective for that species. (2) From the funds appropriated in part 1 for wildlife management, up to \$505,000.00 from the general fund shall be credited to the game and fish protection account to supplant lost revenue that would otherwise be collected from full-price antlerless deer licenses sold for deer management units 452 and 487 pursuant to the fees set in section 43527a of the natural resources and environmental protection act, 1994 PA 451, MCL 324.43527a, if not for the discount in	
487 to achieve a harvest or management objective for that species.price of antlerless deer licenses to \$5.00 for deer management, up to \$505,000.00 from the general fund shall be credited to the game and fish protection account to supplant lost revenue that would otherwise be collected from full-price antlerless deer licenses sold for deer management units 452 and 487 pursuant to the fees set in section 43527a of the natural resources and environmental protection act, 1994 PA 451, MCL 324.43527a, if not for the discount inprice of antlerless deer licenses to \$5.00 for deer management units 452 and 487 to achieve a harvest or management objective for that species.	
that species.licenses to \$5.00 for deer(2) From the funds appropriated in part 1 for wildlife management, up to \$505,000.00 from the general fund shall be credited to the game and fish protection account to supplant lost revenue that would otherwise be collected from full-price antlerless deer licenses sold for deer management units 452 and 487 pursuant to the fees set in section 43527a of the natural resources and environmental protection act, 1994 PA 451, MCL 324.43527a, if not for the discount inlicenses to \$5.00 for deer management units 452 and 	
<ul> <li>(2) From the funds appropriated in part 1 for wildlife management, up to \$505,000.00 from the general fund shall be credited to the game and fish protection account to supplant lost revenue that would otherwise be collected from full-price antlerless deer licenses sold for deer management units 452 and 487 pursuant to the fees set in section 43527a of the natural resources and environmental protection act, 1994 PA 451, MCL 324.43527a, if not for the discount in</li> <li>(2) From the funds appropriated in part 1 for wildlife management, up to \$505,000.00 from the general funds appropriated to the general funds approprised to the general</li></ul>	
management, up to\$505,000.00 from the general fund shall be credited to the game and fish protection account to supplant lost revenue that would otherwise be collected from full-price antlerless deer licenses sold for deer management units 452 and 487 pursuant to the fees set in section 43527a of the natural resources and environmental protection act, 1994 PA 451, MCL 324.43527a, if not for the discount in487 to achieve a harvest or management objective for that species. (2) From the funds appropriated in part 1 for wildlife management, up to \$505,000.00 from the general fund shall be credited to the	
fund shall be credited to the game and fish protection account to supplant lost revenue that would otherwise be collected from full-price antlerless deer licenses sold for deer management units 452 and 487 pursuant to the fees set in section 43527a of the natural resources and environmental protection act, 1994 PA 451, MCL 324.43527a, if not for the discount inmanagement objective for that species. (2) From the funds appropriated in part 1 for wildlife management, up to \$505,000.00 from the general fund shall be credited to the	
account to supplant lost revenue that would otherwise be collected from full-price antlerless deer licenses sold for deer management units 452 and 487 pursuant to the fees set in section 43527a of the natural resources and environmental protection act, 1994 PA 451, MCL 324.43527a, if not for the discount inspecies.(2)From the funds appropriated in part 1 for wildlife management, up to \$505,000.00 from the general fund shall be credited to the	
account to supplant lost revenue that would otherwise be collected from full-price antlerless deer licenses sold for deer management units 452 and 487 pursuant to the fees set in section 43527a of the natural resources and environmental protection act, 1994 PA 451, MCL 324.43527a, if not for the discount inspecies.(2)From the funds appropriated in part 1 for wildlife management, up to \$505,000.00 from the general fund shall be credited to the	
be collected from full-price antierless deer licenses sold for deer management units 452 and 487 pursuant to the fees set in section 43527a of the natural resources and environmental protection act, 1994 PA 451, MCL 324.43527a, if not for the discount in	
sold for deer management units 452 and 487 pursuantappropriated in part 1 forto the fees set in section 43527a of the natural resources and environmental protection act, 1994 PAwildlife management, up to451, MCL 324.43527a, if not for the discount infund shall be credited to the	
to the fees set in section 43527a of the natural wildlife management, up to resources and environmental protection act, 1994 PA \$505,000.00 from the general 451, MCL 324.43527a, if not for the discount in fund shall be credited to the	
resources and environmental protection act, 1994 PA \$505,000.00 from the general 451, MCL 324.43527a, if not for the discount in fund shall be credited to the	
451, MCL 324.43527a, if not for the discount in fund shall be credited to the	
Laubaration (4) The state budget director shall be a shall be united in the	
subsection (1). The state budget director shall game and fish protection	
authorize the expenditure of these funds only upon account to supplant lost	
confirmation of the license discount under subsection revenue that would otherwise	
(1). be collected from full-price	
(3) The department may terminate the discount in antlerless deer licenses sold	
subsection (1) once the lost revenue from that for deer management units	
discount reaches \$505,000.00. 452 and 487 pursuant to the	
(4) If lost revenue from the discount in subsection (1) fees set in section 43527a of	
does not exceed \$505,000.00 by February 1, the the natural resources and	
department shall then terminate the discount in environmental protection act,	
subsection (1) and allocate the remaining funds to the 1994 PA 451, MCL	
deer habitat improvement partnership initiative. 324.43527a, if not for the	
discount in subsection (1).	
The state budget director shall	
authorize the expenditure of	
these funds only upon	
confirmation of the license	
discount under subsection (1).	
(3) The department may	
terminate the discount in	
subsection (1) once the lost	
revenue from that discount	
reaches \$505,000.00.	
(4) Should lost revenue from	
the discount in subsection (1)	
not exceed \$505,000.00 by a	
date to be specified by the	
department but not before	
November 15, the department	
shall then terminate the	

	DEPARTMENT OF NATU	JRAL RESOURCES – Boilerplat	e		
		Next fiscal year			
	Current fiscal year	EXECUTIVE	HOUSE	SENATE	ENACTED
		discount in subsection (1) and allocate the remaining funds to costs associated with testing deer for chronic wasting disease that were harvested outside the areas designated by the department as chronic wasting disease surveillance areas where sample collection sites are available. (5) The department shall implement subsection (4) in a form and manner prescribed by the department.			
FISHERIES DIVISION		Deleted	No change	Deleted	
Stream Habitat Improven Sec. 601. (1) From the a aquatic resource mitiga \$758,000.00 shall be a watershed councils, r councils, soil conserv governmental units, a organizations for stream soil erosion control. (2) The fisheries division develop priority and cost of recommended for grants u	ppropriation in part 1 for ition, not more than illocated for grants to resource development ation districts, local and other nonprofit habitat stabilization and in the department shall estimates for all projects				

FISCAL AGENCY
------------------

		Next fiscal year			
	Current fiscal year	EXECUTIVE	HOUSE	SENATE	ENACTED
Water Control Structure of Sec. 602. As a condition of management appropriatio department shall not im process for water control waterways. The department appropriated in part 1 all m or requirements that the either of the following:	f expenditure of fisheries ns under part 1, the npede the certification structures on Michigan nt shall fund from funds ion-water-quality studies	Deleted – unenforceable	Deleted	Deleted	
<ul> <li>(a) The department of envaluence of and energy as a condition certification under section application control act, 33 US</li> <li>(b) The Federal Energy Rea condition of licensing und 16 USC 791a to 825r.</li> </ul>	ion for issuance of a 401 of the federal water C 1341. gulatory Commission as				
FOREST RESOURCES DI Timber Marking Sec. 802. (1) From the func- the department shall prov- the number of acres of sta- treated for timber harvestin (2) The department shall co- reports, within 45 days after quarter, to the senate an subcommittees on natur- standing committees of the primary responsibility fo- resources. The report mu- information: (a) The number of acres pre- and the year to date total. (b) The number of acres so the year to date total. (c) The amount of revenue and harvesting of state land the year to date total.	ds appropriated in part 1, ide quarterly reports on ite forestland marked or g. mplete and deliver these er the end of each fiscal d house appropriations al resources and the e senate and house with r issues with natural st contain the following epared in the last quarter and in the last quarter and e generated by the sale	Sec. 802. From the funds appropriated in part 1, the department shall provide quarterly reports on the number of acres of state forestland prepared for timber harvest to the senate and house appropriations subcommittees on natural resources and the standing committees of the senate and house of representatives with primary responsibility for natural resources issues. The department shall complete and deliver these reports by 45 days after the end of the fiscal quarter.	No change	No change	

FISCAL	DEPARTMENT OF NATU	JRAL RESOURCES – Boilerplat	e				
		Next fiscal year					
	Current fiscal year	EXECUTIVE	HOUSE	SENATE	ENACTED		
Federal Forest Fire Authorization Sec. 803. In addition to the part 1, the department m money from federal source wildfires as required by a d government. If additional e is required, the departme budget office that expendit required. The department s senate appropriations sub resources and the house ar by November 1 of the e section during the fiscal yea 2021.	ay receive and expend is to provide response to compact with the federal expenditure authorization in shall notify the state ture under this section is shall notify the house and boommittees on natural ind senate fiscal agencies expenditures under this	Sec. 803. In addition to the money appropriated in part 1, the department may receive and expend money from federal sources to provide response to wildfires and hazard incidents as required by a compact with the federal government. If additional expenditure authorization is required, the department shall notify the state budget office that expenditure under this section is required. The department shall notify the house and senate appropriations subcommittees on natural resources and the house and senate fiscal agencies by November 1 of the expenditures under this section during the fiscal year ending September 30, 2022.	Concur with Executive	Concur with Executive			

	DEPARTMENT OF NAT	URAL RESOURCES – Bo	pilerplate		
		Next fiscal year			
	Current fiscal year	EXECUTIVE	HOUSE	SENATE	ENACTED
Disaster and Emergency	Disaster and Emergency Contingency Fund		No change	No change	
Sec. 807. (1) In addition to in part 1, there is appropriat emergency contingency fur cover department costs re defined in section 2 of the e act, 1976 PA 390, MCL 30. (2) Funds appropriated un not be expended unless th recommends the expendit notifies the house and appropriations. By Decen department shall provide a house fiscal agencies and t the use of the disaster and fund during the prior fiscal 3 (3) If Federal Emergency (FEMA) reimbursement is from the disaster and emer the federal revenue shall disaster and emergency co (4) Unexpended and remaining in the disa contingency fund at the close not lapse to the general fu forward and be availabl subsequent fiscal years.	ted from the disaster and nd up to \$800,000.00 to lated to any disaster as emergency management .402. der subsection (1) shall he state budget director ure and the department senate committees on nber 1 each year, the report to the senate and he state budget office on emergency contingency year. y Management Agency approved for costs paid gency contingency fund, be deposited into the ontingency fund. unencumbered funds ister and emergency se of the fiscal year shall und and shall be carried				

AGENCY		Next fiscal year					
	Current fiscal year	EXECUTIVE	HOUSE	SENATE	ENACTED		
LAW ENFORCEMENT		Deleted	No change	No change			
Snowmobile Law Enforce	ement Grants						
Sec. 901. The approp snowmobile law enforcem- by the department to prov enforcement agencies to natural resources and envi 1994 PA 451, MCL 32 including rules promulgat ordinances enacted purs department shall consi enforcement hours and t snowmobile trails in each of grants. Any funds not distr back to the snowmobile reg created under section resources and environment PA 451, MCL 324.82111, semiannual reports to the of grant money received under	ent grants shall be used ide grants to county law enforce part 821 of the ronmental protection act, 4.82101 to 324.82161, ed under that part and uant to that part. The ider the number of he number of miles of county in allocating these ibuted to counties revert gistration fee subaccount 82111 of the natural ntal protection act, 1994 Counties shall provide department on the use of						
Marine Safety Grants		Deleted	No change	No change			
Sec. 902. The department the marine safety grant pro- house appropriations sub resources and the senate a by December 1. The re- following information for a total amount of revenue registrations, the amount of safety fund, and the expe- marine safety fund, in expended for department a agencies, the law enforcer to counties. The report distribute the marine safet grants and the amounts aw	bogram to the senate and bogram to the senate and bogommittees on natural ind house fiscal agencies eport shall include the the preceding year: the received for watercraft leposited into the marine inditures made from the including the amounts dministration, other state ment division, and grants shall also include the sed by the department to y grants and a list of the						

		Next fiscal year			
	Current fiscal year	EXECUTIVE	HOUSE	SENATE	ENACTED
<u>GRANTS</u>		Updates year	Updates year	Updates year	
Federal Mineral Royalt Governmental Units	y Payments to Local				
Sec. 1001. Federal pass- institutions and government amounts in addition to those grants to communities - feo payments and that do not matching funds are approprintended. By November 3 report to the senate and subcommittees on natural and house fiscal agencies director on all amounts a section during the fiscal year 2021.	nts that are received in se included in part 1 for deral oil, gas, and timber require additional state oriated for the purposes 0, the department shall d house appropriations resources, the senate s, and the state budget appropriated under this				
CAPITAL OUTLAY		No change	No change	No change	
Capital Outlay Appropria	tions Carryforward				
Sec. 1103. The appropriat outlay shall be carried for fiscal year consistent wir management and budget a 18.1248.	ward at the end of the th section 248 of the				
ONE-TIME APPROPRIATI	IONS	Deleted	Updates year	Updates year	
Chronic Wasting Disease	Testing				
Sec. 1201. From the funds chronic wasting disease ( 2022 deer hunting season, at least 1 CWD check static during any deer season in a in a core CWD area, a CW core CWD surveillance are	CWD) testing, before the the department shall make on or drop station available any county that is included D management zone, or a				

		Next fiscal year			
	Current fiscal year	EXECUTIVE	HOUSE	SENATE	ENACTED
Kalamazoo River Water Capital Outlay	shed Improvements –	Deleted	Deleted	Deleted	
Sec. 1202. From the funds a department may provide pro- River watershed improveme prescribed by the department the Kalamazoo River Supple In addition to the funds ap interest or earnings from to from NCR Corporation un entered on December 2, 202 Corporation, Case No. 1: deposited into the environme appropriated and may be environme River watershed improvement	ject funds for Kalamazoo nts in a form and manner and in accordance with mental Restoration Plan. propriated in part 1, any he settlement payments der the consent decree 0, in United States v NCR 19-CV-1041 (WD Mich) ental protection fund are expended for Kalamazoo				

FISCAL
--------

	Current fiscal year	Next fiscal year					
		EXECUTIVE	HOUSE	SENATE	ENACTED		
				Great Lakes Research Vessel			
				Great Lakes Research Vessel Sec. 1202. Sec. 1202. (1) From the appropriation in part 1 for Great Lakes vessel modernization, the department shall provide a replacement of the Lake Michigan survey vessel at the end of its expected lifecycle with a modern vessel of a similar size. The replacement should modernize the vessel, increasing efficiency and safety, and reduce the emissions and overall maintenance costs of the vessel. It is the intent of the legislature that the vessel be completed by a Michigan-based vessel manufacturer. (2) The unexpended funds appropriated in part 1 for Great Lakes vessel modernization are designated as a work project appropriation, and any unencumbered or unallotted funds shall not lapse at the end of the fiscal year and shall be available for expenditure for the project under this section until the project has been completed. The following			
				is in compliance with section 451a of the management and budget act, 1984 PA 431, MCL 18.1451a: (a) The purpose of the project is to			
				replace and upgrade the Lake Michigan survey vessel. (b) The project will be accomplished primarily by utilizing			
				<ul> <li>contracts with service providers.</li> <li>(c) The total estimated cost of the project is \$4,000,000.00.</li> <li>(d) The tentative completion date is</li> </ul>			

FISCAL
--------

	Next fiscal year					
Current fiscal year	EXECUTIVE	HOUSE	SENATE	ENACTED		
			Mackinac Island State Park Infrastructure and Maintenance			
			<ul> <li>Sec. 1203. (1) From the appropriation in part 1 for Mackinace Island State Park infrastructure and maintenance, the department shall allocate \$30,000,000.00 to the Mackinac Island State Park to reduce the park's maintenance and repair backlog and allocate \$5,000,000.00 for the renovation of a scout barracks within the park.</li> <li>(2) The unexpended funds appropriated in part 1 for Mackinace Island State Park infrastructure and maintenance are designated as a work project appropriation, and any unencumbered or unallotted funds shall not lapse at the end of the fiscal year and shall be available for expenditure for projects under this section until the projects have been completed. The following is in compliance with section 451a of the management and budget act, 1984 PA 431, MCL 18.1451a:</li> <li>(a) The purpose of the projects is to reduce the park's maintenance and repair backlog and renovate facilities.</li> <li>(b) The projects will be accomplished primarily by utilizing contracts with service providers.</li> <li>(c) The total estimated cost of all projects is \$35,000,000.00.</li> </ul>			